Semiannual Balance Sheet to June 30, 2014



Significant Data Million Colombian Pesos

	June 10	June 11	June 12	June 13	June 14
Total Deposits 1/	10.690.130	11.978.790	12.851.360	15.912.379	19.645.831
Total Placement 2/	10.951.222	13.254.150	15.491.010	18.022.291	20.430.322
Investment 3/	4.157.904	3.986.276	3.543.878	4.606.653	5.836.617
Capital and Legal Reserve	1.148.577	1.355.179	1.812.150	2.095.850	2.329.875
Total Asset	17.118.440	19.815.136	22.267.996	26.121.850	29.702.222
Half Year Profits	187.451	214.342	223.616	214.714	260.217
Monthly stock dividend	98,50	105,00	111,00	127,00	137,00

Note

- Include Current Account deposits, Time Deposit, Saving Deposits, 1/ Trust Funds, Bank Collection Services.
- 2/ Include Credit Portfolio, Provisions, Credit to Employees, Accounts Receivable, Credencial Clients L/T, Account Receivable F/C, excepting sundry Accounts Receivable F/C
- Includes Interbank Ordinary Funds Sold, Sale back and investment 3/ commitments
- Value of dividend at the closing operation period 4/

Board of Directors 2013 - 2014

Principals

Hector Vesga Perdomo Ricardo Villaveces Pardo Iván Felipe Mejía Cabal Felipe Ayerbe Muñoz Liliana Bonilla Otoya

Substitutes

Mauricio Gutiérrez Vergara Adolfo Varela Gonzalez César Caicedo Jaramillo Gilberto Saa Navia Alfonso Osorno Cújar

Luis Carlos Sarmiento Angulo Consultant

> Efraín Otero Alvarez President

Douglas Berrío Zapata Legal Vice President Bernardo Escobar Montoya Financial Vice President

Gerardo Silva Castro Corporate Bank Vice President

Mario Ernesto Calero Buendía Vehicle Bank Vice President

Daniel Roberto Gómez Vanegas Operations and Systems Vice President

Julio Cesar Guzman Victoria Credit Vice President

Eduardo Correa Corrales Human Resources Vice President

Constanza Sánchez Salamanca Southwest Region Vice President

Carmén Alicia Salcedo Arrázola North Region Vice President Efraín Velásquez Vela Personal Bank Vice President

Agustín Esguerra Restrepo Leasing Bank Vice President

Mauricio Celin Gallo Customer Service Vice-president

Johnny Leyton Fernández Risk and Collection Vice President

Ignacio Zuloaga Sevilla Bogotá Region Vice President

Jaime Giraldo García Northwest Region Vice President

Wilson Romero Montañez Statutory Audit – KPMG Ltda.

Report by the President

In compliance with statutory obligations, we are pleased to submit to Stockholders the Results of Bank Operations during first half-year 2014 operational period.

Legal Standards

Among the measures and regulations issued during the half-year period, directly influencing financial sector, the following modifications are emphasized:

• Income Tax for Equity (CREE)

Decree N°14 of January 9 / 2014 by Colombia Ministry of Finance and Public Credit: Whereby the self-withholding rates prevailing of the income tax for equity (CREE) are amended taking into account that, as from January 1, 2014, the Act 1607 / 2012 exempted from the payment of contributions to Health Social Security General System the societies and legal persons and assimilated thereof, tax payers declaring income and complementary tax and passive subject of the CREE tax, and the natural persons employers for its workers earning, individually considered, less than ten (10) minimum monthly legal salaries prevailing. This Decree derogates the Decree No. 3029 / 2013.

Registry of Securities

Decree N°400 of February 04 /2014 and Resolution N°864 of March 5/2014 from Colombia Ministry of Commerce, Industry and Tourism.: Whereby regulates the Act 1676 / 2013 related to the Registration of Securities, in connection with the record of operations, functions, administration, procedures and supply of services of Securities Registration to receive, store, and allow for the consultation of the information thereon filed. In the same way, the conditions and procedures of communication and consultations between the of Securities and the registry of industrial property, motor vehicles, and the other registrations applied, are established

Deposit Insurance

Resolution N°1 of February 20/2014 by Fondo de Garantías de Instituciones Financieras de Colombia: Whereby the provisions related to deposit insurance are updated, amended and unified, in order to modify the dates of payment premiums to be paid by the registered entities, to be made, from now on, during June, September, January and March.

• Withholding at source for the sale of securities in Colombian Electronic Market (CEM)

Regulatory Bulletin MEC N°7 of February 27 / 2014 from Colombia Stock Exchange. Whereby the Unique Circular Letter from MEC, related to withholding at source in operations about interest-bearing securities matured, made in stock Exchange. In the same way, the formula to calculate the withholding at source over financial returns matured coming from securities in foreign currency and UVR is introduced, and the formula to calculate the transfer of withholding at source in the operations over principal and coupons of a security is given

Housing Leasing

Decree N°1058: Whereby to Title 1 of Book 28, Part 2 of Decree 2555 / 2010 is added, a chapter related to housing leasing operation destined to the acquisition of family housing with the component of capital administered as long-term savings. Among other things, the rental fee is regulated, the component of capital administered as long-term saving, the redemption system, the approval of product and the compensation for the capital administered as long-term saving, the duty of information and the termination of contract.

Decree N°1102 of June 17/2014 from the Ministry of Finance and Public Credit: whereby the Decree 2555 / 2010 is amended for the purposes to provide the housing leasing with the legal mechanisms allowing for its development in such a way that the affiliates by CVS (Contractual Voluntary Saving) they may enter into housing leasing agreements. This way, provisions are issued about the withdrawal of CVS, the relation of contractual voluntary savings to the mortgage credit program, housing leasing and educational credit administered by Fondo Nacional del Ahorro, the agreements, issuances, and tax benefits of the tax savings.

• International Standards (IFRS or NIIF)

Circular Letter N°57 of June 12 / 2014 from Colombia Finance Superintendence. Whereby information about convergence plans to financial information international standards is requested, and the formats and other conditions are established to submit the information relative to the implementation plan of the new normative technical framework by those preparing the information to be applied by the public accounting regime and are subject to supervision by this Superintendence.

Above for the purposes to ensure the convergence to be made in an organized and planned manner according to the date of transition established, January 1, 2015. Among other things, provisions are given about the preparers of the information to be reported, the term to submit the forms to be completed, the means to send the information, the approval and following up by supervisor.

Bank's Results

For so far this year 2014, there are stability indexes and in some instances enhancement of European situation leading to maintain expansive monetary policies for more time, considering the positive indexes of confidence in the consumers, as a result of the measures taken related to stabilization

At the same time, USA economy continues to show slow recovery rates related to economic growth and unemployment reduction, and therefore, its economic policy will be less slowly.

On the other hand, China economy shows recovery of production maintaining positive rates in the worldwide demand of raw materials thereby driving the commodities price and specially petroleum showing recovery of price, such situation transmitted for the promotion of Colombian exports.

Additionally, in the United States the change of expectations about less expansion monetary measures assumed by the FED have resulted in the increased level of the rates, recovering the value of dollar at international level and leading to the impairment of currency in Latin America which readdress the flow of investment capital that was promoting the emergent economies, once again towards the developed economies markets and maintains volatility of financial markets by the fall of prices of stocks and the country debt certificates.

In this environment, Colombian Economy maintains positive indicators with decelerating tendency before the uncertainty of foreign markets. Our economy reached 6.4% annual growth in the first quarter 2014 in the GDP, where outstands, from the demand standpoint, the annual growth of the capital gross formation 16.9% and the exports 6,9%, supported on the growth of credit. At the level of the different economic sectors, those showing higher dynamism are construction, 17.2.%, social, community and persona service activities, 6.3%, agribusiness, 6.1%, forestry, hunting and fishing 6,1% and financial establishments, insurance, real property activities, reaching 6.0 growth. This behavior has allowed maintaining the positive tendency of employment conditions, and therefore, unemployment rate as of June 2014 reached 9.2%, maintaining the results reached on June 2013.

The accumulated inflation recorded at the closing period June 2014 was 2.57%, showing a positive tendency compared to that in the precedent year, reaching a higher level of 0,84 percent points compared to that recorded in the first half-year 2013.

On the other hand, the market representative rate went from Col\$1.926,83 on December 31, 2013 up to Col\$1.881.19 on June 30, 2014, reaching during this period 2.37% revaluation

In the first half-year 2014 the availability of net resources was maintained with financial system transactions, mainly addressed to the placements of portfolio, given by a volatility of portfolio valuation and the significant dynamics showed by gross capital formation, with the stimuli of low rates and government subsidies in such sectors as construction. On May 2014, total portfolio showed 11.43% annual real increase with a sustained dynamics since 3 years ago, where the modality of the higher growth was housing credit with 23.45%, while the lower dynamics was that of consumption with 8.71%.

Concerning interest rates, between April and June 2014 the Board of Banco de la República made the decision to increase by 75 basic points the intervention rate on June 2014 up to 4,0%, Inter-banking Rate also raised going from 3,26% EA on December 2013 up to 4,02%EA recorded at the closing June 2014. DTF reference rate has not reacted as yet, and has been constant going from 4,07%EA on December 2013 down to 4.01%EA recorded on June 2014, and Legal Limit Usury Rate showed a downward trend on October-December 2013 reaching 29,78%EA, for the period April-June 2014 up to 29,45%EA.

.The Credit Institutions, as a whole, showed positive behavior on May 2014. Annual growth of deposits in the Credit Establishments was 10.91% annual, while credit portfolio evolution showed an annual increment of 11.43%. In the cumulate profits at the closing May 2014 reported \$3,640MMM total, recording 2.43% annual decrease

Within the aforementioned environment, Banco de Occidente showed the following results at the closing period June 30, 2014:

Total Asset grown by \$3,580,372MM compared to June 2013, representing 13.71% annual growth reached as of the closing period June 2014 and total \$29,702,222MM. In semiannual term, the asset grown \$2,142,573MM equivalent to 7.77% semiannual decline.

Legal and Foreign Tender Credit Portfolio grown by \$2,408,031MM compared to June 2013, equivalent a to 13.36% annual increment.

Credit Portfolio ranked C, D and E, showed \$739,307MM total balance, representing 3.63% total Credit Portfolio. At Banking System level at the closing May 2014 this ratio reached 3.84%.

Provisions Balance for Asset Protection, at annual closing reached \$821,875MM total, with 10.13% annual growth. At the closing period, the Coverage for Portfolio Provisions compared to credit value ranked C, D and E was 45.02%, such index maintaining level lower to that recorded for the Total System, which at the closing period June 2014 was 61.43%.

Total Investments and Interbank Funds Sold reached COP5.836.616MM, growing 26,70% compared to June 2013 and 21.91% compared to December 2013.

Total behavior Deposits at the closing June 30 2014 reached COP19.645.831MM growing COP3.692.028MM compared to June 2013 and COP1.899.618MM versus December 2013, which means 23.14% annual percent growth and 10.70% semiannual percent growth

Analyzing Deposits Composition, it is possible to conclude that this growth is explained mainly by the increment in the Deposits of the Saving Account reaching COP 9.857.874MM growing COP2.548.167MM compared to the same precedent operational period of the last year, representing 34.86 percent annual growth.

The balance at the closing period June 30, 2014 for the total Bonds issued by the Bank was \$2.412.527MM.

Operation invoicing with Credencial Credit card reach \$1.095.414MM on June 2014, which means \$97.168MM increase at June 30, 2013, equivalent to 9.73% annual growth. The quantity of card placed in the market as of June 30, 2014 was 482.879 cards, an increase by 24.435 cards compared to June 30, 2013, representing 5.33% annual growth

Bank's Total Patrimony showed an amount of \$3,956,103MM, growing by \$432,487MM related to the precedent year and by \$152,660MM related to December 2013, which represents 12.27% annual growth and 4.01% semiannual growth.

Semiannual Net Profit at the closing period June 2014 was COP260,217MM higher by 21.19% tan the profit obtained in the same period 2013.

Total Asset Annual Profitability for June 2014 was 1.75% and patrimony profitability was 13.16%, showing a positive tendency compared to June 2013 where reached 1,75% and 12,68% respectively. It is worth noting that similar behavior is seen in the Credit Establishments at the closing May 2014, the last datum available of Colombia Finance Superintendence where Total Asset 2.0% and Net Worth 13,6% profitability is recorded

Changes made in the Bank during the Semester

New Organization Chart:

The last April 2014, after obtaining the respective authorizations, the Bank's strategic redefinition of organization chart was made, leading to the change of the regions and products scheme to a market and segment structures, creating the Business Banking with the Corporate and Institutional segments of Government and Corporations, and the attendance of the commercial market; Persons Banking with the attendance of consumption market, and Warrant and Payrolls to encourage the mass market. Additionally, the Custom Service Vice Presidency was created to assume the management of all physical and electronic channels of the operative Custom Service,

Based on this new organizational structure, the Bank will be focused on the strengthening of Bank's strengths and the implementation of products and services allowing for clients' recognition and satisfaction.

· Change of Image

As a part of the new corporate strategy focus, since last July 21, the Bank's New Institutional Image was implemented, the purpose of which is updating our brand identity and the creation of new environment model and service in the Branch Offices.

Tax and Legal Contributions

Total Tax and Legal Contributions at the closing firs semiannual period 2014 reached \$179,47-MM accrued amount, such figure higher than that recoded in the second semiannual period 2013 by \$13,207MM and representing 7.9% semiannual growth. Effective Income and Complementary, indirect Tax and Legal Contributions is maintained compared to the estimated as of December 2013, from an interest rate 40,8%. The detail of these figures are shown in the Table below:

Figures (in Million COL\$)	I Half-Year 2014	ll Half-Year 2013	Variance (\$)	Variance (%)
A. Income and Complementary Tax	96.157	77.120	19.037	24,7%
B. Patrimony Tax	17.066	17.066	0	0,0%
C. Excise Tax	29.842	33.281	-3.439	-10,3%
VAT	16.487	20.084	-3.597	-17,9%
Industry and commerce Tax	10.571	10.199	372	3,6%
Real Estate Tax	1.325	1.361	-36	-2,6%
Overcharge and cost	1.321	1.554	-233	-15,0%
Registry and annotation	138	83	55	66,3%
D. Bank Superintendence Contribution	2.161	3.901	-1.740	-44,6%
E. Deposit Insurance	25.165	24.507	658	2,7%
F. Financial Transaction Tax (4/1000)	9.080	10.389	-1.309	-12,6%
G. Total Tax and Legal contribution (A+B+C+D+E+F)	179.471	166.264	13.207	7,9%
Decreed Dividend	128.150	118.796	9.354	7,9%
H. Tax / Decreed Dividend	140,0%	140,0%		
I. Effective Rate of Income & Complementary Tax	27,0%	24,2%		
J. Effective Rate Income and Complementary, and Indirect Tax and Legal Contributions	40,8%	40,8%		

Affiliates and Associated Companies

The affiliate **Banco de Occidente - Panama S.A.** reached at the closing operational period US \$956,772M, total asset, representing 14.84% annual growth. The profit at the closing on June 30, 2014 was US \$1,930M, which in percent terms indicates decrease of 63.41% compared to 2013.

The affiliate **Fiduciaria de Occidente S.A.** at the **closing** of this operational period showed \$203,726MM total asset, which means 32.53% growth compared to June 2013. Semiannual accrued profit at the closing June 30, 2014 was \$14,544MM reaching 11.88% annual growth.

The affiliate **Occidental Bank Barbados Ltd.** recorded at the closing June 30, 2014 US\$263,781M Asset representing 17.41% annual growth. In the first semester 2014, a cumulate profit of US\$756M was obtained, which means 238.57% growth compared to the same operational period of the precedent year.

The associated **Corporación Financiera Colombiana S.A.** recorded on June 30, 2014 \$10,438,528MM asset which in percent terms represented 18.10% annual growth. \$266,696MM lower by 14.78% annual than that recorded on June 2013

Fondo de Pensiones y Cesantías Porvenir, showed at the closing operational period \$1,772,291MM total asset, reaching 30.06% annual growth. On the June 30, 2014 the profit was \$138,314MM, which means a growth by 52.46% compared to 2013 operational period.

Relationship Bank Underlying Companies

Below the amount of operations made between the Bank and its underlying companies is showed, including the Balance Sheet and Statement of Results of the second half-year 2013 the detail of which is showed in the Note 31.

Account	Banco de Occidente Panama	Fiduciaria de Occidente	Occidental Bank Barbados Ltd.	Sales and Services	Grupo Aval
Total Asset	139.712	161.793	55.196	9.902	0
Total Liabilities	723.221	202	52.528	2.816	59.631
Total Income	0	13.328	2.181	783	76
Total Expenses	3.754	27	430	17.402	8.544

Note: Figures in Million Colombian Pesos

Operations with Stockholders and Directors

As of June 30, 2014 the Bank had loans for \$210,406MM with admissible guarantee, and \$72,263MM with other guarantees granted to its stockholders under market conditions. At the same closing date, there were loans granted to Directors for \$17,067MM, supported basically on credit card operations and credit operations to purchase house and vehicle, according to conditions stipulated by the Bank to its employees. At the closing date there exist no credits granted to stockholders holding in the Bank any stock participation higher than 10%.

Bank Foreseeable Evolution

Considering the results of Financial System as a whole during the last year, it is anticipated that the Bank will maintain profitability indicators and financial efficiency favorable comparable to the system average, as historically has occurred.

Alter Closing Operational Period

As required by Article 47, Act 222 / 1995, it is stated that there has been no any external or internal significant event potentially influencing the normal operations development and the results of the Bank, from the closing balance sheet up to the date of this report

Qualification of Risk

Upon the closing of the operational period, Banco de Occidente keeps, for seventeenth consecutive period, the AAA rank, the highest credit qualification for the long-term debt and BRC1+, the highest certainty of payment of short-term debt, granted by the Qualifier Society BRC Investor Service S.A. SCV.

Disclosing of Financial Information

In compliance with the provisions in articles 46 and 47 of Act 964/2005, Banco de Occidente hereby certifies that financial statements and other relevant reports for the public do not contain misstatements, or errors preventing from knowing the true patrimonial or operational situation conducted by the entity. Additionally, disclosure and control systems used by the Bank to incorporate the information contained in such financial statements and reports addressed to the public are adequate, based on truthful information and subject to audit made by the Bank and Statutory Auditor KPMG under the supervision of Board of Directors' Audit Committee.

Evaluation about the Performance of Internal Control System

According to provisions in title 1, Chapter IX, item 7.7.1.3, paragraph XV, of Basic Legal Circular, Banco de Occidente and its affiliated companies evidenced that its Internal Control System is effective when evaluating the components performance: Environment of Control, Risk Management, Control Activities, Information and communication, Monitoring, Technology Management, Accounting Management, and Internal Bodies.

Liquidity Risk

Concerning Liquidity Risk Management, the Bank continues its efforts to maintain an excellent level of liquid asset, which in the first half-year 2014 reached COP4.3 billion and represented an optimal amount to cover liquidity requirements. For the reasons above, the mean indicator under SFC methodology of Liquidity Risk IRL at 7 days amounted to COP4.1 billion and at 30 days COP3.5 billion, such values higher than those obtained in the previous semesters. It is underlined in the management, the permanent tracking to early alert indicators showing a steady behavior of the ranks set out as normal conditions.

Market Risk

Market Risk management is represented mainly by fixed income portfolio management reflecting a 37 month maturity for the first half-year 2014 and 92% securities of Colombian government issuer participation, this concluded in a market risk exposure level – VeR regulatory SFC- mean of COP131,952 million, such figure located within the limits set out related to the technical patrimony.

Laundry Asset Risk and Financing of Terrorism (SARLAFT)

The Bank, at the closing of the first half-year period 2014 continued within the qualification of SARLAFT in the quite low risk, fully implementing the Risk Management of Laundry Asset and Financing of Terrorism and implementing its best efforts necessary to alleviate the risk related to this concept.

Among the highlighted issues the Bank made important investments as well in the human resource in order to protect the organization against Laundry Asset Risk and Financing of Terrorism. On the other hand, the semiannual reports corresponding to the results and effectiveness of management managerial activities were timely submitted to the Board of Directors, as well as the timely reports to the controlling bodies, taking into account the clients monitoring, the analysis of unusual operations, the alert signals, the operations reasonability, the results of annual training program addressed to all of the employees and the report of Conglomerated Risk. In the same way, the Tax Inspection Unit KPMG, evidenced before the Board of Directors, in compliance with the Audit Plan, the results of the evaluations made to SARLAFT, whereby it is underlined the satisfactory results of the evaluation and that there were no material improvement opportunities.

Operative Risk Management System - ORMS

The Bank has accomplished with the provisions in Chapter XXIII of Accounting and Financing Basic Circular Letter "Regulations Related to Operative Risk Management", by the identification, measurement, and monitoring of the Operative Risks and Business Continuance.

The Operative Risk Management System –ORMS- of the Bank includes policies, procedures and methodologies guiding the management by the analysis of risks and operative controls and continuance, the monitoring registry of operative risk events and reduction of risk exposure levels. This management is evidenced both in the reports submitted by management to the ORMS committee and to the Board of Directors, and in the reports to Internal Audit and KPMG Statutory Auditing.

Concerning training, the Bank has accomplished with institutional training program, by means of virtual course addressed to all employees, and face training to third parties discharging duties of the entity.

At the closing period June 2014, Bank's operative risk profile shows low risk qualification.

Minimal Requirements of Security and Quality of Information Management

In compliance with External Circular Letter 042 of October/2012 (formerly Circular Letter 052 / 2007,022 / 2010), The Bank started again on November 2013, the refining process to comply with some initiatives based on the participation of the technology area.

Free Invoicing Circulation

In compliance with the provisions in Act 1231 / 2008 and supplemented with the Act 1676 / 2013, Banco de Occidente reports that it has not in place practices to retain invoices to our suppliers, by defining internal policies in order to ensure the free circulation of invoices issued by the vendors and suppliers.

Legality of Software

In compliance with provisions in Act 603/2000, Banco de Occidente advises that it has defined the policies, controls, and sanctions to urge the legality of Software used. The controls for software acquisition, development and maintenance, consistent with the legal requirements about copyrights, privacy and e-commerce, are mandatorily complied by the responsible areas and internal audit has implemented verification actions obtaining satisfactory results.

Certification

According to provisions in article 57 of Decree 2649/1993 it is certified that statements contained in financial statements of the Banco de Occidente, as of June 30, 2014, have been previously verified, and that the information therein contained has faithfully taken from the company's accounting books, and that they do no contain omission of data, and that all economic facts have been therein recognized.

Personnel

Throughout the half-year the Bank was supported by the efficient and active cooperation of all employees. For such reason, the top management, in addition to recognize and stress this fact, acknowledges all their valuable participation. Within the process to implement welfare to the employees, it shall be underlined that since 2010 the Bank is taking part in the survey Great Place to Work, where in 2013 was ranked in the 7th position among companies with more than 500 employees in Colombia, which locates the Bank as the first financial entity to work in Colombia.

Dividends

Duly authorized by Colombia Finance Superintendence, the payment of a monthly dividend for COP142.00, was submitted to the approval by the stockholders.

On the other hand, it was documented that the Bank's Board of Directors accepted, as its own, the Report of the President with 100% favorable voting of the attendees to the meeting.

Efraín Otero Alvarez

President

The members of the Board of Directors accepted submitted by Bank President as well as Profit Distribution Project of the operational period and therefor, suggest to Stockholders to approve the Balance Sheet and Profit Distribution Project.

Mauricio Gutiérrez Vergara

Ricardo Villaveces Pardo Iván Felipe Mejía Cabal Felipe Ayerbe Muñoz

Gilberto Saa Navia Mauricio Iragorri Rizo

Opinion by External Auditor



TO. Stockholders

Banco de Occidente S.A. Bogotá

I have audited all financial statement of Banco de Occidente S.A., comprising by comparative balance sheet as of June 30, 2014, and December 31, 2013 and the comparative statement of results, change in patrimony, and cash flows for the semiannual operational periods ended on said dates and their respective notes including the summary of significant accounting policies and other explanatory information.

Bank's Management is responsible for preparing and proper submission of such financial statements in keeping with accounting principles generally accepted in Colombia and instructions of Colombia Finance Superintendence. This responsibility includes: design, implement, and maintain the internal control relevant to the preparation and submission of financial statements free from gross material error, whether due to fraud or error; select and apply the appropriate accounting policies, as well as the reasonable accounting estimates.

My responsibility consists of issuing an opinion about financial statements based on my audit. I obtained the information necessary to properly comply with my duties and made the examinations in accordance with the audit Standards generally accepted in Colombia. Such standards require the compliance with the ethical requirements, plan and make the audit in order to obtain the reasonable assurance that financial statements are free from gross material errors.

An audit includes the application of procedures to gain evidence about the amounts and disclosures in financial statements. The procedures selected are dependent on the external auditor's criterion, including the evaluation of risk of gross material errors in financial statements. In such risk evaluation, external auditor takes into account internal control relevant to prepare and submit financial statements in order to design audit procedures according to the circumstances at hand. An audit includes as well the evaluation and application of the appropriate accounting policies and the reasonability of balances accounting estimates made by company's management, as well to assess the appearance of financial statements in general. I consider that the evidence obtained provides a reasonable basis to support my outlook given below.

In my opinion, financial statements aforementioned, taken from the books and attached to this report, reasonably represent all the relevant material issues, Banco de Occidente S.A. financial situation as of June 30, 2014, and December 31, 2013, the results of its operations and the cash flows for semi-annual periods ended in the dates above, according to accounting principles generally accepted in Colombian and the instructions by Colombia Finance Superintendence, applied in a consistent manner.

Based on the results of my tests, in my opinion:

- a. Bank's accounting has been made in line with legal provisions and accounting technique.
- b. Operations booked and Managers' actions are in keeping with statutory provisions and decisions of the Stockholders General Meeting.
- c. Correspondence, vouchers of accounts and book of minutes and stock registry are duly kept and maintained.
- d. There are in place appropriate measures of internal control including risk management systems implemented; conservation and custody of Bank's property and third parties property in possession of the Bank.
- e. Colombia Finance Superintendence provisions and directions related to the proper management and accounting of goods received in payment have been fully complied as evidenced in the balance sheet and the statements of results of Risk Management System applicable.
- f. There exists consistence between financial statements herewith attached and the management report issued by Company's Management, which includes the statement by the management about the free circulation of the invoices issued by vendors and suppliers.
- g. Information contained in the auto-liquidation of Integral Social Security Contribution Declarations, especially those relative to affiliates and their base income for contribution, have been taken from the accounting records and supporting documents. The Bank is not in arrears in connection with contribution to Integral Social Security System.

I made the tracking of answers about recommendation letters addressed to Bank Management and there is no any material relevant issues pending potentially affecting my outlook

Signed Wilson Romero Montañez Banco de Occidente S.A. External Auditor T. P. 40552-T Member of KPMG Ltda.

July 28, 2014

Profit Distribution Project

First Half-Year of 2014

1- Operational Profit		260.217.344.304,61
Total at the Stockholder General Meeting Disposal		260.217.344.304,61
Distribution Project		
1 Cash Dividend		
A Cash Dividend by Col\$144.00 monthly per share is declared, payable monthly during the first ten days, from October, 2014 up to March, 2015, inclusive, on a total of 155.899.719 stocks subscribed and paid-in capital on June 30, 2014		
	134.697.357.216,00	
Dividends decreed in the items above will be paid to bank stockholders registered in the shareholders book of the bank at the time each payment is due and according to regulations prevailing		
2. Creation of Reserve		
Reserve for marketable investments. (Dec. 2336/95).	26.140.329.658,20	
Fixed Asset Deferred Depreciation (Art. 130 Tax Statute)	1.328.929.290,82	
3. For Legal Reserve	98.050.728.139,59	
Equal Sums	260.217.344.304,61	260.217.344.304,61

Comparative Balance Sheet as of June 30, 2014 (Given in Million Pesos)

(Given in Million Pesos)				
Asset Available (Notes 5 & 31)	յլ Տ	Ine 30, 2014 2.043.901	Decen	nber 31, 2013 2.118.566
Active positions in Monetary and Related Market		626.879		447.286
Operations (Notes 6) Investments (Note 7 & 31)		5.209.738		4.340.176
Negotiable Investments in Certificates of Indebtedness	629.987	5.209.736	552.591	4.340.170
Investment to maintain up to maturity	660.820		591.670	
Investments Available for Sale in Certificates of	1.899.980		1.134.955	
Indebtedness	1.039.900		1.104.900	
Investments Available of Sale in Certificates of	1.618.232		1.604.928	
Participation	1.010.202		1.001.020	
Rights of Marketable Investment Transfer in securities or	120.697		203.193	
certificates of indebtedness				
Rights of Investment Transfer available for sale in	239.674		228.776	
securities or certificates of indebtedness				
Investments Available for Sale delivered as guarantee in			24.063	
operations with derivatives financial instruments and	40.348			
other in securities of indebtedness		40.040 -		40 700 004
Credit Portfolio and Financial Leasing Operations		19.643.7		18.702.681
(Notes 8 & 31) Housing Credits	70.047	78	24.044	
Category A, Norma Risk	70.217 70.804		31.814 32.012	
Category B, Acceptable Risk	125		126	
Less : Provision	(712)		(324)	
Credits and Consumption Financial Leasing Operations, Fit			1.461.132	
Guarantee	1.571.370			
Category A, Norma Risk	1.491.114		1.391.010	
Category B, Acceptable Risk	38.902		28.967	
Category C, Appreciable Risk	32.017		28.718	
Category D, Significant Risk	49.726		53.497	
Category E, Uncollectibility Risk	14.101		12.179	
Less : Provision	(54.490)		(53.239)	
Credits & Operations of Consumption Financial Leasing , Other warranties	2.995.774		2.658.313	
Category A, Normal Risk	2.922.184		2.597.184	
Category B, Acceptable Risk	86.094		67.344	
Category C, Appreciable Risk	42.598		41.542	
Category D, Significant Risk	51.543		49.657	
Category E, Uncollectibility Risk	42.979		41.873	
Less: Provision	(149.624)		(139.287)	
Credits and Operations of Commercial Financial Leasing,	7.453.606		7.416.733	
Fit Guarantee				
Category A, Normal Risk	6.801.367		6.889.457	
Category B, Acceptable Risk	426.693		351.702	
Category C, Appreciable Risk Category D, Significant Risk	121.738 136.233		63.787 129.743	
Category E, Uncollectibility Risk	52.491		62.508	
Less: Provision	(84.916)		(80.464)	
Credits and Operations of Commercial Financial Leasing,	. ,		7.300.902	
Other Guarantees	7.731.297			
Category A, Normal Risk	7.626.146		7.261.642	
Category B, Acceptable Risk	185.131		145.192	
Category C, Appreciable Risk	93.535		67.133	
Category D, Significant Risk	65.910		50.584	
Category E, Uncollectibility Risk	36.437		35.307	
Less: Provision	(275.862)		(258.956)	
Less: Contra-Cyclic Individual Provision Less: General Provision	(177.777)		(165.892)	
Spot Operations Acceptances and with Derivative	(709)	103.509	(321)	42.826
Financial Instruments (Note 9)		100.000		+2.020

Debtors for Bank Acceptances	21.682		21.979	
Spot Operations Operations with Derivative Financial Instruments –	(7)		(1) 20.848	
speculation	81.834		20.040	
Accounts Receivable (Notes 10 & 31)		551.053		351.851
Interest	155.288		140.744	
Leasing Operations Financial Component	25.924		18.715	
Commissions and Fees	4.131		3.571	
Rents of Goods Given in Operational Leasing	15.609		10.606	
Payment on Account of Clients	25.860		21.354	
Others	366.315		194.569	
Less: Provision	(42.074)	40.050	(37.708)	05.000
Marketable goods received in payment and delivered back goods (Note 11)		18.659		25.233
Goods Received in Payment	25.639		28.109	
Goods delivered back of Leasing Agreements	20.965		24.386	
Less: Provision	(27.945)		(27.262)	
Property and Equipment (Note 12)	(27:010)	252.310	(27.202)	245.347
Land, Buildings and Constructions in Progress	251.285		241.591	2.0.011
Equipment, Office Furniture and Fixture	44.551		43.833	
Computing Equipment	127.679		122.278	
Others	76.604		72.830	
Less: Accrued Depreciation and Amortization	(275.495)		(265.182)	
Plus: Deferred Depreciation	27.759		30.235	
Less: Provision	(73)		(238)	
Goods Given in Operative Leasing (12)		396.627		407.002
Machinery and Equipment	127.098		119.914	
Vehicles	75.220		66.392	
Computing Equipment Computer Software	277.205 119.372		273.491 112.383	
Other	93.087		88.801	
Less: Accrued Depreciation and Amortization	(289.696)		(248.359)	
Less: Provision	(5.659)		(5.620)	
Other Asset (Note 13)	(0.000)	365.522	(0.020)	434.689
Permanent Contributions	397		397	
Advanced Payments & Deferred Charges	116.293		123.662	
Intangible Asset	21.919		22.724	
Goods to Place in Leasing Agreements	100.338		262.651	
Other	127.902		26.480	
Less: Provision	(1.327)		(1.225)	
Valuations		490.381		444.188
Investments for Sale in Participation Papers of Low or	183.676		141.256	
Minimum market profitability or without Stock Exchange				
Quotation (Note 7 & 31)	306.705		302.932	
Property and Equipment Devaluations	300.705	(135)	302.932	(197)
Investments for Sale in Participation Papers of Low or	(135)	(155)	(197)	(197)
Minimum market profitability or without Stock Exchange	(155)		(197)	
Quotation (Note 7 & 31)				
Total Asset		29.702.222		27.559.648
Contingent and Memorandum Accounts				
Contingent Credit Accounts per Contra (Note 23)		5.032.663		4.890.545
Debit Contingent Accounts (Note 23)		6.868.499		6.946.466
Papers delivered Operation. Repo-Simultaneous –	360.371		431.969	
Temporary Transf. Related Papers				
Interest Credit Portfolio and Financial Leasing Operation	62.574		59.237	
Rents and Sanctions in Operative Leasing Agreements	4.833		5.969	
Rights in Speculation Options and Coverage	138.888		138.978	
Other	6.301.833	07 000 000	6.310.313	00 000 0 (
Debit Memorandum Accounts (Note 24)		37.688.330		33.086.347
Credit Memorandum Accounts per Contra (Note 24)		42.875.499		39.563.661
Total Contingent and Memorandum Accounts		92.464.991		84.487.019

Liabilities and Shareholders' Equity	June 30,	2014	December 31, 2013		
Liabilities					
Deposits and Payabilities (Notes 14 & 31)	4 0 4 0 0 0 4	19.773.444	E E04 440	17.962.742	
Deposits in Bank Current Account	4.818.361		5.581.110		
Time Deposit Certificates	4.861.018		3.783.273		
Saving Deposits	9.857.874		8.317.776		
Other	236.191		280.583	E01 EEC	
Passive Positions in Monetary Market and Related		683.335		581.556	
Operations (Note 15) (Bank) Outstanding Assentances and Derivative				12 150	
(Bank) Outstanding Acceptances and Derivative		67.234		42.450	
Financial Instruments (Note 9)	21 600		22.042		
Bank Outstanding Acceptances Operations with Derivative Financial Instruments – of	21.699		22.043 20.407		
	45.535		20.407		
speculation				2 006 422	
Credits of Banks and other Financial Obligations		2.037.896		2.006.422	
(Notes 16 & 31)	007 74 5		000 400		
Other Entities in the Country	807.715		860.120		
Overseas Entities	1.230.181	400.057	1.146.302	500 404	
Accounts Payable (Notes 17 & 31)		493.957	00.044	502.401	
Interest	76.050		83.911		
Commissions and Fees	1.711		1.562		
Other	416.196		416.928	o .=o o / o	
Outstanding Investment Papers (Note 18)		2.412.527	a (- a a (a	2.473.313	
Bonds	2.412.527		2.473.313		
Other Liabilities (Nota 19)		192.327		158.093	
Accrued Labor Obligations	39.957		43.550		
Income Received in Advance	8.277		9.731		
Pension of Retirement	3.374		3.522		
Other	140.719		101.290		
Estimate Liabilities and Provisions (Note 20)		85.398		29.228	
Labor Obligations	68		-		
Tax	81.195		12.703		
Other	4.135		16.525		
Total Liabilities		25.746.118		23.756.205	
Net Worth		4.077		4.077	
Capital Stock (Note 21)		4.677		4.677	
Number of Stocks 155.899.719					
Face Value each Stock: \$30		0 470 744		0.000 700	
Reserve (Note 22)	0.005.400	2.479.714	0.044.400	2.366.708	
Legal Reserve	2.325.198		2.211.490		
Statutory and Occasional Reserves	154.516	4 044 400	155.218	4 400 000	
Surplus or Deficit	704 050	1.211.496	- 10 0 10	1.190.903	
Cumulated Profit or Loss non-realized in Available	721.250		746.912		
Investment for sale (Note 31)	400.004		444 400		
Valuations (Note 31)	490.381		444.188		
Devaluation (Note 31)	(135)	000 017	(197)	044455	
Profit for the period		260.217		241.155	
Total Net Worth		3.956.104		3.803.443	
Total Liabilities and Net Worth		29.702.222		27.559.648	
Contingent and Memorandum Accounts					
Credit Contingent Accounts (Note 23)		5.032.663		4.890.545	
Sureties and Guarantees	594.518		632.409		
Letters of Credit	79.790		52.044		
Credits Approved and non-disbursed	1.645.033		1.676.356		
Opening of Credit	2.577.732		2.428.091		
Options Obligations – Speculation and Coverage	128.712		89.620		
	6.878		12.025		
Other Contingencies		0 000 400		6.946.466	
Other Contingencies Debit Contingent Accounts per Contra (Note 23)		6.868.499			
Other Contingencies Debit Contingent Accounts per Contra (Note 23) Debit Memorandum Accounts per Contra (Note 24)		6.868.499 37.688.330		33.086.347	
Other Contingencies Debit Contingent Accounts per Contra (Note 23) Debit Memorandum Accounts per Contra (Note 24) Credit Memorandum Accounts (Note 24)		37.688.330 42.875.499			
Other Contingencies Debit Contingent Accounts per Contra (Note 23) Debit Memorandum Accounts per Contra (Note 24)		37.688.330		33.086.347	

Cfr. Notes accompanying financial statements

Comparative Statements of Results (Given in Million Pesos)

(Given in Million Pesos)				
	F		iods	
	From January 1 to June, 2014		From Ju Decemb	er, 2013
Direct Operational Income (Note 31)	700 700	1.860.094	700.000	1.394.179
Interest and Discount Redeemed Credit Portfolio Returns in Operations. repo, simultaneous Transient Transfers of values and	760.799		729.983	
Other interest	19.632		19.663	
Profit in Valuation of Marketable Investments in en Certificates of	15.878		37.182	
Indebtedness				
Profit in Valuation of Investments Available for Sale in Certificates of				
Indebtedness	54.782		28.133	
Profit in Valuations of investments to Maintain up to Maturity	4.635		3.214	
Profits in Positions in closing operations repo-open, simult. & temporal	0.055		4 00 4	
transfer. of Values Profit made in Investment Available for Sale	3.255 708		4.834 1.417	
Readjustment of Real Value Unit - UVR	708		738	
Commissions and Fees	105.134		106.993	
Profit on valuation of spot operations	1		-	
Profits in Derivatives Operations - de Speculation	313.499		114.947	
Changes	255.037		47.734	
Profit in sale of investments	1.306		1.282	
Operations Income - Leasing	324.649	040.000	298.059	470 700
Direct Operational Expense (Note 31) Interest, Deposits and Playabilities	256.352	910.632	223.333	479.790
Interest, Credits of banks and other financial obligations	28.623		223.333	
Loss in Valuation of Marketable Investments in Participation Certificates	- 20.020		20.410	
Loss in Positions in closing of Operat. Repo Opened, simultaneous & temporal			•	
transfer. of Values	3.954		5.784	
Loss in investments available for sale	2.620		413	
Commissions	68.256		73.766	
Loss in Spot Operation Valuation	8		28	
Loss in Derivatives Valuations - of Speculation Changes	306.383 243.884		96.589 49.620	
Loss in Sale of Investments	552		834	
Direct Operational Result	002	949.462	001	914.389
Other Operational Income and Expense – Net		-119.137		(114.896)
Other Operational Income (Note 25 & 31)		365.829		380.011
Dividends & Participations	76.184		79.509	
Recoveries	220.388		224.281	
Other Other Operational Expense	69.257	484.966	76.221	494.907
Personnel Expenses	172.671	404.900	172.603	494.907
Other	312.295		322.304	
Operational Result before Provisions, Depreciations and Amortizations		830.325		799.493
Provisions		408.518		408.778
Credit Portfolio	262.304		259.798	
Accounts Receivable	31.227		32.087	
Financial Leasing Operations	35.080 1.043		37.815 1.631	
Operative Leasing Operations Contra cyclic Component Individual Provisions	72.075		71.308	
Other	6.789		6.139	
Depreciations	011 00	84.022	01100	72.733
Amortizations		31.810		24.976
Net Operational Result		305.975		293.006
Non-operational Income (Note 27)		58.492		35.078
Profit in Sale of Property Delivered in Payment and Delivered Back	2.412		1.306	
Profit in Sale of Property, Equipment and other Asset Profit in Sale of Written Off Property	63 32.051		95 24.026	
Recoveries	10.338		7.793	
Other Non-Operational Income	13.628		1.858	
Non-Operational Expense (Note 28)		8.093		9.809
Loss in sale of Goods Delivered in Payment and Delivered back	1.333		1.283	
Loss in the sale of Property – Equipment and other Asset	15		7	
Loss for Disasters	3.183		4.723	
Other Non-Operational Expense	3.562	E0 200	3.796	25 260
Non-Operational Net Result Profit before Income Tax		50.399 356.374		25.269 318.275
Income and Complementary Tax (Note 29)		96.157		77.120
Profit of the Operational Period		260.217		241.155
See notes accompanying Financial Statements				

alf-year periods ended on December 31, 2013 and June 30, 2013 n Million Col\$)	1	ne 30, 2014	December 31, 2013
ash Flow of the Operational activities:	Ju	ne 50, 2014	December 51, 2015
let Profit	\$	260.217	241,155
Adjustment to reconcile Net Profit and Net Cash provided by	Ψ	200.217	2411100
operational activities			
Returns of negotiable investments up to the maturity and available for			
sale short-term positions		(74.596)	(67.574)
Readjustments of real value unit - UVR		(779)	(738
Dividends Received in Stocks		(50.252)	(58.533
Profit on gains made		1.912	(1.004
Loss of Profit in the valuation of Derived Financial Instruments		(7.109)	(18.330
Sale profit of investments, net		(754)	(448
Loss or Profit on sale of Goods Received in Payment, Net		(1.079)	(23
Profit on sale of Property, Plant & Equipment, Net		(48)	(88
Depreciation		84.022	72.73
Amortization of Mercantile Credit		805	79
Amortization of Deferred Charges		31.005	24.18
Refund of provision other Asset		(382)	(236
Refund of Accounts Receivables Provision		(10.746)	(17.840
Refund of Portfolio Provision		(208.240)	(203.845
Reimbursement contra-cyclic provision		(437)	(598
Refund of Operative Leasing Provision		(965)	(1.998
Refund of Provision of Goods Received in Payment and Delivery		(000)	(1.000
Back		(4.311)	(2.943
Reversing of Property, Plant and Equipment Provision		(166)	(37
Provision for Credit Portfolio		369.459	368.92
Operative Leasing Provision		1.043	1.63
Accounts Receivable Provision		31.227	32.087
Provision for Goods Received in Payment and Delivery back		5.904	4.660
Provision Other Asset		484	786
Total Results		426.214	372.714
Decrease (Increase) in Salable Investments		29.021	530.356
Decrease in Accounts Receivable		(219.974)	193.752
Increase in Deferred Charges		(23.010)	(15.118
Net Decrease (Increase) in other Asset		34.735	79.492
(Decrease)Increase in Other Liabilities		79.225	(208.567
Non-realized Difference in Exchange		(415)	16
Total Operations		(100.418)	579.93
Net Cash Provided for Operation Activities		325.796	952.64
Cash Flow of Investment Activities:		0101100	
Increase of Credit Portfolio		(1.081.679)	(1.524.711
Proceeds on Sale of Property, Plant & Equipment		194.583	149.379
Proceeds on Sale of Investments		335.967	443.842
Proceeds on Sale of Goods Received in Payment		10.967	13.615
Purchase of Property, Plant and Equipment		(273.890)	(273.094)
Purchase of Investments		(1.222.047)	(935.667
Net Cash Used in Investment Activities		(2.036.099)	(2.126.636

Purchase of Investments Net Cash Used in Investment Activities	(1.222.047) (2.036.099)	(935.667) (2.126.636)
Cash Flow of the Funding Activities:		
Dividend Paid	(125.020)	(120.089)
Increase of Deposit and Payables	1.813.635	2.017.676
Increase (Decrease) of Interbanking and Overnight Funds loans	114.096	(263.721)
Acquisition of other Bank Loans	1.542.339	1.409.608
Payment of other Bank Loans	(1.478.807)	(1.446.905)
Issue of Bonds	(60.786)	(292.163)
Net Cash Provided for Financing Activities	1.805.457	1.304.406
Effect in Exchange Difference over Cash and equivalent to cash	(9.774)	(352)
Increase (Decrease) of Cash and Equivalent to Cash	104.928	130.767
Cash and equivalent to cash at the beginning of half-year	2.565.852	2.435.085
Cash and equivalent to cash at the end of half-year	\$ 2.670.780	2.565.852
One mate an environ financial statements		

See note accompanying financial statements.

Statements of change in Stockholders Equity Half-year periods ended on June 30, 2014 and December 31, 2013 (In Million Col\$)

Concept	Stocks Reserve Statutory Valuations or Loss Reserve Net Unrealizable (Note 21) Invest. Available. Sale price.		Accrued Profit						
			Unrealizable Invest. Available. Sale	Prior operational periods	Operational period	Total stockholder Equity			
Balance as of June 30, 2013	\$	4.677	2.091.173	182.423	393.545	637.084	-	214.714	3.523.616
Distribution net profit first half-year 2013		-	120.317	(27.205)	-	-	121.602	(214.714)	-
Paid dividend by parent company for \$ 130.00 monthly per stock, payable within the 10 first days each month since October, 2013 until March, 2014 inclusive, over 155.899.719 total stocks subscribe and paid eo. of June 20									
paid as of June 30, 2013		-	-	-	-	-	(121.602)	-	(121.602)
Movement of the Operational Period		-	-	-	50.446	109.828	-	-	160.274
Net profit period		-	-	-	-	-	-	241.155	241.155
Balance as of December 31, 2013	\$	4.677	2.211.490	155.218	443.991	746.912	-	241.155	3.803.443
Distribution net profit first half-year 2013		-	113.708	(702)	-	-	128.149	(241.155)	-
Paid dividend by parent company for \$ 137.00 monthly per stock, payable within the 10 first days each month since April, 2014 until September, 2014 inclusive, over 155.899.719 total stocks subscribe and									
paid as of December 31, 2013		-	-	-	-	-	(128.149)	-	(128.149)
Movement of the Operational Period		-	-	-	46.255	(25.662)	-	-	20.593
Net profit period		-	-	-	-	-	-	260.217	260.217
Balance as of June 30, 2014	\$	4.677	2.325.198	154.516	490.246	721.250	-	260.217	3.956.104

See notes accompanying financial statements

Notes to Financial Statements

(Million Pesos)

(1) Reporting entity

Banco de Occidente S.A. is a legal person of private nature, legally incorporated as a bank establishment, authorized to operate according to the resolution N°. 3140 dated September 24, 1993 final renewal of operation license for controlled entities issued by the Colombia Finance Superintendence. It was established on September 8, 1964 under public deed 659 in the Fourth Notary Public Office for Cali.

The Bank's head office is in Santiago de Cali. The duration established in the Articles of Incorporation is 99 years from its date of incorporation. In developing it corporate purposes the bank may enter into any and all legal operations and contracts related to commercial bank entities, subject to requirements and limitations set forth in Colombian laws.

As of December 31, 2013, Banco de Occidente S.A. operates with 7.680 employees through 223 offices in the Colombian territory. The Bank has situation of control exercised by the society Grupo Aval Acciones y Valores S.A. and this in turn, registers situation of control on entities overseas, 95.00% in Banco de Occidente Panama S.A. and 100% in Occidental Bank Barbados Ltd, as well as in Colombia, 94.98% of Sociedad Fiduciaria de Occidente S.A., and 45,00% of Ventas y Servicios S.A.

The Bank has entered into a non-banking correspondent agreement with Almacenes Éxito a company operating at national level.

Financial statements herewith attached include asset, liabilities and results of its branch offices in Colombia, but not consolidated financial statements of the Bank with its subsidiaries. The consolidated financial statements are separately prepared.

(2) Principal Accounting Policies

(a) Basic Accounting Policies

Accounting and financial statements preparation policies of the Bank are in accordance with accounting principles generally accepted in Colombia and instructions of the Financial Superintendent of Colombia.

(b) Equivalents of Cash

The Bank considers as equivalent to cash, for the purposes of the statement of cash flow, the active and passive positions in operations of monetary market and those related.

(c) Active and passive positions in Operations of Monetary Market and those related.

This entry groups together the operations of interbank funds, the operations of repurchase (repo), the simultaneous operations and operations of temporary transfer of values:

Interbank Funds

Interbank funds are considered those directly placed or received by the Bank in other financial entity, without mediating a pact of investment transfer or credit portfolio. They are operations connected to the corporate purpose, which are agreed at a term not longer than thirty (30) calendar days, provided that taking advantage of excesses or supplying liquidity defects it is intended to be pursued with it. Likewise, comprising the transactions denominated "overnight", performed with foreign banks by using funds of the Bank.

The returns of interests derived from the operations, are recorded in the statement of results.

Report or Repo Operations

A repo operation occurs when the Bank acquires or transfers securities, in exchange for the delivery of a sum of money, assuming in such an act and moment the commitment to transfer the property to the "alienating" person the same day or on a later date and at a specified price of securities of the same species and characteristics.

The initial amount is calculated with a discount over the market price of securities of the operation; it is established that during the validity of the operation, the initially given values are substituted by others, and restrictions are placed to the mobility of the values of the operation.

The returns recorded in this item are calculated exponentially during the term of the operation and are recognized in the statement of results.

The transferred values of the repo operation must be registered in debt or credit contingent accounts depending on an either open or closed record operation, respectively.

Simultaneous Operations

A simultaneous operation occurs when the Bank acquires or transfers securities, in exchange for the delivery of a sum of money, assuming in such an act and moment the commitment to transfer or acquire the property again, the same day or on a later date and a determined price, of securities of the same type and characteristics.

The initial amount is established with a discount over the market price of the securities of the operation; during the operation validity, the values initially delivered by others are not replaced, and restrictions are not placed to the mobility of the securities of the operation.

In this item, the returns caused by the purchaser are registered and that the alienating person pays as cost of the simultaneous operation during the term thereof.

The difference between the present value (delivery of cash) and the future value (final price of the transference) constitutes an income by way of financial returns calculated exponentially during the term of the operation and is recognized in the statement of results.

The transferred values of the simultaneous operation must be registered in contingent credit or debit accounts for active or passive positions, respectively.

Securities Transfer Operations

Securities transfer operations are those one whereby the Bank transfers the ownership of some securities, with the agreement to transfer back on the same date or subsequent date. In turn, the counterpart transfers the ownership of other securities or any amount of money equal to or higher than the securities subject matter of the operation.

(d) Investments

The investments acquired by the Bank with the purpose to keep a secondary liquidity reserve, acquire the direct or indirect control of any society of the financial or service sector, comply with legal or statutory provisions, or with the exclusive purpose to eliminate or reduce the market risk of the assets, liabilities or other elements of the financial statements, are subject to.

The main purpose of Investment valuation is the calculation, accounting registration, and disclosure to the market the amount or market price or fair exchange price, any given value or security could be transacted at any given date, according to its specific characteristics and under the conditions prevailing in the market on that date.

The determination of value or exchange fair price of any security, considers all criteria necessary to ensure the compliance with investment, as the following:

Objectivity. Determining and indication of the value or exchange fair price of any paper or security is made based on technical and professional criteria knowing the effects derived from the changes of behavior of all variables potentially affecting such price.

Transparence and representative. The value or exchange fair price of any paper or security is determined and assigned for the purpose to disclose a certain, economic, verifiable and representative result represented of the rights incorporated in the appropriate paper or title.

Permanent Evaluation and Analysis. The value or exchange fair price attributed to a value or security is based on the permanent evaluation and analysis under such market conditions, of the issuers, and the respective issuance. Variations of such conditions are reflected in the changes of value or price previously assigned, with the priority established for investment valuation.

Professionalism. Determination of value or exchange fair price of any paper of security is based on the conclusions form the analysis and study made by and wise and diligent expert, addressed to search, obtainment, knowledge and evaluation of all relevant available information, in such a way that the price determined reflect the amounts which reasonably would receive for its sale.

Next, the way the different types of investment are classified, appraised and accounted is indicated:

Classification	Term	Characteristics	Appraisal	Accounting
Marketable	Short- Term	Securities and in general any type of investment acquired for the purpose to obtain profit by price fluctuations.	Appraisal Use the price determined by supplier of prices Infovalmer nominee as official according to instruction in Chapter XVI, Title I in Legal Basic Circular Letter by Colombia Finance Superintendence. For the case where there is no, in the valuation day, fair exchange prices, the valuation will be made in and exponential manner based on the internal return rat. The value or fair price of market exchange of the respective value, will be calculated by the summation of of present value of future flows of the returns and capital. For the securities traded abroad, when the supplier of prices nominee as official for the appropriate segment has not in place a valuation methodology for those investments, as an alternate information source is used the dirt bid price released by a platform of information supply at 16:00 h, Colombia official	The difference occurred between current market value and immediately precedent, is registered as higher or lower of the investment, and its counterpart influences the results of period. This procedure is made on a daily basis. Investments are valued at market price as from the same day of acquisition; therefore, accounting of the changes between the acquisition cost and the market value of investments is made based on purchase date.

Term	Characteristics	Appraisal	Accounting
		time This procedure is made on a daily	
Short- term	Investment in at sight collective portfolios for the purpose to obtain returns.	Participations in collective portfolios are valued taking into account the unit value calculated by the managing company the day of the date of valuation.	The difference occurred between the market actual value and the value immediately before the registration as higher or lower value of investment and its counterpart affects the results of period.
Up to its maturity term	Titles and in general any type of investment for which the Bank has the serious purpose and the legal, contractual, financial and operational capacity to keep them up to the maturation of their period of maturity or redemption. The investments up to maturity date cannot perform liquidity operations nor repurchase operations simultaneous or temporary transfer of investments, save whether they are forced or obligatory investments subscribed in the primary market, provided that the counterpart is Banco de la Republica, Public Credit and National Treasure General Director or the entities supervised by the Colombian Financial Superintendence Likewise, the could be delivered as guarantee in	Exponentially from the internal return rate calculated at the moment of the purchase. This procedure is daily performed.	The present value is recorded as a major value of the investment and its counter-account is recorded at the period results. This procedure is daily performed.
	Short- term Up to its maturity	Short- termInvestment in at sight collective portfolios for the purpose to obtain returns.Up to its maturity termTitles and in general any type of investment for which the Bank has the serious purpose and the legal, contractual, financial and operational capacity to keep them up to the maturation of their period of maturity or redemption.The investments up to maturity date cannot perform liquidity operations nor repurchase operations simultaneous or temporary transfer of investments, save whether they are forced or obligatory investments subscribed in the primary market, provided that the counterpart is Banco de la Republica, Public Credit and National Treasure General Director or the entities supervised by the Colombian Financial Superintendence	Short- term Investment in at sight collective portfolios for the purpose to obtain returns. Participations in collective portfolios are valued taking into account the unit value calculated by the managing company the day of the date of valuation. Up to its maturity term Titles and in general any type of investment for which the Bank has the serious purpose and the legal, contractual, financial and operational capacity to keep them up to the maturation of their period of maturity or redemption. Exponentially from the internal return rate calculated at the moment of the purchase. This procedure is dily performed. This procedure is daily performed. The investments up to maturity or redemption. The investments simultaneous or temporary transfer of investments, save whether they are forced or obligatory investments subscribed in the primary market, provided that the counterpart is Banco de la Republica, Public Credit and National Treasure General Director or the entities supervised by the Colombian Financial Superintendence

Classification	Term	Characteristics	Appraisal	Accounting
Available for	6 months	chamber of the counterpart in order to back up the compliance with the operations accepted by the chamber for its compensation and liquidation Titles and in	Use the prices given	Changes that may be present to these
sale –Debt securities (1)		general any type of investment for which the Bank has the serious purpose and the legal, contractual, financial and operational capacity to keep them up at least one (6) months from the first day when they were classified in this category. The first business day after the first year, they may be reclassified as marketable of to maintain up to the maturity. Otherwise they will continue classified as available for sale. Investments classified in this category may be used (delivered) as guarantee backing up the negotiation of financial instruments derived, when the counterpart is a counterparty central risk chamber. The securities classified as investments available for sale may be delivered as guarantees in a counterparty	by supplier of prices Infovalmer nominee as official according to instructions set out in Chapter XV, Title I of the Legal Basic Circular Letter by Colombia Finance Superintendence. For securities marketed abroad, when the supplier of prices nominee as official for the appropriate segment has not a valuation methodology for these investments, These investments are used as alternate source of information, the bid dirty price released by a platform of supply of information at 16:00 h Colombian time For the case where there is no, in the valuation day, fair exchange prices, the valuation will be made in and exponential manner based on the internal return rat. The value or fair price of market exchange of the respective value, will be calculated by the summation of of present value of future flows of the returns and capital.	 securities or titles are counted according the following procedure: Difference between the present value on the appraisal day (calculated as from TIR at the time of purchase) and the previous one is registered as a higher value of investment with advance or charge to the result accounts. The difference between market value and present value (calculated as from TIR at the time of purchase) is registered as an accumulated not performed profit or loss, within the patrimony accounts. This procedure is daily performed.

Classification	Term	Characteristics	Appraisal	Accounting
		central risk chamber of the counterpart in order to back up the compliance with the operations accepted for its compensation and liquidation. Likewise, with these investments liquidity operations may be made, report or repo operations, simultaneously or the temporary transfer of securities.		
Available for	Without	Investment	Investments in	Low or minimum bursatility or without
Available for sale – participative securities	term	Investment granted to the Bank the quality of co-owner of the issuer. Make part of this category, the securities with high medium, low or minimum marketability, or with no quotation and securities keeping the Bank in its quality of controlling or parent company.	Investments in participation titles are value depending that they are or not quoted in the stock exchange Participative securities registered with the National Registry of Securities and Issuers (NRSI) Participation Securities registered with NRSI and listed in the Stock Exchange in Colombia, are valued with the price determined by the supplier of prices of valuation authorized by Colombia Finance Superintendence.	 Low or minimum bursatility or without any quotation: Difference between market or updated investment values, and the value for which the investment is registered as follows: If it is higher, in first instance, it diminishes the provision or devaluation up to exhaust it and the excess is registered as surplus for valorization. If it is lower it affects the surplus for valorization until running out and the excess is recorded as devaluation. When the dividends or profits are allotted in kind, including those from the capitalization of patrimony revalorization account, it is registered as income the part that has been counted as surplus for valorization, charged to the investment and it is reverted such surplus.
			Participations in collective portfolios and the values issued in connection with titration are valued taking into account the unit value calculated by the managing company the day immediately prior to the date of valuation	 When the dividends or profits are distributed in cash, it is registered as revenue the value counted as surplus for valorization, re-investing such surplus and the sum of the dividends exceeded thereof is counted as a minor investment value. High and Middle Bursatility: The actualization of the market value of

Classification	Term	Characteristics	Appraisal	Accounting
Classification	Term	Characteristics	even though they are listed in the stock exchange of Colombia. Above, excepting the participations in collective portfolios influencing the price in the secondary market and the representative values of participations in exchange stock funds, which are value by the price reported by the supplier of prices. • Participation Securities quoting only in stock exchange abroad According to the price determined by suppliers of valuation prices authorized by Colombia Finance Superintendence. When price is not available, the closing price available in the stock exchange will be used as quoted in the day of valuation or in default thereof, the latest closing price during 5 exchange days, or the plain average of closing prices reported during the last 30 days. • Participation values which are not registered in the stock exchange They are value by	Accounting The high and middle bursatility securities or those quoted in internationally recognize foreign stock exchanges, is counted as accumulated not performed profit or loss within the patrimony accounts, with advance or charge to the investment. This procedure is daily performed. The dividends or profits allotted in kind or cash, including those coming from the capitalization of the account revalorization of patrimony are registered, with advance or charge to the investment. This procedure is daily performed. The dividends or profits allotted in kind or cash, including those coming from the capitalization of the account revalorization of patrimony are registered, with advance or charge to the investment. This procedure is daily performed. This procedure is daily performed.
			_	

Classification	Term	Characteristics	Appraisal	Accounting
			prices has not in	
			place a	
			methodology to	
			determining the	
			price, the entities	
			may increase or	
			decrease the	
			acquisition cost in	
			the participation	
			percentage	
			corresponding to the	
			investor over the	
			subsequent	
			variances of	
			patrimony of the	
			respective issuer	

(1) According to External Circular Letter 033 of November 22/2013 issued by Colombia Finance Superintendence, the minimum time of securities available for sale went from one year down to six months

According to regulations by Colombia Finance Superintendence, in the External Circular Letter 050 of November 2012, Banco de Occidente S.A hired an Infovalmer S.A as supplier of prices for valuation, which did not involve any significant impact in the calculation of price valuation of our investments

Investments Reclassification

For any investment to be maintained within any of the classification categories, the respective security or title shall comply with the characteristics or conditions of the type of investments it makes part.

At any time, Colombia Finance Superintendence may require for the Bank to reclassify a security or title, whenever it fails to comply with characteristics of the class where it is intended to be classified to the reclassification is required to obtain a better disclosure of financial situation.

Investment may be reclassified according to the following provisions:

Of investments to maintained until the maturity to marketable investments. There is reason for reclassification when occur any of the circumstances below:

- Significant impairment of issuer's conditions, its parent company, its subsidiary companies, or its relatedcompanies.
- Changes in the regulation preventing the maintenance of investment.
- Processes of merging involving the reclassification or realization of an investment for the purpose to
 maintain the previous position of interest rate risk or otherwise, to complain with credit risk police
 previously set out by the surviving entity.
- Other unforeseeable occurrences, following the authorization by Colombia Finance Superintendence

From investments available for sale to marketable investments or to investments to maintain until the maturity: There is place for reclassification, when:

- 6 months term has been in this classification.
- Investor loses its quality of parent company of controlling company, if this event involves the alienation decision of investment or the main purpose of obtaining profit by the fluctuations at short-term of the price, from that date.
- Significant impairment of issuer's conditions, its parent company, its subsidiary companies, or its related companies.
- Changes in the regulation preventing from investment maintenance.

- Processes of merger involving the reclassification or realization of the investment for the purpose to
 maintain the position previous of the risk of interest rates or become adjusted to credit risk policy,
 previously established by the resulting entity.
- The investment goes from low to minimum marketability or with no any quotation to high or medium marketability.

When investments to maintain until maturity or investments available for sale are reclassified to marketable investments, the standards about valuation of the later are observed, and consequently, the unrealized profit or loss are recognized as revenues or expenses the day of reclassification.

In the events where an investment is reclassified, Colombia Finance Superintendence will be advised the reclassification made no later than within the ten (10) running days following the date of reclassification, indicating the reasons justifying such decision and explaining its effects on the statement of results. The securities or titles reclassified with the purpose of taking part in the marketable investments, cannot reclassified again.

Investment Back Purchase Rights

Corresponding to restricted investments representing collateral guarantee of investment back purchase commitments.

Over these investments, the Bank keeps the economic rights and benefits associated of the security and retain all rights inherent to it, even though transfers the legal ownership when performing repo operation.

These securities will continue valuated to daily value and accounting for in the balance sheet and statement of results according to methodology and procedure applicable to investments classified as marketable, until the maturity and available for sale.

Investments Delivered in Guarantee

Correspond to investments in securities or certificates of debt which are delivered as guarantee to the operations with financial instruments derived, which liquidation may be in cash, as provided in the contract or in the appropriate rules if security negotiation system, of the operation registry system of compensation or liquidation securities.

These securities are daily valued and included in the balance sheet and statement of results according to methodology and procedure applicable to investments classified as available for sale.

Provisions or Loss for Ranking of Credit Risk Securities and/or Titles of not rated Emissions or Provisions

The debt securities or titles not holding an external ranking and the debt securities or titles issued by not ranked entities are ranked and provisioned as follows:

Category A	Risk Normal	Characteristics Meets the agreed terms in the security or title and hold adequate capacity of capital and interest payment.	Provisions No applicable.
В	Acceptable	Corresponds to emissions with uncertainty factors that might affect the capacity to continue to comply properly with the debt services. Likewise, its financial statements and other available information present weaknesses that may affect the financial situation.	The net value cannot be higher than eighty percent (80%) of the acquisition cost, net par value of the amortizations made until the date of valuation.
С	Perceptible	Corresponds to emissions that present high or middle probability of failure to comply with the opportune capital and interest payment. Likely, its financial statements and other available information show deficiencies in the financial	The net value cannot be higher than sixty percent (60%) of the acquisition cost.

D	Significant	situation that compromise investment recuperation. Corresponds to those emissions that present	The net value cannot
D	Significant	failure to pay the agreed terms in the title, as well as its financial statement and other available information present marked deficiencies in their	be higher than forty percent (40%) of the acquisition cost.
		financial situation, so that the probability to recover the investment is highly uncertain.	
E	Irrecoverable	Issuers that according to their financial statements and other available information, the investment is deemed irrecoverable. Likewise, if financial statements are not available with closing date June 30 and December 31 each year	The value of these investments must be fully provisioned.

Securities y/or Titles of Emissions or Issuers holding External Rankings

The debt securities or titles holding one or several rankings issued by entities ranked by external qualifiers recognized by Colombia Finance Superintendence or the debt securities or titles issued by entities ranked by external qualifiers which are qualified by these, cannot be counted for a sum exceeding the following percentages of their net face value of the amortizations performed up to the valorization date.

Long term Ranking	Maximum Value %	Short term Ranking	Maximum Value %
BB+, BB, BB-	Ninety (90)	3	Ninety (90)
B+, B, B-	Seventy (70)	4	Fifty (50)
CCC	Fifty (50)	5 y 6	Zero (0)
DD, EE	Zero (0)	5 y 6	Zero (0)

To determine the provisions over term deposits, the issuer rating is taken.

The provisions of the investments classified to hold up to maturity date, about which a just exchange price is established, correspond to the difference between registered value and fair price.

Overseas Investments

The marketable investments and investments available for sale, represented in securities or bonds of public debt issued abroad, and the securities or bonds of private debt issued abroad by foreigner issuers, shall be valued according to the price determined by supplier of valuation prices appointed as official for the appropriate segment. When there is not in place any valuation methodology for such investments, the entities need to use the generic dirty price BID released by any known platform of information supply at 16:00 h, official Colombian time.

The present value or market value of the securities or bonds denominated in a currency other than the dollars of the United States of North America is converted to such currency based on the conversion rates for currencies published on the day of the appraisal on the website of the European Central Bank. When the currency conversion rates are not on the website of the European Central Bank, the conversion rate in relation to the dollar of the United States of America published by the Central Bank of the concerned country is taken.

(e) Portfolio of Financial Leasing Credits and Operations

It records the loans granted by the Bank under the various authorized modalities. Resources used in granting the loans come from own resources, from the public in the form of deposits and from other external and internal funding sources.

The loans are counted by the value of the payment, except for purchases of portfolio "factoring", which are recorded at cost.

Credit Policies

The Bank policy to grant credit is based in a major way on the analysis of the financial situation of the client, through the study of his financial statements, and cash flows.

The guaranties are requested primarily when operations are long term or when attention will be for an amount greater than the normal according to the characteristics of the client.

Credit Modalities

The structure of credit portfolio includes three (3) forms of credit and leasing operations:

Commercial

They are loans granted to natural or legal persons to develop of organized economic activities, other than those granted in the modality of microcredit.

Consumption

Consumption credits are understood, regardless of their amount, the loans granted to natural persons the purpose of which is to finance the acquisition of consumption goods or the payment of services for not commercial or business goals, other than those granted as microcredit.

Housing

These are the credits that, irrespective of the amount, are given to natural persons, used to the acquisition of new or used housing, or used for individual housing construction. According to the Act 546/1999, these credits are nominated in UVR or in legal tender and covered by first mortgage guarantee over the housing.

The redemption term is between five (5) years, minimum and thirty (30) yeas, maximum term. The credit can be totally or partially prepaid at any time with no any penalty. If partially prepaid, the debtor is entitled to elect if the amount prepaid decreases the installment or rather decrease the term of the obligation. Additionally, these credits have a remuneration rate, which applies over the balance of debt nominated in UVR or in pesos; the interest is collected in arrears and are capitalized; the amount of credit may be up to seventy percent (70%) of real proper value, determined by the purchase value or by the appraisal technically made within the six /6) month before the obtainment of credit. In the credits used to finance social interest housing, the amount of credit may be up to eighty percent (80%) of price of property. The housing funded will be ensured to cover against fir and earthquake risk.

Criteria for Credit Risk Assessment

The Bank permanently values the risk incorporated in credit asset, both at the time the credits are granted, and throughout their life, included the restructuring cases. For such purposes, the entity designed and implemented a CRMS (Credit Risk Management System) comprised by credit risk management policies and procedures, reference models expected loss estimation and quantification, system of provision to cover credit risk and internal process control.

Granting of credits is based on the knowledge of credit subject, its payment capability, and the characteristics of the contract to be entered into, including, inter alia, the conditions of loan, guarantees, source of payment and the macroeconomic conditions the borrower may be subject to.

In the granting process, variables allowing for determining the credit subjects matched to the Bank risk profile have been established for each type of portfolio. Segmentation and discrimination processes of credit portfolios and their potential credit subjects, are used as a basis for qualification, as well as the application of internal statistic models assessing the several different applicant's aspects for credit risk quantification. Methodologies and procedures implemented in to grant the credit allow for monitoring and controlling the credit exposure of the several different portfolios, as well as the aggregate portfolio, thus preventing an excess of credit concentration by debtor, economic sector, economic group, risk factor, etc.

The Bank makes a continued monitoring and qualification of credit operations consistent with the process to grant the credit, based, among other criteria, on the information related to the historical portfolios and credits behavior; debtors' specific characteristics and backing up guarantees, debtor's behavior in other entities, and financial information of prospective borrower allowing for knowing its financial situation; and sector and macroeconomic variables influencing the normal development of such variables.

In the evaluation of territorial public entities, the Bank verifies the compliance with the conditions set forth in laws 358/1997, 550/1999, 617/2000, and 1116/2006.

Assessment and Requalification of the Credit Portfolio

The Bank assesses its credit portfolio risk introducing the corresponding modifications in the respective rankings when there are new analyses or information supporting such changes.

For the proper compliance with this obligation, the Bank considers the debtor's credit history in other entities and particularly if at the time of evaluation the debtor has restructure obligations, according to information from central risk or any other source. The behavior of portfolio of clients is updated in connection with pay downs, writing--off, and the magnitude of the late operations.

The Bank performs the assessment and requalification of the credit portfolio in the following cases:

- When credits are in arrears after being restructure, and in such event the credits are to be reclassified.
- At least during May and November, the results of the evaluation and the reclassification applicable shall be recorded at closing of the subsequent.

Credit Risk Ranking

The Bank qualifies the credit operations based on criteria aforementioned and classifies the operations into any of the credit risk categories below taking into account the following objective minimum conditions. q:

Category	Granting	Commercial Portfolio Granted	Consumption Portfolio Granted
"AA"	New credits with ranking "AA" assigned at the moment of granting.	The credits already granted that are not in arrears more than 29 days default of contractual obligations, i.e. between 0 and 29 days in arrears.	The credits which qualification obtained by applying MRCO qualification methodology established for arrears, by the regulation, is equal to "AA".
"A"	New credits with ranking "A" assigned at the moment of granting.	The credits granted in arrears higher than or equal to 30 days and less than 60 days default of contractual obligations, that is, 30-59 days in arrears.	The credits which qualification obtained by applying MRCO qualification methodology established in the regulations is equal to "A".
"BB"	New credits with ranking "BB" assigned at the moment of granting.	The credits already granted currently in arrears higher than or equal to 90 days of default of contractual obligations, that is, between 60 and 89 days in arrears.	The credits which qualification obtained by applying the MRCO qualification methodology is equal to "BB".
Category	Granting	Commercial Portfolio Granted	Consumption Portfolio Granted
"B"	New credits with ranking "B" assigned at the moment of granting.	The credits already granted in arrears more than or equal to 90 days and less than 120 days default of contractual obligation, that is, between 90 and 119 day in arrears	The credits which qualification obtained by applying MRCO qualification Methodology established by the regulations is equal to "B".

Category	Granting	Commercial Portfolio Granted	Consumption Portfolio Granted
"CC"	New credits with qualification assigned at the time the credits is granted as "CC	The credits already granted in areas for more than or equal to 120 days and less than 150 days of default of contractual obligations, i.e. 120 and 149 days in arrears of contractual obligation	The credits which qualification obtained by applying MRCO qualification methodology established by the regulation, is equal to "CC".
"Default"	In this category will be classified the new credits when the applicant is reported by any entity in Central of Risk CIFIN in qualification D, E or written-off portfolio.	The credits granted showing arrears of more than or equal to 150 days.	Consumption Credits in arrears for more than 90 days.

For homologation purposes, commercial and consumption portfolios risk qualification in the indebtedness reports and in the financial statements, the Bank applies the following table:

Grouped estageny	Report category		
Grouped category	Commercial	Consumption	
		AA	
A	AA	A actual delay between 0- to	
		30 day	
	А	A actual delay more than 30	
В	~	days	
D	BB	BB	
	В	В	
С	CC	CC	
	С	С	
D	D	D	
E	E	E	

When, by virtue of the implementation of reference models adopted by Colombia Finance Superintendence, the Bank qualifies its clients as in default; these clients are homologated as follows:

Grouped Category E = Those clients in default which PDI assigned is equal to one hundred percent (100%).

Grouped Category D = The other clients qualified as in default.

For homologation purposes in consumption portfolio, the current arrears the table above refers to, is understood as the maximum recorded by debtor in the products..

Other criteria considered by the Bank to qualify credit operations are the following: For commercial portfolio, the qualification given at the time when the credit was authorized during the closing months corresponding to the quarter of disbursement of credit, the qualification in the granting process with the own characteristics of each borrower and other factors which may be considered of the higher risk.. For consumption portfolio, the classification given in the granting only at the closing month when the disbursement was made..

Housing portfolio, considering the criterion of age of arrears, is qualified into:

Category	Criteria (No. Of month in arrears)	
"A" Normal Risk	With updated installments or due 2 months	
"B" Acceptable Risk	Overdue more than 2 months and up to 5 months	
"C" Appreciable Risk	Overdue more than 5 months or up to 12 months	
"D" Significant Risk	Overdue more than 12 months and up to 18 months	
"E" Failure of payment	Overdue more than 18 months	

Classification of Mortgage Credit Portfolio

Category "A": Credit with NORMAL risk. The credits classified in this category reflect an appropriate structure and compliance. Financial statements of debtors or the cash-flows of the project, as well as the other credit information indicate proper payment capacity. From the amount and origin of income standpoint for the debtor to comply with the payment obligations.

Category "B": Credit with ACCEPTABLE risk. The credits in this category are properly attended and protected, although there exist some difficulties potentially transiently and permanently affecting debtor's payment capacity or the cash-flows of the Project, in such a way that if not amended, may negatively influence the normal credit collection or contract.

Category "C": Deficient credit with APPRECIABLE risk. In this category the credits or contracts showing insufficiencies of debtor's payment capacity are included, or in the cash flows of project impairing the normal collection of the obligation under the terms agreed upon

Category "D: Bad debts with SIGNIFICANT risk, is that including any of the categories of deficient, and a higher grade, in such a way that the probability of collection is highly difficult. :

Category "E": UNRECOVERABLE credit. This is any credit which collection is considered as impossible at all.

Restructuring Process

Restructured credit means that one which by signing any legal business, aims at modifying the originally agreed conditions in order to allow the debtor to attend appropriately his obligation in connection with the current or potential impairment of its payment capacity. Additionally, restructuring are considered the agreements entered in the context of the Acts 550/1999, 617/2000, and 1116 de 2006 or the additions and substitution thereof, as well as extraordinary restructuring and novations.

Fiscal Restructuring Act 617/2000

In restructuring derived from the subscription of Fiscal and Financial Consolidation Programs under the provisions in Act 617/2000, the Nation issued guarantees to obligations assumed by territorial entities controlled by Colombia Finance Superintendence, provided that the requirements set forth in such Act and agreement are accomplished before June 30, 2001. Such guarantee could be up to forty point zero percent (40.0%) for credits in force on December 31, 1999, and up to one hundred pint point zero percent (100.0%) for the new credits used for fiscal adjustment.

This restructuring featured because they reversed the provisions constituted about the obligation subject matter of restructuring in the portion backed up by the Nation, while the portion of obligation subject matter of restructuration were not backed up by the Nation, maintained the qualification they had as of June 30/2001

Should restructuring agreement is accomplished; the debtor is qualified in the category held before restructuring or in any of higher risk.

For qualification improvement purposes, the qualification after the corresponding restructuring, the terms of the agreement are to be currently accomplished.

In the event of default of agreement by the territorial public entity, the debt existing as of the date of default which is not supported by Nation guarantee, it will qualify in "E" risk category.

Extraordinary Restructurings

For structuring made as from the date the External Circular Letter 030/1999 takes force, issued of the Colombia Finance Superintendence, and up to December 31, 1999, the Bank cold reverse provisions provided that restricting agreement would allow to qualify the debtor in "A", or otherwise, at least two installments had been made or a payment to capital had been made and a certification of compliance had been obtained from the Management Covenant and debtor's payment capacity, in line with the terms of Agreement

Restructuring Agreements

For restructured credits until the validity of Act 550/1999, when beginning restructuring negotiation, the Bank suspended the accrual of interest over the credit prevailing and maintained the qualification they had as if the date of negotiation. Notwithstanding, if the client was qualified in "A" risk category, it was reclassified at least to "B" category and a provision equivalent to one hundred point zero percent (100.0%) was constituted from the accounts receivable.

In the event of any failure of negotiation, the credits were qualified in "E" category uncollectible credit.

When any client is admitted to the restructuring process under the terms of Act 1116/2006, The Bank suspends the accrual of returns and qualifies the client in any risk category consistent with the actual situation. If client's situation impairs or it is assumed that the ongoing agreement fails to meet Bank's expectations, the qualification is reviewed, and the client reclassified in the appropriate risk category. If an agreement is not reached, or judicial liquidation is declared, the client is classified as in default.

Especial Criteria to Qualify Restructured Credits

The credits restructured can retain the prior qualification provided that the restructuring agreement involves any improvement of debtor's payment capacity and/or of the probability of default. If restructuring provides grace period to pay the capital, only such qualification is maintained when those periods will not exceed one (1) year term as from the execution of the agreement.

The credits may enhance qualification of otherwise modify its default condition, after restructuring; only when debtor documents a behavior of regular and effective payment of capital consistent with a normal credit behavior, provided however that its payment capacity is maintained or improved.

(f) Write-off of Loans and Financial Leasing Operations

Credit portfolio, in the opinion of the Administration unrecoverable or remote or uncertain retrieval, and they are one hundred percent (100%) provisioned, is susceptible of punishment following unsuccessfully attempting collection actions, in accordance with the concepts issued by the collection lawyers and bank manager lawyers.

Punishment does neither relieve the officers of the liability for credit approval and management, nor releases them form the obligation to pursuing collections activities.

The Board of Directors is the sole body competent to approve the writing-off operations considered unrecoverable.

(g) Provision for Credit Portfolio, Account Receivable and Financial Leasing Operations

The Bank to cover the credit risk is based on system of provisions, calculated over the outstanding balance by the application of reference models of Commercial Portfolio (MRC) and consumption portfolio (MRCO). For he credits under modalities of housing portfolio, the provision is determined in function of the client's delay.

Commercial and Consumption Portfolio

The Bank applies the methodology of calculation of provisions in cumulative or de-cumulative phase based on the monthly assessment of the behavior of deterioration, efficiency, stability and growth indicators, described below, provident that they are accomplished during three consecutive months:

Assessment	Indicator	Cumulative Stage	De-cumulative Stage
Impairment	Actual semester variations of individual provisions of total portfolio B, C, D y E	< 9%	> = 9%
Efficiency	Quarterly accumulate of net provisions from recoveries as percentage of accumulate income for portfolio and leasing.	< 17%	> = 17%
Stability	Quarterly cumulated of net provisions of recoveries from portfolio as percentage of quarterly accumulated of adjusted gross financial margin.	> 0 y < 42%	< 0 or > = 42%
Growth	Annual actual growth rate of gross portfolio.	> = 23%	< 23%

As from the accounting closing Mayo de 2011, the changes for calculation of these indicators were implanted, according to the provisions in the External Circular Letter 017 of May 4/2011 including the item 1.3.4.1 of Chapter II in Circular Letter 100/1995. Above includes deflation of Impairment Indicators (real quarterly variation of individual provisions of total Portfolio B, C, D and E) and Growth (real annual growth rate of gross portfolio). Additionally, the interest income of portfolio accrued during the quarter the sub-items 410241, 410242 and 410243 were discounted from the indicator calculation (consumption default interest)

With the indicators detailed above, the individual provision of portfolio was calculated as the summation of the Pro-cyclic Component and the individual Contra-cyclic component

Individual Procyclic Component (IPC): corresponds to the portion of credit portfolio individual provision reflecting credit risk of each debtor, in the present. IPC is the expected loss calculated using Matrix A.

Contracyclic Individual Component (CIC): corresponds to the portion of credit portfolio individual provision reflecting the possible changes in credit risk of debtors where impairment of such assets increases. Such portion is constituted in order to reduce the impact on statement of results when such situation occurs. CIC corresponds to the higher value between CIC of the precedent month affected by the exposure, and the difference between the loss expected of matrices B and A of the month when evaluation is made.

Expected loss estimation (provisions) results from the application of the formula below:

Expected Loss = IPC + CIC Where

$$IPC = PI_{MatrixA} * PDI * EDI$$

$$CIC = \max A \ (CIC_{i,t,-1} * \left(\frac{EDI_{i,t}}{EDI_{i,t-1}}\right); \ (PE_B - PE_A)_{i,t}$$

The segmentation processes and credit portfolio discrimination and of their potential credit subjects, are used as the basis for estimation of expected loss in the Reference Model of Commercial Portfolio (MRC) based on differentiated tracking by the asset level of debtors under the following criteria:

Portfolios Big-sized Companies Medium-Sized Companies Small-Sized Companies Natural Persons **Concept** More than 15.000 MMLSP of Asset Between 5.000 and 15.000 MMLSP of Asset Less than 5.000 MMLSP of Asset Natural Persons which are debtors of commercial credit The Reference Model of Consumption Portfolio (MRCO) is based on segments differentiated according to the products and the credit granting establishments, in order to preserve the particularities of market niches and the products granted.

- General Automobiles: Credits granted to purchase automobile.
- General Others: Credits granted to purchase consumption goods other than automobile. In this segment credit cards are not included.
- Credit Card: Rotatory credit to purchase consumption goods used via a plastic card

For portfolio follow-up and qualification, the Bank applies the reference models as defined by Colombia Finance Superintendence. For Commercial portfolio, in the qualification process, a methodology of qualification is used for the portfolio non evaluated on an individual basis, based in classification models of clients considering the probability of default, adjusted with macroeconomic and sector factors. This methodology is implemented since December 2010

Expected loss estimation results from the application of the formula below:

Expected Loss (EL) = [Probability of default)] x [Asset exposure at the time of default] x [Loss due to default]

a. Probability of Default

It corresponds to the probability that within twelve (12) months span period, the debtors will incur in default.

The probability of default was defined based on the following matrices established by Colombia Finance Superintendence:

Qualifc.	Big Company		Medium Company		Small Company		Natural Persons	
	Matrix A	Matrix B	Matrix A	Matrix B	Matrix A	Matrix B	Matrix A	Matrix B
AA	1.53%	2.19%	1.51%	4.19%	4.18%	7.52%	5.27%	8.22%
А	2.24%	3.54%	2.40%	6.32%	5.30%	8.64%	6.39%	9.41%
BB	9.55%	14.13%	11.65%	18.49%	18.56%	20.26%	18.72%	22.36%
В	12.24%	15.22%	14.64%	21.45%	22.73%	24.15%	22.00%	25.81%
CC	19.77%	23.35%	23.09%	26.70%	32.50%	33.57%	32.21%	37.01%
Default	100,00%	100,00%	100,00%	100,00%	100,00%	100,00%	100,00%	100,00%

Commercial Portfolio

Consumption Portfolio

		Matrix A		Matrix B			
Qualifc.	General – Auto motors	General – Other	Credit Cards	General – Auto motors	General – Other	Credit Cards	
AA	0,97%	2,10%	1,58%	2,75%	3,88%	3,36%	
A	3,12%	3,88%	5,35%	4,91%	5,67%	7,13%	
BB	7,48%	12,68%	9,53%	16,53%	21,72%	18,57%	
В	15,76%	14,16%	14,17%	24,80%	23,20%	23,21%	
CC	31,01%	22,57%	17,06%	44,84%	36,40%	30,89%	
Default	100,00%	100,00%	100,00%	100,00%	100,00%	100,00%	

This way for each debtor, commercial and consumption segment, the probability to migrate between its current qualification and the default qualification in the coming twelve (12) months is obtained, according to the cycle of credit risk general behavior.

b. Loss due to default (PDD)

It is defined as the economic impairment incurred by the Bank in the event that any default situation will occur. PDD for debtors qualified in default category will involve a gradual increase according to the days elapsed after classification in such category. The guarantees backing up the operation are necessary to calculate the expected loss in the event failure to pay, and hence, to determine the level of provisions.

The Bank considers as appropriate guarantees those assurances duly executed having a value determined based on technical and objective criteria offering a legally efficacious of the payment of the obligation supported and which possibility of compliance is reasonably adequate.

To evaluate the support offered and the possibility of compliance of each guarantee, the Bank considers the following factors: Nature, value, coverage and liquidity of guarantees, as well as the potential cost of compliance and legal requirements necessary make them enforceable.

PDD by type of guarantee is the following:

Type of Guarantee	P.D.D.	Days after default	New PDD	Days after default	New PDD
Non-admissible Guarantee	55%	270	70%	540	100%
Subordinate Credits	75%	270	90%	540	100%
Financial Collateral admissible	0 – 12%	-	-	-	-
Commercial and Residential Real Estate	40%	540	70%	1.080	100%
Goods given in Real Estate Leasing	35%	540	70%	1.080	100%
Goods given in leasing other than real estate leasing	45%	360	80%	720	100%
Other collaterals	50%	360	80%	720	100%
Collection Rights	45%	360	80%	720	100%
With no guarantee	55%	210	80%	420	100%

Commercial Portfolio:

Consumption Portfolio

Type of Guarantee	P.D.D.	Days after default	New PDD	Days after default	New PDD
Non-admissible guarantee	60%	210	70%	420	100%
Admissible financial collateral	0-12%	-	-	-	-
Commercial and residential real estate property	40%	360	70%	720	100%
Goods given in real estate property leasing	35%	360	70%	720	100%
Goods given in leasing different from real estate leasing	45%	270	70%	540	100%
Other collaterals	50%	270	70%	540	100%
Collection rights	45%	360	80%	720	100%
With no guarantee	75%	30	85%	90	100%

To homologate the several different guarantees given in the credit contracts with the segments above listed, the Bank classifies within each group of guaranties the following:

- 1. Inadmissible guarantee: As such are included, among other, the joint debtors, endorsers, and warrant guarantee.
- 2. Admissible Financial Collateral: Includes the guarantees below:

- Collateral security deposit: This guarantee implies zero percent (0%) PDD
- Stand By Letters considered appropriate guarantees, zero percent PDD .
- Credit insurance: This guarantee has twelve percent (12%) PDD
- Sovereign Guarantee of the Nation (Act 617 / 2000): This guarantee has zero percent (0%) PDD.
- Guarantees issued by Guarantee Funds: This guarantee has twelve percent (12% PDD
- Pledge on securities issued by financial institutions: This guarantee has twelve percent (12%) PDD
- 3. Collection rights: Represented by:
 - Irrevocable Mercantile Fiducias of guarantee.
 - Pledging of income of territorial and decentralized entities of any order.
- 4. Real Estates and residential property: Classified as such the following guarantees:
 - Mortgage Fiducias
 - Real estate Guarantees.
- 5. Goods given in Leasing: the goods given in the following leasing agreements are classified in this category:
 - Real Estate Leasing.
 - Housing Leasing .
- 6. Goods delivered in leasing different from real estate. The goods given in the following leasing agreements are included in this category:
 - Leasing of machinery and equipment.
 - Leasing of vehicles.
 - Leasing of furniture and fixture.
 - · Leasing ships, trains and aircraft.
 - Leasing of computing equipment.
 - Leasing livestock.
 - Leasing of software.
- 7. Other collaterals: The following guarantees are included in this category:
 - Pledge over processed inventory.
 - Pledge over supplies basic goods.
 - Pledge over equipment and vehicles.
 - Bonds of pledging.
- 8. Without guarantee: The Bank classifies within this category all guarantees not included in the items above and all obligations with no any guarantee.

This way, for each debtor a different PDD is obtained according to the type of guarantee backing up the operation.

Given that guarantees constitute an important factor in the calculation of the expected loss, the policies and criteria of the Bank applied to them are described below:

Politic of Guarantees

- The guarantee is a legal mechanism used to back up the obligations assumed by the clients to the Bank.
- When credits are given, the approving entities condition the delivery of money to the compliance of some conditions, among which, the constitution and delivery of guarantees.

- The purpose of guarantees is to back up and ensure the compliance with the obligation (capital plus interest, fees and other charges) in the event of any contingency or default.
- There exist two types of appropriate or non-appropriate guarantees. Appropriate guarantees are those ones duly executed with a value established based on the technical and objective criteria offering and efficacious legal support of the compliance with the obligation guaranteed, giving to the Bank a preferred or best right to obtain the payment of the obligation the possibility of which is reasonably sufficient.
- The credit operations approved supported by any appropriate guarantee, care not susceptible of counting for or disbursing unless the guarantee has been duly constituted and legally executed, unless an explicit authorization by the approving entity.
- The guarantees will be chosen in accordance to its liquidity, that is, the facility to perform the goods involved. The evaluation of guarantees must be based on technical appraisals made by expert professionals.

c. The value exposed of the asset

In the commercial portfolio and consumption portfolio, it is understood as exposed value of the assed the outstanding balance of capital and interest and other receivables.

As of December 31. 2012, in compliance with the provisions in the External Circular Letter 026 / 2012, the Bank made an additional individual provision over the portfolio of consumption equivalent to the procyclic individual component of 0.5% over the outstanding capital of each consumption credit of the reference month multiplied by the corresponding PDD correspondent.

Housing Portfolio

General Provision

Corresponding at least to one percent (1%) over the total credit gross portfolio to the housing modality.

The Bank maintains at any time, provisions no less than those percentages below indicated over the outstanding balance

Category	Capital % Potion Backed up	Capital % Portion non-backed up	Interest and other concepts
A- Normal	1	1	1
B- Acceptable	3.2	100	100
C- Appreciable	10	100	100
D- Significant	20	100	100
E- Uncollectible	30	100	100

For Housing Portfolio, if during two (2) consecutive years the credit remain in the category "E", the percent of provision over the guaranteed portion increases sixty point zero percent (60.0%). Should one additional year elapses under these conditions, the percent of provision over the guaranteed portion increases to one hundred percent (100.0%).

Effect of the appropriate guarantees over the constitution of individual provisions

For the purposes of individual provisions constitutions, the guarantees only over the capital of credits. Consequently, the outstanding balances to be amortized of the credits covered by securities holding the character of appropriate in the percentage corresponding by the application of such percentage:

• In dealing with housing credit in the portion not covered by guarantee, to the difference between the value of the outstanding balance and one hundred percent (100%) of the amount backed up. For the backed up portion at one hundred percent (100%) of the outstanding balance backed up

In dealing with microcredit, to the difference between the amount of outstanding balance and the seventy
percent (70%) of the value of guarantee. In these cases, depending on the nature of guarantee and the
time of default of the respective credit, for the constitution of portions only the percentages of total value
of guarantee indicated in the following charts are considered:

Non-mortgage Guarantee					
Time in Default	Percentage of coverage				
0 to 12 months	70%				
More than 12 months to 24 months	50%				
More than 24 months	0%				

Mortgage or Fiducia Appropriate Guarantee					
Time in default	Percentage of coverage				
0 to 18 months	70%				
More than 18 month to 24 months	50%				
More than 24 month to 30 month	30%				
Mora than de 30 months to 36 month	15%				
More than 36 months	0%				

Lining up Rules

Bank applies lining up rules of debtor qualifications according to the following criteria:

- a. Following the constitution of provisions and qualification homologation, monthly and for each debtor, the Bank performs the internal lining up, and for such purpose it is carried to the higher risk category the credits of the same modality granted to debtor.
- b. According to the relevant legal provisions, the Bank is under the obligation to consolidate financial statements; it assigns equal qualification to the credits of the same modality granted to a debtor.

(h) Acceptances, Spot Operations and Derivatives

Register the value of bank acceptances created by Bank on account of its clients and those ones created on account by its correspondents. In the same way, the bank registers spot operations and contracts entered by the Bank, of the operation with derivatives, such as forward, carrousel, futures, swaps and options

Bank Acceptances

Bank acceptances have a maturity term up to one (1) year and only originated from import and export of goods or sale/purchase of movable goods in the domestic market.

At the time of acceptance of letters, its value is simultaneously accounted for in the asset and in the liabilities, as "bank acceptance in term," and if at the maturity they are not submitted to be collected, they are ranked under the title "bank acceptances after the term". If when payment is made, they have not been covered by the purchaser of goods, they will be reclassified to the account of loans "bank covered acceptances".

After maturity date, bank acceptances are subject to the cash position established to exigibilities at sight and before 30 days.

Spot Operations

Include the operations recorded with a compensation term equal to the date of registry of the operation or up to 3 business days from the day following the operation was made.

Financial assets acquired in spot operations are booked in the date of compliance or liquidation rather than in the negotiation date, unless these two date are coincident. Without prejudice of the foregoing, the changes of market value of the documents sold must appear in the statement of results as from the date of negotiation, as applicable.

Under the method of liquidation date, the seller records financial asset in its balance sheet until financial asset, a right to receive the cash derived from the transaction and an obligation to deliver the asset negotiated. The latter is valued at market price according to regulations prevailing for such investments and the variance of valuation of such obligation recorded in statement of results.

On the other hand, purchaser of asset does not records financial asset until the delivery thereof, but a right to receive asset is accounted for, which will be valued at market price, and an obligation to deliver the cash agreed on in the operation.

When operation is actually made, purchaser and seller of asset will revert both the right and the obligation recorded since the time the negotiation was made.

Derivative Financial Instruments

A derivative financial instrument allows for the administration of one or more risks associated to underlying risk and compiles with any of the conditions below:

- Requires no a net initial investment.
- Requires a net initial investment lower to that necessary to purchase instruments providing the same expected payment as a response to the changes of market factors.

• Forward Operations

A 'forward' is a derivative formalized by an agreement between two parties, made to the measure of the needs, to purchase/sell any specific amount of a given subjacent at any future date, stating, in the date of execution, the basic conditions of derivative financial instrument, between the parties, mainly the price, the delivery date of underlying and the modality of delivery. The assessment of instrument in the maturity date may be made by physical delivery of the underlying or by liquidation of differences, depending on the underlying and the modality of delivery agreed on, this latter susceptible of modification by mutual agreement between the parties during instrument term.

Options

An "option" is a contract giving the holder an option or the right, although this does not imply the obligation of purchase or sale a specific amount of an asset at any price and at any determined date or during any determined time. Such contract undertakes the signatory to sale or purchase the asset in the date when the "option" will be exercised by the holder according to the conditions related to quantity, quality, and price determined for such purpose in the contract.

Swaps

A swap operation, or financial swap is a contract entered into between two parties whereby the contracting parties Exchange a series of cash flows, calculated according to some conditions contractually agreed on which must be compensated on the specific dates at the agreed on at the beginning of the operation.

The purpose of this type of operations is to reduce the risks generated by the variations of exchange and interest rates. In general, the swaps are contracts aimed at covering those long-term operations involving a residual flow.

Swap operations may be about interest rate, or contracts where cash flows paid by both two parties are nominated in the same currency, and swaps of Exchange type, or foreign currency where the flows of the operation are nominated in different currencies.

There exist two types of interest rate swaps: Fixed rate by variable rate, and variable rate by variable rate

The Interest Rate swap (IRS) is a an agreement between two parties needing to Exchange the interest derived from the payment or collection of future flows existing in different modalities of interest rate. In this type of swap, there is no transfer of principal and is made in the same currency.

The Cross Currency Swap (CCS) is a contract between two parties needing to Exchange principals, which are nominated in different currencies, for a specific time period. During the time of contract, each of the parties assume the interest generated by the principal received in the swap or Exchange. On the amortization dates and upon the expiry of contract, the principals are exchange at the original type of currency of every party, and the spot rate of the beginning of the operation is used.

There exist three swaps on the currencies: Fixed-Contra-fixed Swap of foreign currency, variable contra-variable swap of foreign currency and swaps of fixed-contra-variable foreign currency

Futures

A Future is a standardized agreement about its compliance date, size or par value, characteristics of the respective underlying, price and delivery conditions (in king or in cash). This future is negotiated in a Stock Exchange with counterparty Central Risk Chamber, by virtue of which two parties become obliged to purchase/sell an underlying in any future date (expiry date) at a price agreed on the date of execution of agreement.

Futures may be accomplished by cash liquidation, by means of opposite operation before expiry date, by physical delivery of product or by making liquidation against an index.

Accounting and valuation of Derivatives Financial Instruments:

Financial instruments derivatives can be negotiated for any of the purposes below:

- Coverage of risks from other positions,
- Speculation, attempting to obtain profit, or
- By doing market arbitration.

Accounting of the financial instruments derivatives is dependent on its negotiation purpose

Financial Instruments Derivatives with Speculation Purposes

These operations are included in the balance sheet, since the date of execution of the fair price of exchange. When in the initial date the value of contracts is zero (0), i.e., neither payments are made nor physical delivery between the parties, the statement of results remains unchanged. In the subsequent valuations, the variations in the fair price of exchange are recorded in statement of results.

In the date of assessment of financial instruments derivatives the balances corresponding to account of the balance sheet are paid out and any difference is charged as a profit or loss in the respective account the statement of results, as applicable. Should the accumulate balance of financial instrument derivative on such date is positive, an income is recorded, and if negative, an expenditure is recorded. This procedures is carried out in and independent manner, instrument by instrument, each time there are liquidated.

The valuation of financial derivative instruments and of the structured products shall be made on a daily basis at fair exchange price. The value or fair price of exchange is that whereby any buyer and seller are ready to transact the appropriate financial instrument or structured product, according to the specific characteristics of the instrument or product and under the conditions prevailing in the market at the date of negotiation. Such conditions will be given by the valuation information and/or the price of valuation given by authorized suppliers of price for valuation.

Type of Operation

Valuation and Accounting

Forward Securities on In the forward of purchase over securities, the right is calculated by valuing the security at the market price and the obligation obtaining the present value of the purchase amount agreed upon.

In the event of forwards of sale over securities the right is calculated obtaining the present value of the sale amount agreed and the obligation valuing the security at market price.

Type of Operation	Valuation and Accounting
Forward on foreign currency	Methodology of valuation for forward and spot operations over foreign currency used by the Bank, is made by bringing to present value the flows, (future obligations and rights involved in the operation; the more usual is that one of these two flows is given in US Dollars, and the other one in Colombia Pesos. Each flow is brought to present value using market discount rates in dollar and Colombian Pesos for the remaining term in each operation. These present values are computed using the continuous composed rates. Once present values of the flows are obtained, they are re-expressed in Colombian pesos using the Market Representative Rate calculated and certified by Colombia Finance Superintendence. The interests used are those of the market based on mean devaluations of Colombian Market.
Options	The determination of option market value in currency made by the Bang, it is estimated using a methodology developed by Black and Scholes.
	The initial record corresponds to the premium actually paid and the variations in the exchange fair price in respect of the initial actually paid are accounted for in the statement of results. The rights and obligations are recorded in the contingent accounts.
	When the Bank purchase an option, either "call" or "put", the accounting records, both of the premium paid and its daily variances at Exchange fair price is made in the Asset.
	When the Bank sells an option, the accounting record of the premium received and the records of daily variations at Exchange fair price are recorded in the Liabilities.
	In the date the contract is finishes, the balances corresponding to value of right and that of the obligation are paid out, and any difference ins charged as profit of loss in the valuation of derivatives
Futures	In this type of derivatives, there is daily assessment of profit and loss. The Chamber of Counterpart Central Risk "CCCR"" communicates, in a daily basis, the result of participant compensation and proceeds to debit or credit the loss and profit made.
	For the event of futures of notional bond, if the Bank shows short position, it notices the "CCCR" the security intended to be used to comply with its obligation, according the specifications of the deliverables basket and the transfer of such securities is made through the deposits of securities (DCV and/or DECEVAL) who will confirm to "CCCR" the transfer of such securities.
	For the event of futures of dollar/peso exchange rate at the term of the contract, the assessment is made against the underlying price (MRR) published the last day of negotiation.
	The value of the obligation to be recorded by the seller in its bank (right for buyer), in Colombian pesos, corresponds to the price of each unit of contract of futures reported on the date of valuation, by Stock Exchange by the number of contracts, and by the nominal value of each contract. On the other hand, the value of the right to be recorded, the seller in its balance sheet (obligation for purchaser), in Colombian pesos, correspond to the price of each unit fixed in the future contract, multiplied by the number of contracts and by the nominal value of each contract.
	The Novated Forwards consist of financial instruments derivatives, negotiated in the counter market and which counterparts, by mutual agreement, make the decision to carry it to a counterpart central risk chamber for its compensation and liquidation; this agreement is governed by the frame contract executed between the initial counterparts until the day when the counterpart central risk chamber is

Type of Operation

Valuation and Accounting

interposed as counterpart of the operation. From that moment on, the rules of the chamber will apply and therefore, the frame contract will cease to be valid previously executed between the initial counterparts of such financial instrument. Likewise, the respective Counterpart Central Risk Chamber must ensure to Colombian Finance Superintendence, the Access to the information of those operations required by the Superintendence.

The accrued balance existing in the balance sheet until the day when the counterpart central risk chamber effectively accepts the operation, this same day is carried to an payable or a receivable account, as applicable, in the name of such chamber, Such account is cancelled with rules of the respective Counterpart Central Risk Chamber.

Swaps The valuation of swap consists of bringing to present value (disconnection) each one of the future flows and turn them into the currency base of the accounting. To carry out the process of valuation of swap, the Bank updates the market information (curves of interest rate and exchange rate) and according to the specific characteristics of each operation, breaks down the swap into future cash flows and calculates the total flow in every date of compliance. The summation of presents values of flows received is accounted of as a right and the summation of the series of flows delivered are accounted for as an obligation.

(i) Realizable, Received in Payment and Delivered Back Asset

Corresponded to goods received in payment of credit obligations unpaid by clients recorded by its commercial value supported on an appraisal of recognized technical value. When the difference between final value and the credit paid is higher, such difference is recorded as an account payable.

Valuations of immovable property received in payment, are accounted for in the memorandum accounts

When the good received in dation of payment is not in marketable conditions, its cost is increased with the necessary expenses incurred to render salable to property.

The goods delivered back from financial leasing operations due to default of the contract by the lease, or due to refraining from exercising purchase option, the good recorded at the cost, corresponding to the balance receivable from the leasing contract.

Valuation on goods delivered back, movable and immovable, they are recorded in the memorandum account.

(j) Provision of Goods Received in Payment, Goods Delivered Back. Goods Returned and Unused in the Business Purpose.

Immovable Property

A provision is made in monthly aliquots within the tax year following the receipt of the property, equivalent to thirty percent (30%) of acquisition cost, and increased in monthly aliquots within the second year by thirty percent (30%) additional until reaching sixty percent (60%). Upon the completion of legal term to the sale, and the extension has not been authorized, the provisions is increased to eighty percent (80%), unless extension is obtained, in such event, the twenty percent (20%) may be made within the term of the extension.

When acquisition cost of the immovable property is lower than the value of the debit recorded in the balance sheet, the difference is immediately recognized in the statement of results.

When the commercial value of the immovable property is lower than the booked value of the asset received in payment, a provision for the difference is accounted for.

Movable Property

For movable property, a provision equivalent to thirty five zero percent (35.0%) of the acquisition cost of the property received in payment is made within the following year the property is received, and increased in the second year by thirty five zero percent (35.0%) until reaching seventy zero percent (70%) of the value booked of the property received in payment before provisions. Upon the completion of the legal terms to sell the asset, without any extension is obtained, the provisions will be one hundred zero percent (100.0%) of the value of property before provision, unless an extension is obtained, and in such event the additional thirty Zero percent (30.0%) may be made during the extension.

Without prejudice of the provisions aforementioned, the movable goods received in payment corresponding to investment papers are value by applying criteria that for such purpose, are provided in chapter I of the Accounting and Financing Basic Circular Letter, taking into account its classification as marketable investments, available for sale of to be maintained up to the maturity.

The provisions made over property received in payment or property delivered back from leasing operations, may be reversed they are spot sold, if those goods are placed in portfolio or in financial leasing operations, the profit derived as a result of the transfer of asset to the account portfolio of credit and financial leasing operations, shall be deferred in the term where operation was agreed on.

Regulations about Legal Term for Sale

The goods received in payment shall be sold within two years following the date of acquisition; they may, however, accounted for as fixed asset, when they are necessary in the ordinary line of business and the limits of investment of asset are accomplished.

It is possible to apply for Colombia Finance Superintendence to extend such term of sale, and such application may be submitted in any case properly in advance to the legal expiry term set forth.

In the respective application, it is necessary to demonstrate that, notwithstanding. The procedures of management for the alienation have been flowed, it has not been possible to obtain the sale. In any case, the extension of term cannot exceeded, two years, as from the date of maturity of their initial legal term, and during such period it is necessary to continue with the tasks aimed at the sale of these unproductive assets.

(k) Property and Equipment

Records tangible asset acquired, constructed or under import process, use in a permanent manner in the development of the line of business and the useful life of which is more than one (1) year. This includes cost and indirect expenses caused until the time the asset is under use conditions.

Additions, improvements, and extraordinary repairs are significantly increasing useful life of assets, are booked and additional value and the expenses related to maintenance and repairing made to maintain such assets are included in debited to expenses as they are caused.

Depreciation is recorded using straight-line method y according to estimate number of useful life years of the assets. Annual depreciation rates of each item of asset are the following:

-	Buildings	5%
-	Office equipment, furniture and fixture	10%
-	Computing Equipment	20%
-	Vehicle	20%

The property and equipment are recorded at cost price, which was re-expressed as a result of the inflation up to December 31, 2000.

Individual provisions on the property and equipment which net vale is higher than the commercial value determined by technical appraisal shall be recorded, and when the net value is lower than the commercial value, such difference is recorded as valuations of asset in the patrimony.

(I) Asset given in Operative Leasing

Include the cost of goods given in operative leasing delivered by the entity to be used by the user following the respective agreement.

Where in contracts of operative leasing it is provided that together with the payment of rent ninety percent (90%) more the value of good is amortized, depreciation of such goods will be made during the term of the agreement and using the methodology of financial depreciation according to contractual conditions.

The goods given in operative leasing are recorded at cost and disbursement on account of improvement and repairs to increase their efficiency and useful-life of that of capitalized asset. The expenditures for maintenance and repairs are accounted for as expense of the operational period where expenses are made.

Depreciation of goods given in operative leasing, is made in the time resulting lower between useful-life of the good and the leasing contract term.

Over the value of goods given in leasing a general 1% provision is made, without exceeding the accrued depreciation amount one hundred percent of the goods given in operative leasing.

(m) Branch Offices and Agencies

Accounts for the transactions of the operations made between Main Office and the Branch Offices, as well as those made between them and the Agencies.

Balances are daily reconciled and the pending items resulting are regularized during a term no longer than thirty (30) calendar days.

At the accounting closing net balances are reclassified, to reflect the accounts from branch offices and agencies, to asset or liabilities accounts and the respective income and expenses are recognized.

(n) Prepaid Expenses and Deferred Charges

Prepaid expenses correspond to expenditures incurred by the Bank in the activity development which benefit or service is received during several periods; they may be recoverable and involve the successive supply of services to be received.

Deferred charges correspond to costs or expenses that benefit future periods and are not susceptible of recovery. Amortization is recognized from the day they contribute to produce income.

Causation or Amortization is made as indicated below:

Prepaid Expenses

- Interest during prepaid period.
- Insurance during policy term
- The other prepaid expenses during the period the services are received.

Deferred Charges

- Organization and preoperational expenses during a period no longer than two (2) years.
- Restructuring during a time period no longer than two (2) years.
- Studies and project, a time period no longer than two (2) years.
- Computing software during a time period no longer than two (3) yeas
- Stationery according to actual consumption
- Improvements to property leased during the shorter period between the term of the respective lease agreement, overlooking the extensions, and the probable useful-life of the property.
- Deferred income tax "debit" for temporary differences at the time the legal and regulatory requirements are compiled as provided in the tax regulations.
- Patrimony tax during a 4-year time period
- Real Estate Tax during 1-year time period
- Contributions and affiliations during the prepaid time period.
- The other concepts are amortized during the estimate period to recover the expenditure or the obtainment of the expected benefits

(o) Goods to be placed in Leasing Agreements

The new goods acquired by Company which contract has not started due to any pending legal requirements are entered in this accounting item, and those goods under in operative leasing delivered back by lease are also entered in this item. The devolution of those goods shall be accounted for by its book cost (cost less accrued depreciation) it is not subject to depreciation; provision is made according to the guidelines in Chapter III of Circular Letter 100/1999 (See Note 2, letter j - Marketable Goods Received in Payment Provision, and delivered back goods).

(p) Intangible Goods

Under Resolution 0828, of May 19/2006, Colombia Finance Superintendence authorized the take-over of Banco Unión Colombiano S.A. The mercantile credit resulting from the difference between the value paid and net patrimony as of the date of the take-over, of Banco Union Colombiano, is redeemed by exponential system in 237 month, the difference between 20-year term and the time already redeemed according to provisions in the External Circular Letter N° 034/2006 of Colombia Finance Superintendence . In any case, the Bank may voluntarily elect a shorter period.

At present, the Bank values at market prices the line of business associated to mercantile credit, which are fully determined and identified within the the entity acquired since the zero time of the acquisition, to determine if there is or not due to impairment of value. The valuation is made by using the method of flow of profit generated by each line of business identified as generator independent from cash.

In the event that it is determined that business lines have resulted in loss for the impairment of value, such loss shall be immediately recognize in the statement of results as an amortization of mercantile credit associated to the same. This means that in no any event, the deferral was allowed. In the same way, if subsequently the situation becomes contrary, the loss recorded may not be invested, nor also in the balance of credit, the mercantile credit acquired may be increased

Similarly, if any of the business lines is known, more future benefits are no longer generated, the entity must immediately proceed to the amortization of mercantile credit assigned to such line of business, against the statement of results.

Rights in Trust

Registers the rights generated by virtue of execution of mercantile trust contract giving to the settlor or beneficiary the possibility to exercise the rights according to the constitutive act or law.

The transfer of one or more goods made by the settlor to the trustee shall be made, for accounting purposes, by its adjusted cost, so that the delivery itself does not involve the obtainment of profits to the constituent and the profit will only involve incidence on the results when the good or goods subject matter of trust when "actually" it is sold the third parties.

(q) Valuations

- Valuations of investment available for sale in certificates of participation are booked based on issuer's patrimonial variances.
- Valuations of real estate property are determined by comparing the net cost to the value of commercial
 appraisals made recognized and independent persons or firms. If any devaluation will occur, considering
 the Standard of reasonable prudence, for each real estate property, a provision is made.
- Valuation of art and culture goods is recorded taking into consideration conservation status of the works, originality, size, technique and quotation of similar works.

Asset Valuation and Devaluations

Valuation of action making part of patrimony, include:

- 1. Commercial technical appraisals made by specialized firms, versus book net value of property and equipment and goods given in operative leasing of Bank.
- 2. Commercial value of available investment for sale in participative securities versus its net book cost.

For investment quoted in stock exchange, such surpluses are determined based on the market value or in default thereof, with their intrinsic value, as determined over financial statements up six month before.

In the event of impairment of value for investments available for sale, participative securities and property and equipment by real property, in keeping with prudence standard, for each good, individually, the value of valuation is reversed, if available and provision is constituted.

Over goods received in payment and delivered back, valuations are not recorded

(r) Prepaid Income and Deferred Liabilities

This item includes deferred and prepaid income received by the Bank during operational activity, which are amortized during the operational period when services are actually supplied or caused.

(s) Estimate Liabilities and Provisions

The Bank records Provisions to cover estimate liabilities, taking into account that:

- There exists an acquired right, and as a result, an obligation assumed.
- · The right is payable or probably, and
- Provision is justifiable, quantifiable and verifiable.

In the same way, this item includes the estimated valued for tax, contributions and affiliations concepts.

(t) Retirement Pensions

The Bank has currently the actuarial calculation totally amortized, that is, it is maintained updated on a semiannually basis and totally amortized during the respective half-year operational period.

Retirement pension payments are charged against the provision made.

(u) Legal Reserve

According to Decree 663 of April 2/1993, the Legal Reserve of credit entities is made up, at least with 10% of net profit from each operational period, until completing 50% of the subscribed capital; such reserve only may be decreased down to such percentage in order to set-off accrued loss in excess of the amount of undistributed profit

(v) Contingent Accounts

Economic facts or circumstances, potentially affecting Bank's financial structure, are recorded and contingent accounts. Additionally, those operations whereby the entity could acquire any right or assume an obligation the occurrence of which is conditioned that any fact will or not occur, are recorded as contingent accounts, depending on eventual or remote future factors. Contingent accounts include collaterals, bank guarantees given, open letters of credit unused, and other contingencies.

(w) Memorandum Accounts

Its items records the operations made with third parties that by its nature do not affect bank's financial situation, as well as fiscal accounts corresponding to the figures used to produce tax declarations. Similarly, it includes the accounts of internal control record and commercial information. The memorandum accounts may be debtor or creditor, depending on the nature of of the operation. It contains, in addition, the value of credits classified by age, the reciprocal operations with affiliates and as from January 1, 2001, the value for indexation fiscal adjustments of non-monetary asset and the patrimony.

(x) Income, Cost and Expense Recognition

The Bank uses the standard of association and accrual method to recognize and record income, cost and expenses. Interest, commissions, and rent paid or received in advance are recorded in the account of expense or income prepaid or received in advance. Interest, indexation, exchange adjustment, monthly rent and income for other concepts will stop causing when ay credit shows the following default: commercial credit, 3 months; consumption credit, 2 months.

Income from financial returns and financial leasing and other concepts are recognized at the time they are payable, excepting the interest, indexation, exchange adjustment, and other concepts originated from:

- Commercial credits more than 3 months in arrears
- Consumption credits more than 2 months in arrears
- Housing credits more than 2 months in arrears

Therefore, they do not affect the statement of results until they are effectively paid. While this result occurs, the appropriate record is made in the memorandum accounts.

For those cases where, as a result of restructuring agreement or any other modality of agreement occurs, capitalization of interest is accomplished recorded in the memorandum accounts or written-off portfolio balance including capital, interest and other concepts will be recorded as deferred credit in the code 272035 and its redemption to the statement of results will be made in proportion to the amount actually recovered

(y) Related-Parties

Related-parties are considered:

- The companies where the Bank holds management or financial control, and they are subject to (subordinate) consolidation.
- Stockholders individually holding more than 10% of Bank stock capital and those which individual
 participation is less than 10%, and respect of which exist operations exceeding 5% technical patrimony
- The members of the Board of Directors and the Managers

(z) Conversion of Transactions in Foreign Currency

As intermediary in exchange market, the Bank may directly make purchase and sales of foreign currency derived from the exchange market.

Operations in foreign currency, other than dollar, are converted into American Dollars, and the re-converted to Colombian Pesos, using the market representative exchange rate (MRR) calculated on a daily basis and certified by Colombia Finance Superintendence. As of June 30, 2014 and December 31 2013, the rates were \$ 1.881,19 (In COP) and \$1.926,83 (In COP) respectively.

"Own position" in foreign currency of exchange market intermediaries is defined as the difference between the rights and obligations determined in foreign currency, recorded inside and outside the balance sheet, realized or contingent, including those payable in Colombian legal tender.

"Own Spot Position" is the difference between all asset and liabilities in foreign currency according to PUC excluded the investments available for sale in certificates of participation, carrousel operations, forward contracts, futures contracts, swaps and profit or loss in operation valuations, and asset and liabilities in foreign currency.

Leverage gross position is defined as the summation of i) the rights and obligations in fixed term and future contracts in foreign currency; ii) spot operations in foreign currency with compliance between on banking day (t+1) and two bank days (t+2), and iii) the exchange exposure to debit contingencies and credit contingencies acquired in options and derivatives negotiations over the type of exchange.

Arithmetic averages of three (3) business days of own position will exceed the equivalent in foreign currency to 20% of technical patrimony.

Arithmetic averages of three (3) business days of own spot position may be negative without exceeding the equivalent in foreign currency to 5% of technical patrimony.

Arithmetic average of three (3) business days of own spot position will not exceed to 50% of technical patrimony.

Arithmetic average of three (3) business days of own position leverage gross position will not exceed 550% of the amount of technical patrimony. For such purposes, the Bank determines technical patrimony in Dollars based on financial statements of the precedent second calendar month and applying exchange rate, to the re-expression of figures in foreign currency of the precedent month.

As of June 30, 2014 and December 31, 2013 the asset in foreign currency amounted to US\$ (454.015.726,01) and US\$859.021.008,51 and liabilities amounted to US\$ (458.540.448,05) and US\$ 868.124.095,24, respectively.

aa) Net profit per Stock

As of June 30, 2014 and December 31, 2013 net profit per stock was computed according to the weighted average of outstanding stocks that was 155.899.719 per both half-years.

(bb) Weighted Asset Ratio per Level of Risk - Technical Net Worth

Technical net worth can be less than nine point zero percent (9.0%) of asset in legal and foreign currency weighted by level of risk, as indicated in article 2.1.1.1.2 of Decree 1771/2012, formerly Decree 2555/2010. The individual compliance is checked out every month and every six months in a consolidated manner with its subsidiaries in Colombia, controlled by Colombia Finance Superintendence and the financial affiliates abroad.

Classification of risk asset in each category is made by applying the percentages determined by finance superintendence to the risk asset to each of the items of asset, creditor contingent accounts, deals, and financial assignments established in the Account Single Plan.

(3) Major Differences between Especial Standards and Accounting Standards Generally Accepted in Colombia

Especial accounting standards set forth by Colombia Finance Superintendence show some differences with the accounting standards generally accepted in Colombia, as follows:

Property, Plant and Equipment

Accounting standards generally accepted determine that at the closing period the net value of property, plant and equipment, such adjusted value exceeds twenty (20) minimum legal monthly salaries, should be adjusted to its surrender value or its present value, recording the valuations and provisions necessary while especial standards do not show conditions for this type of asset

Premium of Stock Placement

The especial provision provides the Premium of stock placements recorded as a portion of legal reserve, while the generally accepted standards indicate that it shall be recorded in the patrimony.

Financial Statements

For the statement of changes in the financial situation, the Decree 2649/1993 provides the definition as a Basic Financial Statement; Colombia Finance Superintendence does not require this statement.

(4) IFRS Banco de Occidente implementation project

According to Decree 2784/2012, the Bank belongs to the Group 1 of preparers of financial information and, on February 2013 submitted to Colombia Finance Superintendence, the Plan for the implementation of International Financial Reporting Standards (IFRS).

As from January 1/2014 transition period will begin, and the issue of the first financial statements under the International Financial Reporting Standards will be 2015.

The company needs submit to Finance Superintendence, on January 30, 2014, a summary of the main policies anticipated for the production of financial situation statement of opening January 1, 2014, pointing out as well the exceptions and exemptions in the application to the regulatory technical framework and a preliminary calculation with the major qualitative and quantitative impacts established.

With the issue of Circular Letters 013 and 014 on June 2014 by Finance Superintendence, the term to deliver the Statement of Opening Financial Situation "ESFA" was extended as follows: ESFA individual or separately on July 30, 2014; ESFA consolidated, on August 30, 2014; in the same way, the date to submit the audit report by the Tax Audit was determined as September 30, 2014 and based on the auditor's recommendations, an action plan shall be defined which will be available to Finance Superintendence no later than October 30, 2014.

(5) Available

The detail of the available in legal tender and foreign currency converted to legal tender is as follows

	June. 30, 2014	Dec. 31, 2013
Legal Tender		
Cash	\$ 443.894	378.036
Central Bank	1.399.950	1.625.196
Banks and other Financial Entities	20	36
Conversion	2.792	946
In Transit Remittances	126	306
	\$ 1.846.782	2.004.520
Foreign Currency Conversion to Legal		
Tender		
Cash	17.399	16.446
Central Bank	518	530
Banks and other Financial Entities	178.547	96.236
In Transit Remittances	658	834
	\$ 197.122	114.046
	\$ 2.043.904	2.118.566
Provision of Available		
Legal Tender	(3)	-
	\$ 2.043.901	2.118.566

Below the movement of Provision of Available for the semester ended on June 30, 2014.

	June 30, 2014	Dec. 31, 2013
Opening Balance	-	-
Provision charged to expense (1)	(3)	-
Final Balance	\$ (3)	-

The cash balance and deposits in the Central Bank in legal tender, as of June 30, 2014 and December 31, 2013, include amount for banking reserve required to be maintained in the Bank over the deposits of clients, according to legal provisions.

There are no other limitations over the available.

(1) The provision of \$3 corresponds to conciliation items in the available with effect on results more than 30 days.

(6) Active Positions in Monetary Market and Related Transactions

Below the detail of active positions in Monetary and related market transactions:

Logal Tondor	Jun. 30, 2()14 Annual Effective Average Rate	Dec. 31, :	2013 Annual Effective Average Rate
Legal Tender Ordinary Inter-bank funds sold: \$	437.000	3.97%	360.500	3.18%
Investment Transfers investment in	407.000	0.0170	000.000	0.1070
simultaneous operations	19.449	3.27%	12.206	2.00%
	456.449		372.706	
Foreign Currency				
Ordinary Inter-bank Funds Sold	170.430	0.34%	74.580	1.38%
	170.430		74.580	
\$	626.879		447.286	
Over inter-bank funds sold and back purchase agreeme	ent there exis	st no restrictions.		
(7) Investments				
Detail of Investment below: Investments in Certificates of Indebtedness Marketable		Jun. 30, 2014	D	ec. 31, 2013
Legal Tender Issued by the Nation	\$	447.613		453.790
Financial Institutions	φ	19.736		19.734
	\$	467.349		473.524
Foreign Current	•			
Foreign Bank		160.419		76.895
Other		2.219		2.172
		162.638		79.067
	\$	629.987		552.591
Investments in Certificates of Indebtedness To Maintain Until Maturity Legal Tender	<u>^</u>	00.400		404.000
Foreign Bank	\$	82.193		101.200
Financial Institutions	\$	<u> </u>		490.470 591.670
	Ψ	000.020		551.070
Investments in Certificates of Indebtedness Available for Sale Legal Tender		Jun. 30, 2014	D	ec. 31, 2013
Issued by the Nation	\$	1.854.738		1.098.337
Securities of credit contents derived from ownership processes		32.483		17.936
Financial Institutions		3.032		3.048
Other		7.638		7.510
	\$	1.897.891		1.126.831
Foreign Current				
Securities of credit content derived from financial institutions titration		2.089		8.124
	\$	2.089		8.124
	\$	1.899.980		1.134.955
Backpurchase rights (Transfer) of investment in Certificates of Debt Marketable Legal Tender Certificates of domestic public debt issued or endorsed by the Nation Foreign Current Certificates of External Public debt issued or endorsed	3 \$	Jun. 30, 2014 67.869 47.476	Dec. 3	11, 2013 158.627 35.510
by the Nation				

Securities issued, secured or guaranteed by institutions controlled by Bank Superintendence (including bonds mandatorily or optionally convertible into shares) Securities issued, endorsed, backed up, or accepted by		3.293	7.047
third parties abroad		2,059	2,000
	\$	120.697	203.193
Available for Sale			
Legal Tender			
Certificates of internal public debt issued or backed up by	\$	239.674	222.993
the Nation	·		
Foreign Currency			
Securities issued, secured or guaranteed by institutions controlled by Bank Superintendence (including bonds			
mandatorily or optionally convertible into shares)			
, , , , , , , , , , , , , , , , , , ,		-	5.783
	\$	239.674	228.776
Investments delivered in Guarantee with Derivate			
Financial Instruments and Others			
Available for Sale			
Legal Tender			
Certificates of internal public debt issued or backed up by the Nation	\$	40.348	24.063
	\$	40.348	24.063

Treasury operations participated with 3.23 % of the total Bank operational income on June 30, 2014.

The following itemizes Certificates of Participation Available for Sale: (The number of shares is given in thousand pesos)

				June 30, 20	14				
Business Name	Stock Capital	# Shares Owned	% de Participation	Cost (1) Adjusted	Patrimonial Value	Net Valuation	Provi.	Unrealized Accrued Profit/Loss	Rating
With									_
Exchange									
Market									
Quotation									
National									
investments									
A Toda Hora		222	20.00%	262	1 266	1 100			^
S.A.	-	333	20,00%	263	1.366	1.102	-	-	A
A.C.H. Colombia S.A.	-	6.595	4,79%	272	1.121	849	-	-	A
Colombia S.A. Cámara de		0.090	4,7970	212	1.121	049			
Compensación									
de Divisas de									
Colombia S.A.		2.500.00							
Colombia O.A.	-	2.000.00	3,19%	80	133	53	_	_	А
Cámara de		Ŭ	0,1070	00	100	00	-		
Riesgo Central									
de Contraparte									
de Colombia		40.366.6							
S.A	-	65	1,17%	472	637	165		-	A
Casa de Bolsa							-	-	
S.A.	-	15.223	7,95%	2.584	2.547	(37)			A
Depósito							-	-	
Central de									
Valores S.A.	-	482	1,26%	457	685	228			A
Fiduciaria de							-	-	
Occidente S.A.	-	16.403	94,98%	88.402	161.793	73.391			A
Gestión y	-	102	1,02%	75	174	99	-	-	A

			•	June 30, 20	14				
Business Name	Stock Capital	# Shares Owned	% de Participation	Cost (1) Adjusted	Patrimonial Value	Net Valuation	Provi.	Unrealized Accrued Profit/Loss	Rating
Contacto S.A.	Capital	Owned	Farticipation	Aujusteu	Value	valuation		FIONDE033	Rating
Pizano S.A.		6.981					-	-	
1 120110 0.71.	-	.167	0,92%	2.211	2.212	(98)			А
Porvenir S.A	-	99.237	24,16%	315.282	381.170	65.888	-	-	A
Redeban		00.201	21,1070	010.202	0011110	00.000	_	-	
Multicolor S.A.	-	9.996	7,24%	1.564	6.017	4.453			А
Ventas y			,				-	-	
Servicios S.A.		1.660	45,00%	5.432	8.150	2.718			А
Cifin S.A.							-	-	
	-	827	7,36%	1.233	2.268	1.035			Α
Overseas Investments:							-	-	
Banco de							-	-	
Occidente									
Panamá S.A.	11	1.643	95,00%	53.011	64.437	11.426			A
Occidental							-	-	
Bank		-	100.000/	~~~~	== 400	~~ ~~~			
Barbados Ltd	8	2	100,00%	32.927	55.196	22.269			A
	¢			504.005	C07 000	183.54	-	-	
Stocks with	\$			504.265	687.806	1			
high market									
liquidity									
With									
Exchange									
Market									
Quotation									
National									
investments									
Corporación									
Financiera									
Colombiana				1.113.89	1.113.89		-	728.955	
S.A.	-	213.001	13,79%	5	5	-			А
Other									
Securities:									
National									
Investments									
MasterCard	-	130.807	0,00%	72	72	-	-	-	Α
				1.113.96	1.113.96			728.955	
				7	7	-	-		
Total				1.618.23 2	1.801.77 3	183.54 1	-	728.955	

June 30, 20	014
-------------	-----

December 31, 2013									
Business Name	Stock Capital	# Shares Owned	% de Participatio n	Cost (1) Adjusted	Patrimonial Value	Net Valuation	Provi.	Unrealized Accrued Profit/Loss	Rating
Shares with highly stock market liquidity with exchange market quotation									
A Toda Hora S.A.	_	333	20,00%	263	1.350	1.087	_	-	А

			D	ecember 31, 2	2013				
Business Name	Stock Capital	# Shares Owned	% de Participatio n	Cost (1) Adjusted	Patrimonial Value	Net Valuation	Provi.	Unrealized Accrued Profit/Loss	Rating
A.C.H.	-	6.595	4,79%	272	1.066	794	-	-	A
Colombia S.A.			.,						
Cámara de		2.500.000	3,19%	80	136	56			
Compensación									
de Divisas de									
Colombia S.A.									
Cámara de									
Riesgo Central									
de Contraparte							-		
de Colombia S.A		40.366.665	1 1 70/	470	622	150			^
S.A Casa de Bolsa	-	40.300.005	1,17%	472	622	150	_	-	A
S.A.		15.223	7,95%	2.584	2.517	(67)	-		^
Depósito	-	15.225	7,95%	2.304	2.517	(07)	_	-	A
Central de							-	-	
Valores S.A.	_	482	1,26%	457	835	378			А
Fiduciaria de		402	1,2070	407	000	570	_		
Occidente S.A.	-	15.736	94,98%	75.234	116.656	41.422	-	-	А
Gestión y		10.700	04,0070	10.204	110.000	71.722	-	_	<i></i>
Contacto S.A.	-	102	1,02%	126	192	66			А
Pizano S.A.							_	_	
	-	6.981.167	0,92%	2.211	2.080	(130)			A
Porvenir S.A	-	97.513	24,16%	306.660	369.715	63.055	-	-	А
Redeban							-	-	
Multicolor S.A.	-	9.996	7,24%	1.564	5.229	3.665			A
Ventas y		4 0 0 7	45.000/	4 005	0 550	0.000	-	-	•
Servicios S.A.	-	1.387	45,00%	4.325	6.556	2.230			A
Cifin S.A.	_	1	7,00%	442	2.195	1.753	-	-	А
Overseas		1	7,0070		2.100	1.700		_	
Investments:									А
Banco de							-	_	
Occidente									
Panamá S.A.	11	1643	95,00%	54.297	61.473	7.176			А
Occidental							-	-	
Bank									
Barbados Ltd	8	2	100,00%	31.649	51.072	19.423			Α
	\$			480.636	621.693	141.059	-	-	
Shares with									
highly stock									
market									
liquidity with									
exchange									
market									
quotation									
National Investment									
Corporación Financiera									А
Colombiana									A
S.A.	-	209.700	13,54%	1.124.218	1.124.218	-	-	764.861	
Other	_	200.700	10,0470	1.127.210	1.127.210	-	-	107.001	
securities:									
National									
Investments									
MasterCard	-	130.807	0,00%	74	74	-	-		А
			, *	1.124.292	1.124.292	-	-	764.861	
Total				1.604.928	1.745.985	141.059	-	764.861	

December 31, 2013

According to provide in subsection (i) literal c) Items 6.2.1 and 8.2 of External Circular Letter 033 / 2002 issued by Colombia Finance Superintendence, acquisition cost of investments made before September 2/2002 is the intrinsically value calculated on that date. For subsequent purchases, acquisition cost is its purchase value.

During the first semester 2014 and second semester 2013, the Bank received dividends in shares, accounting for the largest number of shares owned by the following corporations:

	Jun. 30-14		Dec. 31,	13
	Date	Value	Date	Value
Sociedad Administradora de				
Fondos de Pensiones y				
Cesantías S.A.	Mar – 14	\$ 8.622	Sep-13	\$ 10.518
Corficolombiana S.A.	Mar – 14	25.583	Sep-13	32.340
Fiduciaria de Occidente S.A	Feb – 14	13.167	Ago-13	15.675
Occidental Bank Barbados S.A.	Abr-14	2.087		-
Cifin	Mar-14	793		-
		\$ 50.252		\$ 58.533

All investments available for sale in certificates of participation correspond to stocks with low and minimum liquidity, with the exception of the investment in Corporación Financiera Colombiana S.A. corresponding to high liquidity stocks.

About investments there exist no restrictions or pledging.

Investment in Banco de Occidente (Panamá) S.A. corresponds to an indicial contribution of US\$4,382,130 (Dollars) by the subscription of 438,213 stocks, US\$10 (Dollar) par value each, on December 6/1995 the contribution increased by US \$2,999,993 (Dollar) by the conversion of Bonds into stocks (158,311 stocks) and on April 30/2003 contribution was increased by US \$2,849,980 (Dollars) by the conversion of 102,739 stocks.

The investment in Occidental Bank Barbados Ltd. was acquired on June 23/2006 by the Bank via merger with Banco Unión Colombiano S.A., corresponding to an investment of US \$ 3,295,000 (dollars) equivalent to 659 stocks US \$ 100 (dollars) and on June / 2009 capitalized by US \$2.425.000 (dollars) corresponding to 485 stocks

The investment in Occidental Bank Barbados Ltd. was acquired on June 23/2006 by the Bank, via merging with Banco Unión Colombiano S.A., corresponding to and investment for US \$ 3.295.000 (dollars) equivalent to 659 stocks for US \$ 100 (dollars) par value and on June 2009 was capitalized in US \$2.425.000 (dollars) corresponding to 485 stocks

On June 30, 2014 and December 31, 2013 under solvency risk, the Bank was rated "A" in investments available for sale in certificates of participation.

In connection with rating of certificates of indebtedness, and according to the provisions in the Chapter I of Basic Accountant and Financial Circular 100/1995 issued by Colombia Finance Superintendence, the certificates of indebtedness were evaluated and rated under credit risk. From the total certificates of indebtedness belonging to Banco de Occidente portfolio, excluding mandatory investments, 90% of such certificates are invested in Certificates of the Issuer Nation Colombia., inter alia.

Related to portfolio securities qualification, 90% is under the highest credit qualifications (Free Risk and AAA) while securities with qualification different from AAA represent only 10%.

In the legal and credit risk evaluation on June 30, 2014, it was determined that the Bank did not require the constitution of provisions.

		June 30	0, 2014						
Investment Maturity									
	Until 1 year	From 1 and 3 years	From 3 and 5 years	More than 5 years	Total				
Negotiable (Certificates of indebtedness and transfer rights)	297.803	247.284	32.496	196.101	750.684				
Maintain up to maturity	627.149	33.671	-	-	660.820				
Available for sale in Certificates of Debt (Certificates of indebtedness, rights of transfer and given in guarantee in operations with derivative instruments)	274.062	740.572	405.792	759.576	2.180.002				
	\$ 1.199.014	998.527	438.288	955.677	3.591.506				

		Decembe	r 31, 2013						
Investment Maturity									
	Until 1 year	From 1 and 3 years	From 3 and 5 years	More than 5 years	Total				
Negotiable (Certificates of indebtedness and transfer rights)	332.788	247.292	65.769	109.935	755.787				
Maintained up to maturity	533.385	58.285	-	-	591.670				
Available for sale in Certificates of Debt (Certificates of indebtedness and transfer rights given in operations with derived instruments)	126.882	476.830	307.328	476.755	1.387.795				
	993.055	782.407	373.097	586.690	2.735.249				

Portfolio maximum, minimum and mean values

June 30, 2014							
		Average Balance	Maximum Balance	Minimum Balance			
Salable	\$	616.959	712.542	516.248			
Up to Maturity Available for sale Certificates of	\$ \$	628.502	664.657	547.326			
Debt		1.796.385	2.168.087	1.512.455			

Portfolio maximum, minimum and mean values

	Average Balance	Maximum Balance	Minimum Balance	
Salable	\$ 1.183.082	1.375.038	1.011.725	
Up to Maturity	\$ 575.270	492.648	538.663	

Available for sale Certificates of Debt	\$	856.026	670.746
	\$ 1.133.465	1.230.413	1.014.250

The average of investment in the first half-year 2014 was \$3.041.846, reaching the ceiling on June for \$3.542.121, and the floor on January by \$2.758.099.

The average of investments for the second half-year 2013 was \$2.891.817, reaching the ceiling on August for \$3.016.149, and the floor on December for \$2.736.065.

(8) Credit Portfolio and Capital Lease Operations

Below portfolio and Capital Lease operations itemized by credit modality:

	Jun. 30-14	Dec 31, 2013
Ordinary Loans	\$ 14.250.581	13.291.841
Loans with resources from other entities	416.591	408.719
Factoring without resource	59	439
Letter of Credit Covered	60.857	56.050
Overdrafts in Bank current account	120.828	58.857
Discounts	68.204	94.421
Credit Card	952.342	884.781
Reimbursement of advance payments	-	190.420
Mortgage housing portfolio	70.929	32.138
Immovable goods given in leasing	2.494.328	2.340.838
Movable goods given in leasing	1.953.149	2.042.670
Total by Modality	\$ 20.387.868	19.401.164

Portfolio Maturity

The following is the detail of credit portfolio by maturity period according to the expected flows for the range zero (0) – three hundred sixty (360) days and more, as per medium-term liquidity qualification risk:

	Jun. 30-14	Dec 31, 2013
Commercial		
Up to 1 year	\$ 8.455.879	8.081.115
Between 1 to 3 years	3.932.297	3.989.491
Between 3 and 5 years	1.557.666	1.485.807
More than 5 years	1.599.839	1.500.642
Total Commercial	\$ 15.545.681	15.057.055
• · ·		
Consumption		
Up to 1 year	\$ 1.489.598	1.411.343
Between 1 to 3 years	1.976.215	1.798.876
Between 3 and 5 years	1.055.190	919.711
More than 5 years	250.255	182.041
Total Consumption	\$ 4.771.258	4.311.971
Housing		
Up to 1 year	4.930	2.137
Between 1 to 3 years	9.854	4.275
Between 3 and 5 years	9.839	4.275
More than 5 years	46.306	21.451
Total Housing	70.929	32.138
Total Portfolio Maturity	\$ 20.387.868	19.401.164

Below portfolio and Lease operations itemized per economic destination

	Jun 30, 2014	% Parti.	Dec 31, 2013	% Part.
Salaried	\$ 3.986.423	19,55%	3.644.762	18,08%
Wholesale trade and auto motor vehicles	1.990.748	9,76%	2.046.431	11,69%
Transport-related activities Cargo, passenger,		8,67%		7,55%
other)	1.767.060		1.824.722	

	Jun 30, 2014	% Parti.	Dec 31, 2013	% Part.
Other activities and consumption credit - Other	1.665.921	% Fatu. 8,17%	1.429.381	% Fait. 6,65%
Construction	1.194.451	5,86%	1.247.305	9,81%
Other business activities	1.296.199	5,80 % 6,36%	1.039.085	4,46%
Public and defense, social security	1.290.199	4.33%	1.059.005	4,40 <i>%</i> 3,98%
administration	883.559	4.33 /0	946,110	5,90 %
Social health and educational services	939.570	4,61%	873.854	3,50%
Annuitant of capital	542.231	2,66%	820.676	5,13%
Activities related to financial sector	999.262	2,00%	788.830	3,32%
	999.202	4,90%	100.030	3,32%
Agriculture, Livestock, hunting and related activities of services		4 6704		2 220/
	951.435	4,67%	656.715	3,32%
Detail commerce	721.798	3,54%	647.252	4,28%
Manufacture of chemical, rubber and plastic				
substance / products	586.607	2,88%	604.609	2,54%
Activities of service, real estate,		• • • • • •		
entrepreneurial and rent	570994	2,80%	532.365	3,17%
Manufacture of food and beverage products	512.279	2,51%	446.892	2,86%
Extraction of crude and natural gas	555.144	2,72%	434.831	3,00%
Manufacture of basic metallurgic products,				
non-metal and other products	438.573	2,15%	419.455	1,83%
Manufacture of clothing and fur garment –				
Textile sector	353.321	1,73%	372.791	1,97%
Generation, capture and distribution of				
electric, gas energy	234.995	1,15%	364.808	2,21%
Entertainment activities and other cultural		0,91%		1,19%
activities	185.262		247.686	
Hotels, restaurants, bars and the like	7.991	0,04%	7.443	0,03%
Forestry, Wood extraction and activities of				
connected services	4.045	0,02%	5.161	0,02%
Total per economic destination	\$ 20.387.868	100%	19.401.164	100,00%

Portfolio and Capital Lease Operations per Modality and Qualification

The result of risk rating with the constitution of capital, interest and provisions, is as follows:

		June	30, de 2014		
Risk Category	Capital	Interest	Provision Capital	Provision Interest	Security
Commercial	\$				
Category A Normal	14.427.513	88.897	232.021	1.561	3.751.308
Category B Acceptable	611.824	9.308	26.444	1.111	222.796
Category C Appreciable	215.273	7.429	26.695	3215	77.194
Category D Significant	202.144	8.468	105.561	8.080	54.658
Category E Unrecoverable	88.927	3.247	77.894	3.190	22.728
Subtotal Commercial	15.545.681	117.349	468.615	17.157	4.128.684
Consumption					
Category A Normal	4.413.298	46.670	118.754	1.369	1.484.346
Category B Acceptable	124.997	3.118	13.259	506	38.462
Category C Appreciable	74.614	2.033	13.704	1.409	31.008
Category D Significant	103.269	3.210	75.022	3.078	47.222
Category E Unrecoverable	57.080	1.784	53.315	1.767	13.188
Subtotal Consumption	4.771.258	56.815	274.054	8.128	1.614.226
Housing					
Category A Normal	70.804	343	708	3	70.827
Category B Acceptable	125	-	4	-	125
Subtotal Housing	70.929	343	712	3	70.952
General Provision I	-	-	709	-	-
Total per Modality	\$ 20.387.868	174.507	744.090	25.288	5.813.862

58

	December 31, de 2013					
		Capital	Interest	Provision Capital	Provision Interest	Security
Commercial	\$					
Category A Normal		14.151.099	82.869	226.854	1.600	3.766.130
Category B Acceptable		496.894	9.120	22.902	932	226.446
Category C Appreciable		130.920	2.901	15.257	1.730	44.068
Category D Significant		180.327	7.280	96.259	6.804	53.316
Category E Unrecoverable		97.815	3.102	80.520	3.022	16.257
Subtotal Commercial		15.057.055	105.273	441.792	14.088	4.106.217
Consumption						
Category A Normal		3.988.195	39.833	107.377	1.162	1.395.632
Category B Acceptable		96.311	2.303	10.391	375	28.366
Category C Appreciable		70.259	1.876	12.900	1.327	28.153
Category D Significant		103.154	3.515	74.872	3.386	51.190
Category E Unrecoverable		54.052	1.771	50.506	1.757	11.623
Subtotal Consumption		4.311.971	49.298	256.046	8.007	1.514.864
Housing						
Category A Normal		32.012	97	320	1	32.016
Category B Acceptable		126	-	4	-	126
Subtotal Housing		32.136	97	324	1	32.142
General Provision		-	-	321	-	-
Total per Modality	\$	19.401.164	154.668	698.483	22.096	5.653.223

	June 30, 2014							
Portfolio and Capital Lease Ope	rations	per Geographic Capital	z Zone Interest	Provision Capital	Provision Interest	Security		
Commercial Region	\$			-				
Southwest Region		2.669.409	21.433	89.323	2.812	706.328		
Bogotá Region		7.518.076	55.776	216.730	7.227	2.029.578		
Northwest Region		2.561.901	16.084	64.402	2.096	489.170		
North Region		2.726.347	22.173	92.030	4.424	903.608		
Credencial		69.948	1.883	6.130	598			
Subtotal Commercial		15.545.681	117.349	468.615	17.157	4.128.684		
Consumption								
Southwest Region		860.205	9.033	47.678	1.284	265.500		
Bogotá Region		1.496.649	15.615	79.996	2.438	709.035		
Northwest Region		631.940	6.583	32.538	853	281.559		
North Region		900.000	10.954	59.023	1.892	358.132		
Credencial		882.394	14.630	54.819	1.661	-		
Subtotal Consumption		4.771.258	56.815	274.054	8.128	1.614.226		
Housing								
Southwest Region	\$	9.968	52	100	1	9.973		
Bogotá Region		46.823	220	471	2	46.836		
Northwest Region		9.809	43	98	-	9.812		
North Region		4.329	28	43	-	4.331		
Total		70.929	343	712	3	70.952		
General Provision		-	-	709	-	-		
Total per Geographic Zone	\$	20.387.868	174.507	744.090	25.288	5.813.862		

Portfolio and Canital Lassa	December 31, 2013							
Portfolio and Capital Lease	Operations	Capital	Interest	Provision Capital	Provision Interest	Security		
Commercial Region Southwest Region Bogotá Region	\$	2.592.351 7.247.066	17.588 49.478	82.281 213.122	2.263 6.595	683.999 1.984.736		

Total per Geographic Zone	\$ 19.401.164	154.668	698.483	22.096	5.653.223
General Provision	-	-	321	1	-
Total	32.138	97	324	1	32.142
North Region	1.414	3	13	-	1.414
Northwest Region	3.875	7	39	-	3.876
Bogotá Region	23.486	78	238	1	23.489
Southwest Region	3.363	9	34	-	3.363
Housing					
Subtotal Consumption	4.311.971	49.298	256.046	8.007	1.514.864
Credencial	814.102	12.936	51.012	1.708	
North Region	827.514	9.712	55.808	1.946	339.357
Northwest Region	572.272	5.678	28.445	744	271.498
Bogotá Region	1.343.612	13.274	77.054	2.396	656.703
Southwest Region	754.471	7.698	43.727	1.215	247.306
Consumption					
Subtotal Commercial	15.057.055	105.273	441.792	14.088	4.106.217
Credencial	70.677	1.857	5.477	619	-
North Region	2.704.690	21.554	80.597	2.843	922.593
Northwest Region	2.442.271	14.796	60.315	1.768	514.889

Portfolio and Financial Leasing Operation by Currency

Per Currency		June 30, 2014	
	Legal Tender	Foreign	Total
		Currency	
Commercial	\$ 14.373.139	1.172.542	15.545.681
Consumption	4.737.203	34.055	4.771.258
Housing	70.929	-	70.929
Total per Currencies	\$ 19.181.271	1.206.597	20.387.868

Portfolio and Financial Leasing Operation by Currency

Per Currency	Dee	cember 31, 2013	
	Legal Tender	Foreign Currency	Total
Commercial	\$ 13.995.671	1.061.384	15.057.055
Consumption	4.277.122	34.849	4.311.971
Housing	32.138	-	32.138
Total per Currencies	\$ 18.304.931	1.096.233	19.401.164

Restructuring, Covenants and Agreement

June 30, 2014

	Number	Capital	Interest	Provision	Security
Commercial	473	\$ 273.381	1.482	78.863	190.635
Act 116	31	37.046	93	18.202	16.283
Act 550	5	23.559	-	798	.403
Act 617	4	38.243	260	1.029	35.296
Ordinary	433	174.533	1.129	58.834	115.653
Consumption	3.053	32.356	821	24.625	11.576
Ordinary	3.053	32.356	821	24.625	11.576
Total restructuring and agreements	3.526	\$ 305.737	2.303	103.488	202.211

December 31, 2013							
	Number	Capital	Interest	Provision	Security		
Commercial	453	\$ 255.939	1.778	84.981	188.459		
Act 116	27	27.795	342	18.048	6.547		
Act 550	4	22.620	-	667	22.432		
Act 617	4	43.318	305	1.148	38.947		
Ordinary	418	162.206	1.131	65.118	120.533		

Consumption	3.263	31.661	793	23.793	10.731
Ordinary	3.263	31.661	793	23.793	10.731
Total restructuring and agreements	3.716	\$ 287.600	2.571	108.774	199.190

Restructuring, Covenants, and Agreement with Creditors by its Risk Qualification

	June 30, 2014					
Category of Risk	Number	Capital	Interest	Provision	Security	
Commercial	473	\$ 273.381	1.482	78.863	190.635	
Category A Normal	16	32.872	316	61	28.710	
Category B Acceptable	48	79.236	149	3.850	65.497	
Category C Appreciable	40	72.682	181	7.575	46.299	
Category D Significant	239	31.951	309	16.936	21.917	
Category E Unrecoverable	130	56.640	527	50.441	28.212	
Consumption	3.053	3.053	821	24.625	11.576	
Category A Normal	366	2.302	45	125	650	
Category B Acceptable	131	978	24	182	85	
Category C Appreciable	184	1.413	28	276	866	
Category D Significant	1.104	13.391	311	10.194	6.833	
Category E Unrecoverable	1.268	14.272	413	13.848	3.142	
Total Restructuring, Covenants &	3.526	\$ 305.737	2.303	103.488	202.211	
Agreement with Creditors						

	December 31, 2013				
Category of Risk	Number	Capital	Interest	Provision	Security
Commercial	453	\$ 255.939	1.778	84.981	188.459
Category A Normal	18	34.530	365	34	30.273
Category B Acceptable	44	73.692	105	3.558	61.705
Category C Appreciable	38	46.653	474	5.220	33.482
Category D Significant	210	33.564	209	20.036	24.733
Category E Unrecoverable	143	67.500	625	56.133	38.266
Consumption	3.263	31.661	793	23.793	10.731
Category A Normal	460	2.814	49	146	878
Category B Acceptable	158	1.128	22	211	53
Category C Appreciable	197	1.219	23	247	593
Category D Significant	758	9.073	205	6.297	6.183
Category E Unrecoverable	1.690	17.427	494	16.892	3.0
Total Restructuring, Covenants & Agreement with Creditors	3.716	\$ 287.600	2.571	108.774	199.190

Restructuring, Agreements and Arrangement with Creditors per Geographic Zone

June 30, 2014							
Number	Capital	Interest	Provisio	Security			
			n				
473	\$ 273.381	1.482	78.863	190.635			
122	62.134	427	19.619	52.175			
160	125.999	466	41.985	75.084			
83	30.813	176	4.410	21.179			
101	54.403	411	12.824	42.197			
7	32	2	25	-			
3.053	32.356	821	24.625	11.576			
419	5.123	121	3.580	1.727			
546	8.929	245	6.687	3.640			
309	3.423	80	2.506	804			
716	11.307	319	8.552	5.405			
1.063	3.574	56	3.300	-			
3.526	\$ 305.737	2.303	103.488	202.211			
	473 122 160 83 101 7 3.053 419 546 309 716 1.063	NumberCapital473\$ 273.38112262.134160125.9998330.81310154.4037323.05332.3564195.1235468.9293093.42371611.3071.0633.574	NumberCapitalInterest473\$ 273.3811.48212262.134427160125.9994668330.81317610154.40341173223.05332.3568214195.1231215468.9292453093.4238071611.3073191.0633.57456	Number Capital Interest Provisio 473 \$273.381 1.482 78.863 122 62.134 427 19.619 160 125.999 466 41.985 83 30.813 176 4.410 101 54.403 411 12.824 7 32 2 25 3.053 32.356 821 24.625 419 5.123 121 3.580 546 8.929 245 6.687 309 3.423 80 2.506 716 11.307 319 8.552 1.063 3.574 56 3.300			

Restructuring, Agreements and Arrangement with Creditors per Geographic Zone

December 31, 2013

Category of Risk	Number	Capital	Interest	Capital	Security
Commercial	453	\$ 255.939	1.778	84.981	188.459
Southwest Region	112	67.863	572	19.206	56.437
Bogotá Region	155	107.344	503	48.208	73.964
Northwest Region	73	28.329	292	4.168	20.927
North Region	105	52.379	410	13.383	37.131
Credencial	8	24	1	17	-
Consumption	3.263	31.661	793	23.793	10.731
Southwest Region	452	45.584	131	3.921	1.802
Bogotá Region	623	9.854	270	7.188	3.933
Northwest Region	297	2.991	77	2.130	865
North Region	656	9.352	245	6.926	4.130
Credencial	1.235	3.880	70	3.628	-
Total Restructured per Geographic Zone	3.716	\$ 287.600	2.571	108.774	199.190

Restructuring, Agreement and Arrangement with Creditors per Currency

	Jun 30, 2014	Dec 31, 2013
	Legal Tender	Legal Tender
Commercial	\$ 273.381	255.939
Consumption	32.356	31.661
Total per Currency	\$ 305.737	287.600

Portfolio Sale/Purchase

Below the detail of purchase and sales of portfolio, spot and firm

	Jun 30, 2014	Dec 31, 2013
Purchases	\$ 46	1.674
Sales	22.453	40.333
Sale of written-off portfolio	195.107	1.687

Portfolio interest rate

Average weighted effective interest rate of credit portfolio is the following:

	Jun 30, 2014	Dec 31, 2013
Legal Tender	10.00%	10.00%
Foreign Currency	2.76%	2,78%

Provision for Credit Portfolio and Capital Lease Operations

The movement of Portfolio and Financial Leasing Operations for semesters ended on June 30, 2014 and December 31, 2013, by modality are as follows:

		Commercial	Consumption	Housing		General Provision	Total Provision
Balance portfolio provision June 30, 2013	\$	424.567	246.938	49	46		671.600
Plus:	•						
Provision charged		1					
to expense		79.228	189.134	284		275	368.921
Less:							
Written-off Loans Reimbursement of		(39.237)	(98.956)	-		-	(138.193)
provisions		(122.766)	(81.070)	(9)		-	(203.845)
Balance Portfolio Provision December 31, 2013	\$	441.792	256.046	324		321	698.483

provision June 30, 2014	468.615	274.054	712	709	744.090
Reimbursement of provisions Balance portfolio	(126.470)	(81.747)	(23)	-	(208.240)
Less: Written-off Loans	(23.658)	(91.954)	-	-	(115.612)
Plus: Provision charged to expense	176.951	191.709	411	388	369.459

Individual Contra-Cyclic Component The following itemizes Individual Contra-Cyclic Component:

	June 01, 2014					
Contra-Cyclic Individual Component		Commercial	Consumption	Housing	Total	
Procyclic Individual Provision Contra-Cyclic Individual Provision	\$	360.778 107.837	204.114 69.940	712	565.604 177.777	
Contra-Cyclic Individual Provision	\$	468.615	274.054	712	743.381	
General Provision		-	-	-	709	
General Total				\$	5 744.090	

Individual Contra-Cyclic Component The following itemizes Individual Contra-Cyclic Component:

	Dec	ember 31, 2013		
Contra-Cyclic Individual	Commercial	Consumption	Housing	Total Provision
Component				
Procyclic Individual Provision	\$ 339.420	192.526	324	532.270
Contra-Cyclic Individual	102.372	63.520	-	165.892
Provision				
individual Provision	\$ 441.792	256.046	324	698.162
General Provision	-	-	-	321
General Total				\$ 698.483

(9) Bank Acceptances and Derivatives

Bellow acceptances and derivatives itemized:

Bank Acceptances			
Active	J	un. 30-14	Dec 31, 2013
Under term	\$	21.682	21.979
Passive			
Under term	\$	21.682	22.026
After term		17	17
	\$	21.699	22.043
Net Derivatives (Asset – Liabilities)		June 30, 2	2014
	Asset	Liabiliti	es Net
Spot Operations	(7)		- (7)
Contractors forward of adventures			
Sale rights on peso/dollar currency	2.511.495	(32.0	649) 2.544.144
Purchase Obligations on peso/dollar currency	(64.472)	2.027	.491 (2.091.963)
¥i	2.447.023	1.994	.842 452.181
Forward Contract of M/E Coverage			
Purchase rights on peso/dollar currency	64.572	(1.983.3	353) 2.047.925
Sale rights on currency other than peso/dollar	7.707	(2	208) 7.915

Futures Contracts Sale rights on currency Purchase rights on currency Sale obligations on currency Purchase obligations on currency Purchase obligations on currency Purchase obligations on currency Swaps Rights over Interest Rate Obligations over interest rate Obligations for Currency Obligations for interest rate Options Call on Foreign Currency Put on foreign currency Total Operations with financial instruments	\$	19.323 683.809 (19.323) (683.737) \$ 72 \$ 31.845 165.555 (31.558) (165.549) \$ 293 1 .354 460 1.814	(608.094) - 608.094 - - (78.280) - 78.282 2 2 410 507 917	627.417 683.809 (627.417) (683.737) 72 31.845 243.835 (31.558) (243.831) 291 944 (47) 897
Sale rights on currency Purchase rights on currency Sale obligations on currency Purchase obligations on currency Swaps Rights over Interest Rate Obligations over interest rate Obligations for Currency Obligations for interest rate Doligations for interest rate		19.323 683.809 (19.323) (683.737) \$ 72 \$ 31.845 165.555 (31.558) (165.549) \$ 293 1.354 460	- 608.094 - - (78.280) - 78.282 2 410 507	627.417 683.809 (627.417) (683.737) 72 31.845 243.835 (31.558) (243.831) 291 944 (47)
Sale rights on currency Purchase rights on currency Sale obligations on currency Purchase obligations on currency Swaps Rights over Interest Rate Obligations over interest rate Obligations for Currency Obligations for interest rate	\$	19.323 683.809 (19.323) (683.737) \$ 72 \$ 31.845 165.555 (31.558) (165.549) \$ 293	608.094 - - (78.280) - 78.282 2	627.417 683.809 (627.417) (683.737) 72 31.845 243.835 (31.558) (243.831) 291
Sale rights on currency Purchase rights on currency Sale obligations on currency Purchase obligations on currency Swaps Rights over Interest Rate Obligations over interest rate Obligations for Currency Obligations for interest rate		19.323 683.809 (19.323) (683.737) \$ 72 \$ 31.845 165.555 (31.558) (165.549)	608.094 - - (78.280) - - 78.282	627.417 683.809 (627.417) (683.737) 72 31.845 243.835 (31.558) (243.831)
Sale rights on currency Purchase rights on currency Sale obligations on currency Purchase obligations on currency Swaps Rights over Interest Rate Obligations over interest rate Obligations for Currency		19.323 683.809 (19.323) (683.737) \$ 72 \$ 31.845 165.555 (31.558) (165.549)	608.094 - - (78.280) - - 78.282	627.417 683.809 (627.417) (683.737) 72 31.845 243.835 (31.558) (243.831)
Sale rights on currency Purchase rights on currency Sale obligations on currency Purchase obligations on currency Swaps Rights over Interest Rate Obligations over interest rate Obligations for Currency		19.323 683.809 (19.323) (683.737) \$ 72 \$ 31.845 165.555 (31.558)	608.094 - - (78.280)	627.417 683.809 (627.417) (683.737) 72 31.845 243.835 (31.558)
Sale rights on currency Purchase rights on currency Sale obligations on currency Purchase obligations on currency Swaps Rights over Interest Rate Obligations over interest rate		19.323 683.809 (19.323) (683.737) \$ 72 \$ 31.845 165.555	608.094	627.417 683.809 (627.417) (683.737) 72 31.845 243.835
Sale rights on currency Purchase rights on currency Sale obligations on currency Purchase obligations on currency Swaps Rights over Interest Rate		19.323 683.809 (19.323) (683.737) \$ 72 \$ 31.845	608.094	627.417 683.809 (627.417) (683.737) 72 31.845
Sale rights on currency Purchase rights on currency Sale obligations on currency Purchase obligations on currency Swaps		19.323 683.809 (19.323) (683.737) \$ 72	-	627.417 683.809 (627.417) (683.737) 72
Sale rights on currency Purchase rights on currency Sale obligations on currency Purchase obligations on currency		19.323 683.809 (19.323) (683.737)	-	627.417 683.809 (627.417) (683.737)
Sale rights on currency Purchase rights on currency Sale obligations on currency		19.323 683.809 (19.323) (683.737)	-	627.417 683.809 (627.417) (683.737)
Sale rights on currency Purchase rights on currency Sale obligations on currency		19.323 683.809 (19.323) (683.737)	-	627.417 683.809 (627.417) (683.737)
Sale rights on currency Purchase rights on currency Sale obligations on currency		19.323 683.809	-	627.417 683.809 (627.417)
Sale rights on currency		19.323	(608.094)	627.417
			(608.094)	
Futures Contracts				
		Asset	Liabilities	Net
, , , , , , , , , , , , , , , , ,		(521.329)	(343.006)	(178.323)
Sale obligations on currency other than peso/dollar	-	-	16.855	(16.855)
Purchase obligations on currency other than peso/do	llar	(39.021)	-	(39.021)
Sale obligations on peso/dollar currency		(966.854)		(1.603.144)
Sale rights on currency other than peso/dollar		-	(16.716)	16.716
Purchase rights on currency other than peso/dollar		39.836	(979.433)	39.836
Forward Contract of M/E Coverage Purchase rights on peso/dollar currency		444.710	(979.435)	1.424.145
Forward Contract of M/E Covorage		φ 333.330	302.494	177.304
I urchase Obligations on pesoruolial cultency		\$ 539.998	<u>362.494</u>	177.504
Purchase Obligations on peso/dollar currency		(434.974)	, ,	(1.421.678)
Contractors forward of adventures Sale rights on peso/dollar currency		974.972	(624.210)	1.599.182
Spot Operations		(1)		(1)
Spot Operations		Asset	Liabilities	Net
Contractors forward			ber 31, 2013	Mat
Net Derivatives (Asset – Liabilities)		-	h 04 0040	
Total Operations with financial instruments derivatives	\$	81.834	45.535	36.299
Total Operations with financial instances of	\$	2.130	1.340	790
Put on foreign currency		1.538	911	627
Call on Foreign Currency	\$	592	429	163
Options				
		1.480	17	1.463
Obligations over interest rate		(150.511)	81.341	(231.852)
Obligations on foreign currency		(46.335)	-	(46.335)
Rights over Interest Rate		150.543	(81.324)	231.867
Rights for sale of foreign currency		47.783	-	47.783
Swaps		т С .		
		\$ 51	-	<u>(0.101)</u> 51
Obligations for sale of securities		(57.009)		(709.144) (5.101)
Purchase obligations on currency Obligations for purchase of currency		(384.380) (37.669)	37.794 671.474	(422.173) (709.144)
Rights of sale for securities		5.101	- 27 704	5.101
Purchase rights on currency		37.669	(671.474)	709.143
Sale rights on currency		384.431	(37.794)	422.225
Futures Contracts			/ A- · ·	
		(2.368.850)	(1.950.664)	(418.186)
peso/dollar		(7.686)	208	(7.894)
Obligations for sales of currency other than peso/dollar		(2.433.443)		(2.466.132)
Sale obligations on peso/dollar currency Obligations for sales of currency other than peso/dollar				

(10) Accounts Receivable, Net

Below the detail of interest and other account receivable:

Interest:		Jun. 30-14	Dec 31, 2013
Interbank funds sold & Resale Agreements	\$	526	355
Credit portfolio – Housing		343	97
credit portfolio - Commercial and consumption		148.240	135.856
Financial component Leasing operations		25.924	18.715
Other Interests		6.179	4.436
	\$	181.212	159.459
Commissions and Fees		4.131	3.571
Payment per Customer Account			
Consumption	\$	14.688	12.192
Commercial		10.731	8.790
Housing		23	4
Other		418	368
	\$	25.860	21.354
Lease Fees for Property Given in Operational Leasing			
		15.609	10.606
Other Account receivable			
Dividends	\$	10.675	8.521
Rent		150	137
Sale of goods and services		1.197	1.058
Promisor Sellers		9.448	10.540
Advances of contracts and suppliers		302.772	132.617
Advances to personnel		156	36
Shortage of cash		73	108
Shortage of swaps		566	538
Claims to insurance companies		2.673	2.738
Sales tax receivable		-	2.933
Other sundry debtors:			
Servibanca and other networks			
		12.994	1.921
Debit Card saving & current transactions pending to			4 500
apply		24	1.562
Returns insurance company and leasing junking		731	2.400
Ci coprucol Ltda. Restructuration agreement		273	273
Credencial Devolutions		94	111
Disabilities		748	680
Internal Sales – Credencial		6	-
Master Card F/C		190	497
Master Card panding drafts		2.221	2.125 3.511
Master Card pending drafts In-process Credencial Operations		770 8.791	1.420
Undelivered Forward		111	741
Forward through counterpart Central Risk Chamber		905	1.247
Motorbike collections		3.681	7.643
Other		7.066	11.211
Other	\$	366.315	194.569
Provision to Accounts Receivable:	Ψ	500.515	134.303
Provision for trade accounts receivable		(23.315)	(19.031)
Provision for consumption accounts payable		(10.271)	(10.088)
Provision for housing accounts receivable		(10.271)	(10.088)
Other provisions for accounts receivable			(1)
		(6.587)	(6.986)
Provision for individual contra-cyclic component accounts receivable		(4 007)	(1 600)
	\$	(1.897) (42.074)	(1.602)
Provisions for accounts receivable	φ		(37.708)
Total Accounts Receivable		551.053	351.851

1) 99% corresponds to advances to suppliers of goods to place in leasing agreements; the most representative supplier is Empresa de Energía del Pacífico S.A. - E.P.S.

The movement of provision of receivable account for the 6 months period ended on June 30, 2014 and December 31, 2013 was as follows:

	June 30, 2014	Dec. 31, 2013
Initial balance	\$ 37.708	42.247
provisions charged to	31.227	32.087
Operative Risk Reclassification	74	269
Other Reimbursement to contra-cyclic provision	(1.174)	(2.859)
Recoveries	(9.572)	(14.981))
Writing-off	(16.189)	(19.055)
Closing balance	42.074	37.708

(11) Goods Received in Payment and Returned Goods

The detail of goods received is as following:

Goods delivered back from leasing contracts Movable Goods:	Dec 31, 2013	Additions and Other	Punishment and Other	Jun 30, 2014
Machinery & Equipment	\$ 1.963	370	(1.211)	1.122
Vehicles	3.485	1.453	(3.961)	977
Immovable Property:			()	
Immovable Property, Others (1) Immovable property Housing	15.506	290	(484)	15.132
Leasing	3.432	370	(248)	3.554
-	\$ 24.386	2.483	(5.904)	20.965
Goods received in payment				
Immovable property for housing	\$ 376	-	(376)	-
Immovable property other	26.869	1.327	(3.154)	25.042
Movable goods	864	1.097	(1.364)	597
	28.109	2.424	(4.894)	25.639
Sub Total	52.495	4.907	(10.798)	46.604
Provision	(27.262)	6.425	(7.108)	(27.945)
Total Goods Delivered Back and				-
Received in Payment	25.233	11.332	(17.906)	18.906

(1) The item additions in Immovable Property corresponds to the receipt of goods delivered back in the leasing operation

The following composition of goods received in payment and goods delivered back according to the time possession:

Time of	Imm	ovable		e 30, 2014 vable	Sec	curities	т	otal
possession	Cost	Provision	Cost	Provision	Cost	Provision	Cost	Provision
Up to 1 year	\$ 11.993	3.304	1.005	369	-	-	12.998	3.693
From 1 to 3 years	22.837	14.986	585	278	-	-	23.422	15.264
From 3 to 5 years	1.900	1.575	661	646	-	-	2.561	2.221
More than 5 years	7.180	6.324	113	113	330	330	7.623	6.767
Total	\$ 43.910	26.189	2.364	1.426	330	330	46.604	27.945

			Decem	ber 31, 2013	3			
	Imm	ovable	Мо	vable	Sec	curities	Т	otal
Time of								
possession	Cost	Provision	Cost	Provision	Cost	Provision	Cost	Provision
Up to 1 year	\$ 15.013	2.710	4.497	1420	-	-	19.510	4.131
From 1 to 3 years	21.469	12.925	416	383	8	8	21.893	13.315

From 3 to 5 years	3.506	3.008	430	414	124	124	4.059	3.545
More than 5 years	6.517	5.755	272	272	244	244	7.033	6.271
Total	\$ 46.506	24.399	5.614	2.489	375	375	52.495	27.262

The movements of provisions of marketable goods received in payment and delivered back during the semesters were the following:

Initial balance	\$ June 30, 2014 27.262	Dec. 31, 2013 25.545
Provision charged to expense	5.904	4.660
Recoveries	(4.311)	(2.943)
Writing downs	(910)	-
Closing balance	27.945	27.262

(12) Property, Equipment and Goods given on Lease

Below the detail for Property and Equipment:

	Balance to Dec. 31, 2013	Purchase, and/or additions	Sale of withdrawals and written- off	Balance to Jun. 30-14
Non-depreciable				
Land	\$ 20.187	433	-	20.620
Imports in Progress	71.342	217.215	(213.330)	75.227
Constructions in Progress	33.486	14.190	(8.852)	38.824
Total non-depreciable	\$ 125.015	231.838	(222.182)	134.671
Depreciable				
Buildings & Warehouses	187.918	3.923	-	191.841
Equipment, office furniture and fixture				
	43.833	1.335	(617)	44.551
Computing Equipment	122.278	5.795	(394)	127.679
Vehicles	1.488	-	(111)	1.377
Total depreciable \$	\$ 355.517	11.053	(1.122)	365.448
Cumulated Depreciation	(265.182)	5.218	(15.331)	(275.495)
Provision	(238)	311	(146)	(73)
Net Property and Equipment	(265.420)	6.177	(14.840)	(275.568)
Deferred depreciation	· · · · ·		· · ·	. ,
Excess Fiscal over Accounting	30.235	656	(3.132)	27.759
Total property and equipment, net	\$ 245.347	249.076	(242.113)	252.310

The detail of accumulated depreciation of Property & Equipment is as follows:

	Balance on Dec. 31, 2013	Written-off sales & withdrawals	Depreciation charged to expenses	Balance to Jun. 30-14
Buildings & Warehouses	\$ (147.073)	3.862	(6.790)	(150.001)
Furniture & Fixture	(30.691)	733	(1.395)	(31.353)
Computing equipment	(86.649)	512	(7.244)	(93.381)
Vehicle	(769)	111	(102)	(760)
	\$ (265.182)	5.218	(14.841)	(275.495)

The detail of Property and Equipment Provision is as follows:

	Balance to Dec. 31, 2013	Written-off sales & withdrawals	Depreciation charged to exp	Balance to Jun. 30-14
Asset Buildings	\$ (238)	311	(146)	(73)

Total Depreciation	\$ (238)	311	(146)	(73)

Below the detail of goods given in operative leasing:

	Balance to	Purchase and/or Additions	Sales, withdrawals and written-	Balance to
	Dec. 31-13		off	Jun. 30-14
Machinery & Equipment	\$ 119.914	18.100	(10.916)	127.098
Vehicles	66.392	10.085	(1.257)	75.220
Computing equipment	273.491	35.977	(32.263)	277.205
Computer Software	112.383	23.367	(16.378)	119.372
Furniture and Fixture	63.867	11.825	(7.539)	68.153
Immovable Property	24.934	-	-	24.934
	\$ 660.981	99.354	(68.353)	691.982
Cumulated depreciation	(248.359)	89.155	(130.492)	(289.696)
Provision for goods given in operative leasing	(5.620)	3627	(3.666)	(5.659)
	\$ (253.979)	92.782	(134.158)	(295.355)
Total property given in operative leasing, net:	\$ 407.002	192.136	(202.511)	396.627

Below cumulated depreciation of goods given in operative leasing:

	 Balance to Dec. 31, 2013	Written-off sales and withdrawals	Depreciation charged to expense and/or transfer residual Value	Balance to Jun. 30-14
Machinery and equipment	\$ (30.582)	12.805	(21.997)	(39.774)
Vehicles	(13.952)	9.413	(14.187)	(18.726)
Computing equipment	(120.559)	33.577	(49.339)	(136.321)
Computer Software	(55.497)	23.233	(29.740)	(62.004)
Furniture & Fixture	(27.769)	10.127	(15.229)	(32.871)
	\$ (248.359)	77.409	(99.623)	(289.696)

Below de detail of cumulate provision of goods given in operative leasing:

	Balance to Dec. 31, 2013	Written-off sales and withdrawals	Depreciation charged to expense and/or transfer residual Value	Balance to Jun. 30-14
CAT A Contra Cyclic Provision	\$ (4.483)	2.128	(2011)	(4.366)
CAT B Contra Cyclic Provision	(867)	1.220	(1.103)	(750)
CAT C Contra Cyclic Provision	(36)	127	(298)	(207)
CAT D Contra Cyclic Provision	(56)	79	(170)	(147)
CAT E Contra Cyclic Provision	(178)	73	(84)	(189)
	\$ (5.620)	3.627	(3.666)	(5.659)

The detail of valuation is as follows:

	Balance on Jun.	Appraisal	
Description	30/2014	Amount	Valuation
Land and Buildings	62.460	396.103	306.705

	Balance on Dec.	Appraisal	
Description	31/ 2013	Amount	Valuation
Land & Buildings	61.031	393.228	302.932

All property and equipment of the Bank, as well as the property given in operative leasing are duly covered against fire, weak power, and other risks, by current insurance policies. The Bank holds insurance policies to cover its property and equipment for \$ 574.590 and \$ 565.161 at June 30, 2014 and Dec. 31, 2013, respectively, covering theft, fire, lighting, explosion, earthquake, strike, riot and others

Bank's property, as well as goods given in leasing, have been appraised by independent technical appraisers for no less than three years term.

For immovable property, the Bank records valuations determined based on commercial appraisals made by expert technicians. Most of those appraisals of property shared with other entities, were made in 2011; the appraisals of the own property were made between 2011, 2012 and 2013.

The Bank appraisals of real estate during 2014, reached on June 30, 2014 \$ 396.103; and on December 31, 2013 the appraisals reached de \$393.228 respectively at market price.

Over Bank' property and equipment there is no mortgages or pledges. On June 30, 2014 and December 31, 2013 the Bank has provisions to protect building's by \$73 and \$238.

(13) Prepaid Expenses, Deferred Charges and Other Asset

Below the detail of prepaid expense and deferred charges:

		Balance to Dec. 31, 2013	Additions	Amortization	Balance to Jun 30, 2014
Prepaid Expenses:					
Interest	\$	844	19	(308)	555
Insurance	Ψ	-	2.058	(994)	1.064
Other		1.397,00	1.258	(1.408)	1.247
	\$	2.241,00	3.335	(2710)	2.866
Deferred Charges:					
Organization & Preoperative		1.717	2.894	(1.304)	3.307
Rebuilding		122	856	(453)	525
Studies and Projects		76.583	23.973	(17.643)	82.913
Computer Software		1.652	1.465	(2.390)	727
Stationery		468	375	(560)	283
Improvement leased property		2.712	3.292	(1.947)	4.057
Deferred income tax		2.842	738	(1.444)	2.136
Patrimony Tax		34.132	-	(17.066)	17.066
Property Tax		-	3.046	(1.864)	1.182
Contributions & Affiliations		-	1.231	(1.231)	-
Other deferred charges		1.193	38	-	1.231
Total Deferred Charges		121.421	37.908	(45.902)	11.427
Total Prepaid Expenses and Deferred				· · · · ·	
Charges	\$	123.662	41.243	(48.612)	116.293
		Balance to			Balance to
		Jun. 30-13	Additions	Amortization	Dec. 31-13
Prepaid Expenses:					
Interest	\$	634	448	(238)	844
Insurance		2.116	-	(2.116)	-
Other		2.948	712	(2.263)	1.397
	\$	5.698	1.160	(4.617)	2.241
Deferred Charges:					
Organization & Preoperative		2.211	788	(1.282)	1.717

Charges	\$ 136.182	34.065	(41.584)	123.662
Total Prepaid Expenses and Deferred				
Total Deferred Charges	130.484	32.905	(41.967)	121.421
Other deferred charges	1.078	115	-	1.193
Contributions & Affiliations	200	3.969	(4.169)	-
Property Tax	1.257	45	(1.302)	-
Real Estate Tax	51.198	-	(17.066)	34.132
Deferred income tax	4.375	2.080	(3.613)	2.842
Improvement leased property	1.710	2.534	(1.532)	2.712
Stationery	462	508	(502)	468
Computer Software	2.511	929	(1.788)	1.652
Studies and Projects	65.242	21.516	(10.175)	76.583
Rebuilding	240	420	(538)	122

Intangible Assets – Mercantile Credit: The following is mercantile credit derived from the taken over of Banco Unión Colombiano S.A:

Percentage acquired Date Purchased	39.28% Jun de 2006
Equity	\$ 32,796
Investment	74,731
Vr. Mercantile Credit	41,935
Cumulated Balance as of December 2013	22.724
Amortization I half-year 2014	805
Unamortized balance at June, 2014	\$ 21.919

Following the detail of mercantile credit initial distribution acquired to each business line and valuation as of September 30, 2013:

Allocation mercantile credit per line of business	Value mercantile credit per line of business	Participation % in mercantile credit line	Acquis	Sep 30-13 Business Val sition Banco ((COP rates)	
line of business	Dusiliess		14,35%	13,33%	12,31%
Ordinary Portfolio	\$ 13,076	31%	88.331	97.658	109.060
Treasury Credit	12,044	29%	17.337	19.243	21.574
Undirected	4,074	10%	61.962	68.558	76.624
Vehicles	2,450	6%	52.860	58.537	65.483
Loans to personnel	3,887	9%	130.390	144.123	160.917
Credencial & Visa	1,372	3%	105.558	116.884	130.739
Crediunión plus	1,438	3%	-	-	-
Overdrafts Current Account	962	2%	16.217	17.869	19.887
Development Portfolio	247	1%	1.359	1.503	1.680
Debtor F/C Colombia	2,385	6%	2.818	3.126	3.504
	\$ 41.935	100%	476.832	527.501	589.468

Other Assets – Goods to Place in Leasing Contracts:

Below the detail:		
New Good to be places:	Jun. 30-14	Dec. 31, 2013
Machinery and Equipment	\$ 16.654	19.584
Vehicles	26.911	41.159
Furniture and Fixtures	2.816	1.068
Computer Equipment	3.760	8.668
Software	1.300	1.498
Movable property	47.446	187.952
	\$ 98.887	259.929
Delivered back to be placed		
Machinery and Equipment	375	895
Vehicles	1.076	1.827
	\$ 1.451	2.722

Goods to Place in Leasing Contracts	\$ 100.338	262.65
Other Assets- Permanent Contributions and Others		
	Jun. 30-14	Dec 31, 2013
Letters of Credit deferred payment	\$ 3.318	-
Loans to employees (1)	16.325	16.538
Species Valued	4	4
Art Work and Culture Goods	701	701
Trust Rights	2.420	819
Sundry:		
Income tax prepaid	41.343	-
Withholdings at source	55.542	-
Remittance in transit unconfirmed	16	10
Furniture and fixtures in warehouse	13	13
Commerce and Industry tax prepaid	7.627	7.897
Petit cash	32	24
Other	561	474
	\$ 127.902	26.480
Permanent Contribution	397	397
	128.299	26.877

(1) Classification of Credits to Employees:

	June 30,	June 30, 2014		, 2013
Qualification	Consumption	Provision	Consumption	Provision
A \$	15.941	159	16.287	163
В	122	4	44	1
С	92	19	90	18
D	106	53	73	37
E	64	64	44	44
\$	16.325	299	16.538	263
Below the movement of provisions for other				
asset, six months operational periods::		J	un. 30-14 E	Dec. 31, 2013
Initial balance	\$		1.225	675
Provision charged to expenses			484	786
Reimbursement of provisions			(382)	(236)
Goods to Place in Leasing Contracts	\$		1.327	1.225

(14) Deposits and Payabilities

Comprised by Time Deposit Certificates and deposits and other payables.

Below the composition of Time Deposit Certificates (by placement term at the time of constitution):

Legal Tender:	Jun. 30-14	Dec31-13
Less than 6-month issued		
	\$ 1.487.568	1.007.942
Equal to 6-month and less than 12-month issued	804.319	604.189
Equal to 12-month and less than 18-month issued	99.224	178.236
Equal or more than 18-month issued	2.469.907	1.992.906
	\$ 4.861.018	3.783.273

Other deposits and payables in legal tender and foreign currency are itemized below:

Legal Tender:	Jun. 30-14	Dec. 31, 2013
Deposits and bank current accounts	4.810.692	5.572.881
Saving Deposits	9.857.874	8.317.776
Special Saving account	3.727	2.508

Trust Funds and especial accounts				\$	8.670	6.680
Banks and correspondents				Ŷ		
•					270	163
Especial deposits Payabilities for bank services					24.853 118.552	25.409 208.380
rayabilities for ballk services				\$	14.824.638	14.133.797
Foundation Common and						
Foreign Currency: Deposits in Bank current accounts					7.669	8.229
Banks and correspondents					42.401	14.168
Payabilities for bank services					37.718	23.275
				\$	87.788	45.672
				·	14.912.426	14.179.469
Total Deposits and payables					19.773.444	17.962.742
		June 30), 2014			
Maturity Liabilities and		Up to	Between	Between	More	Total
Payables		1 year	1&3	3 & 5	than	
			years	years	5 years	
Time Deposit Certificates	\$	2.365543	1.677.424	8.041	810.010	4.861.018
Other deposits and Payables	•	14.9112.426	-	-	-	14.9112.426
	\$	17.277.969	1.677.424	8.041	810.010	19.773.444
		December	r 31, 2013			
Maturity Liabilities and		Up to	Between	Between	More than	Total
Payables		1 year	1 & 3 years	3 &5	5 years	
Tine Deposit Certificates	\$	1,764,352	1.200.8710	years 8.041	810.010	3.783.273
Other deposits and Payables	φ	14.179.469		0.041		14.179.469
	\$		1.200.8710	8.041	810.010	

On June 30, 2014 and December 31, 2013 the deposits in legal tender have and ordinary cash position as follows

	Cash position
Deposits and at sight and before 30-day payable	11,0%
Deposits of public national entities	11,0%
Deposits after 30-day payable	11,0%
Certificates of Time Deposit less than 540 days	4,5%
Ordinary saving deposits	11,0%
Savings time deposits	11,0%
Fiduciary deposits and creditors	11,0%
Bonds of general guarantee and other less than 540 days	4,5%
Commitments of negotiated investment repurchase and negotiated portfolio	11,0%

Under External Resolution N° 11 dated October / 2008 the Board of Directors of the Central Bank, established an ordinary unique cash to credit entities over the amount of each type of call deposits in legal tender.

(15) Passive Positions in Monetary Market Operations and Related

Below the detail of passive positions in monetary and related market operations:

		June 30, 2014	December 31, 2013	
Legal Tender	Balance	Annual effective rate	Balance	Annual effective rate

Transfer commitments in open repo operations	\$ 300.000	3.94%	350.061	3,20%
Commitments originated in short-term positions simultaneous operations	19.456	-	12.162	-
Investment transfer commitments in simultaneous operations	554	2.50%	40.392	1.59%
	\$ 320.139		402.615	
Foreign Currency				
Investment transfer commitments in				
simultaneous operations	\$ 52.507	1,55%	49.805	2,02%%
Overnight operations	310.689	0,26%	129.136	0,34%
	\$363.196		178.941	
	\$ 683.335		581.556	

(16) Credits from Banks and other Financial Obligations

Below the detail in legal tender and foreign currency converted to legal tender:

	Ju	ne 30, 2014		
			Long-Term	
		Short-term	(More than 1	
Entity		(1 year)	year)	Total
Banco de Comercio Exterior	\$	113.403	186.224	299.627
Fondo para el Financiamiento del Sector				
Agropecuario FINAGRO		19.282	80.200	99.482
Financiera de Desarrollo Territorial S.A.		88.821	319.646	408.567
FINDETER				
Overseas Banks (1)		1.101.547	128.634	1.230.181
Others		39		39
	\$	\$ 1.323.192	714.704	2.037.896
	_			
	Dece	mber 31, 2013		
		a	Long-Term	
		Short-term	(More than 1	
Entity		(1 year)	year)	Total
Banco de Comercio Exterior	\$	121.699	199.206	320.905
Fondo para el Financiamiento del Sector				
Agropecuario FINAGRO		20.134	90.238	110.372
Financiera de Desarrollo Territorial S.A.				
FINDETER		60.344	368.499	428.843
Overseas Banks:		4 000 507	E0 70E	1 146 202
Overseas Darks.		1.093.507	52.795	1.146.302

1) At the closing June 30 /2014 an operation with Panama Banco de Occidente was made for Cop \$23.549MM at. 1% EA fixed rate.

The operations in foreign currency are indexed at the Libor at 1.17 % EA weighted rate, where a ceiling Libor+5.8 % EA and Libor+ 0.6 % EA floor rate was recorded.

For rediscounted obligations in legal tender the ceiling rate is DTF + 4,4% and the floor rate is DTF +0,5%.

As of June 30, de 2014 and December 31, 2013, bank credits and financial obligations generated expenses on account of interest for \$28.623 and \$29.417 respectively.

With the national and foreign banks, financial obligations are backed-up by a frame agreement where the guidelines of the credit granted are defined, without the need of any guarantee by the entity to assign the credit.

(17) Accounts Payable

The detail of interest payable is as follows:

Interest		
	Jun. 30-14	Dec, 31-13
Deposits and Payabilities	\$ 40.582	52.882
Currency market operations	9	3
Credits of banks and other financial obligations	4.546	5.422
Investment titles outstanding	23.020	17.274
Other	7.893	8.330
	\$ 76.050	83.911
Commissions and fees	1.711	1.562
Others		
Patrimony tax (1)	\$ 16.886	33.772
Other tax	1.907	8.678
Dividends and Surplus by payment (2)	66.732	63.602
Contribution on Financial Transactions	7.382	12.078
Promising Purchasers	5.970	-
	3.946	1.249
Payment Suppliers	128.743	134.970
Withholdings and labor Contributions	36.307	67.188
Insurance Premiums	21.064	17.645
Tax collection	71.330	29.456
Checks drawn and uncashed	2.987	2.591
Payments to third parties - Occired	5.473	8.649
Capital Security Bonds	3.152	3.167
Capital Peace Bonds	14.035	14.040
Forwards NDR without delivery	115	780
Fondo Nacional de Garantias	7.153	5.800
Sundry	23.014	13.263
	\$ 416.196	416.928
Total	\$ 493.957	502.401

(1) Patrimony tax shows the following detail during the six-month periods:

	Jun. 30-14	Dec, 31-13
Patrimony tax declared	\$ 135.087	135.087
Amortization and payment	(118.201)	(101.315)
Balance payable and amortizable	\$ 16.886	33.772

(2). The movement of dividends and surplus payable of the 6-month period is itemized below:

	Jun. 30-14	Dec, 31-13
Opening balance	\$ 63.602	62.089
Plus: Dividends decreed	128.149	121.602
Less: Dividends paid and reclassifications	(125.019)	(120.089)
Closing balance	\$ 66.732	63.602

(18) Outstanding Investment Certificates

- a. Issue of Subordinate Ordinary Bonds in, 2007 I, 2012 I and 2013 I. Issue of Ordinary Bonds in 2008, 2009, 2010, 2011 (two issues), 2012 II, 2013 (two issues) 2013 II and 2013 III and 2014 I
- b. Amount authorized to issue

Year	Amount
2007	\$ 80,000
2007	\$ 300,000
2008	\$ 250,000
2009	\$ 500,000
2010	\$ 550,000

2011 I	\$ 400,000
2011 II	\$ 247,120
2012 I	\$ 200.000
2012 II	\$ 300.000
2013 I	\$ 200.000
2013 II	\$ 253.390
2013 III	\$ 350.000
2014 I	\$ 350.000

NOTA: The issue made in 2007 for \$80,000 was made in two dates, the first was made on August 9, 2007 with placed amount of \$50,500 and the second issue was made on February 25, 2008 for total amount of \$29,500 corresponding to the issued in 2007.

Similarly, the issue made in 2010 was made in two spans, for total amount of \$550,000. The first on November 25, 2010 for \$359.500 placed and the second one made on May 10, 2011 for \$190,450 placed.

- c. Holders' legal representatives are Fiduciaria la Previsora S.A. and Helm Fiduciaria S.A.
- d. For 2007 issues (\$80.000), 2010 (\$550.000), 2011 (\$400.000 and \$247,120), 2012 (\$200.000 and \$300.000) and 2013 (\$200.000, \$253.390 and \$350.000) value and minimum investment is for \$10.000.000 and \$10.000.000 (in Col\$), respectively. For 2007 issues (\$300.00), 2008 (\$250.000) and 2009 (\$500.000) the nominal amount and minimum investment is \$100.000 and \$1.000.000 (in pesos) respectively
- c The following is the detail of the series, term, in months, return and balances in the outstanding balances in bonds:

Year	Series	Term (months)	Return	Jun. 30-14	Dec. 31-13
2006	One-time	84	IPC + 5.58	75.000	75,000
2006	С	85	IPC + 5.75	44.680	44,680
2007	One-time	84	IPC + 5.90	50.500	50,500
2007	С	85	IPC + 6.60	53.841	53,841
2008	One-time	84	IPC + 5.90	29.500	29,500
2008	В	60	DTF + 3.10	112.983	112,983
2008	С	85	IPC + 5.90	21.024	21,024
2008	С	121	IPC + 7.00	52.903	52,903
2009	С	60	IPC + 5.00	50.086	50,086
2009	С	121	IPC + 5.75	1.000	1,000
2009	С	85	IPC + 6.00	123.450	123,450
2010	В	36	IPC + 2.72	242.660	242,660
2010	В	60	IPC + 3.15	134.500	134,500
2010	С	60	DTF + 1.35	6.000	6,000
2010	D	36	IBR + 1.42	166.840	166,840
2011	В	36	IPC + 2.49	61.900	61,900
2011	В	60	IPC + 3.05	39.300	39,300
2011	D	36	IBR + 1.50	298.800	298,000
2011	А	36	FIXED 6.65 E.A.	5.380	5,380
2011	A	60	FIXED 7.25 E.A.	12.760	12,760
2011	В	60	IPC + 4.00	59.180	59,180
2011	В	84	IPC + 4.20	32.000	32,000
2011	В	120	IPC + 4.50	134.300	134,300
2011	D	36	IBR + 1.80	3.500	3,500
2012	В	84	IPC + 4.34	80.000	80.000
2012	В	120	IPC + 4.65	120.000	120.000
2012	В	120	IPC + 4.10	100.950	100.950
2012	В	180	IPC + 4.27	149.050	149.050
2012	С	36	DTF + 1.67	50.000	50.000
2013	В	144	IPC + 3.58	200.000	200.000
2013	В	84	IPC + 2.90	19.540	19.540
2013	В	180	IPC + 3.10	2.750	2.750
2013	D	36	IBR + 1.30	231.100	231.100
2013	D	24	IBR + 2.08	218.200	218.200
2013	В	48	IPC + 3.89	70.750	70.750
2013	В	84	IPC + 4.35	61.050	61.050

2014	D	36	IBR + 1,39	150.030	-
2014	В	84	IPC + 3,70	122.180	-
2014	В	120	IPC + 4,00	77.790	-
				\$ 2.412.527	2.473.313

(19) Other Liabilities

Below the detail of other liabilities:

Consolidated Labor Obligations:

consolidated Labor Obligations.		
	Jun. 30 – 14	Dec. 31-13
Labor Obligations (1)	\$ 39.957	43.550
Income received in advance (2)	8.277	9.731
Deferred credits (2)	16.755	10.149
Pensions retirement (3)	3.374	3.522
Letter of Credit deferred payment	3.318	-
Deferred income tax	93.478	64.400
Accounts paid	2.586	2.252
Credits to apply to obligations	18.245	19.914
Other	6.337	4.575
	\$ 192.327	158.093

(1) The movement of labor obligations is as follows:

		Accrued	Paid up	
	Dec. 31 - 13	Semester	Semester	Jun. 30-14
Unemployment	\$ 12.477	7.820	(12.462)	7.825
Interest on		552	(1.629)	538
unemployment	1.615		. ,	
Vacations	9.810	4.847	(3.888)	10.769
Other benefits fringe			. ,	
benefits	19.648	7.563	(6.386)	20.825
	\$ 43.550	20.772	(24.365)	39.957

(2) The movement of income received in advance and deferred credits is as follows

	Dec. 31 - 13	Charges	Credits	Jun. 30-14
Interests	\$ 4.955	(14.830)	13.666	3.791
Deferred income for		. ,		
Restructured portfolio	5.922	(1.087)	7.078	11.913
Profit on sale of asset	3.100	(1.008)	748	2.840
Credit Portfolio given		. ,		
in UVR	-	(260)	1.110	850
Other concepts	5.903	(22.238)	21.973	5.638
·	\$ 19.880	(39.423)	44.057	25.032

(3) The movement of liabilities for retirement pensions is as follows

	Actuarial Calculation	
June 30, 2013	\$ 3.704	
Amortizations during semester	40	
Payments made during semester	(222)	
December 31, 2013	\$ 3.522	
Amortizations during semester	68	
Payments made during semester	(216)	
June 30, 2014	\$ 3.374	

Pensional liabilities has semestral actuarial studies; the last of which was conducted with closing June 2014.

(20) Estimate Liabilities and Provisions

Below estimated liabilities detailed:

		Jun. 30-14	Dec. 31 - 13
labor obligations	\$	68	_
Income tax payable	Ψ	75.541	3.437
Commerce & Industry tax and other		5.654	9.226
Contributions and affiliations		4	312
Fines and sanctions, lawsuits, indemnities, and claims		4.131	3.97
Accrual ATH		-	277
Deposit insurance provision		-	12.473
Others		-	366
	\$	85.398	29.228

(21) Equity Capital

Capital stock authorized is 200.000.000 stocks Col\$30 par value each. These stocks are common.

The number of common outstanding shares as of June 30/2014 and December 31/de 2013 is 155.899.719.

(22) Reserve

Below the detail of reserves:

Legal Reserve	Jun. 30-14	Dec. 31 - 13
Appropriation of profit (1)	\$ 1.604.753	1.491.046
Premium in placement of stocks	720.445	720.444
	\$ 2.325.198	2.211.490
Occasional Reserves		
Credit portfolio protection	\$ 25	25
Fiscal Dispositions	154.491	155.193
·	\$ 154.516	155.218
	\$ 2.479.714	2.366.708

(1) Includes \$ 272,018,5 million for Patrimony revaluation.

(23) Contingent Accounts

Below the detail of contingent accounts:

-	Jun. 30-14	Dec. 31 - 13
Credits:		
Bank Guarantee	594.518	632.409
Letter of Credit	79.790	52.044
Approved and non-reimbursed credits	1.645.033	1.676.356
Opening of credit	2.577.732	2.428.091
Obligations in options	128.712	89.620
Other creditor contingencies	6.878	12.025
•	\$ 5.032.663	4.890.545
Debit:		
Interest of credit portfolio	\$ 49.183	44.006
Interest of Financial leasing	13.391	15.231
Indexation of financial leasing operations	135	4
Rent Payment and Penalty of Leasing Contracts	4.833	5.969
Rights in options – speculation	138.888	138.978
Rent Payment Receivable (1)	5.979.663	6.001.240
Call Options Receivable	318.030	307.076
Values delivered in Repo and simultaneous operations	360.371	431.969
Other debts contingences	4.005	1.993
~	\$ 6.868.499	6.946.466

(1) Below the detail of rent receivable:

June 30, 2014

Category of Risk

Category of Risk

	Financial Rent receivable	Operating Rent receivable	Total
Commercial	5.546.047	422.938	5.968.985
Category A Normal	\$ 5.304.834	413.396	5.718.230
Category B Acceptable	135.416	3.720	139.136
Category C Appreciable	46.614	5.507	52.121
Category D Significant	28.555	305	28.860
Category E Unrecoverable	30.628	10	30.638
Consumption	10.678	-	10.678
Category A Normal	\$ 9.725	-	9.725
Category B Acceptable	339	-	339
Category C Appreciable	247	-	247
Category D Significant	137	-	137
Category E Unrecoverable	230	-	230
	\$ 5.556.725	422.938	5.979.663

December 31, 2013

	Financial Rent receivable	Operating Rent receivable	Total
Commercial	5.552.363	438.315	5.990.678
Category A Normal	\$ 5.179.910	425.713	5.605.623
Category B Acceptable	181.414	11.993	193.407
Category C Appreciable	51.077	380	51.457
Category D Significant	82.265	90	82.355
Category E Unrecoverable	57.697	139	57.836
Consumption	10.562	-	10.562
Category A Normal	\$ 9.592	-	9.592
Category B Acceptable	192	-	192
Category C Appreciable	285	-	285
Category D Significant	317	-	317
Category E Unrecoverable	176	-	176
	\$ 5.562.925	438.315	6.001.240

(24). Memorandum Accounts

Below memorandum accounts itemized:

Debit:	Jun. 30-14	Dec. 31 - 13
Goods and values delivered in custody	\$ 9	9
Goods and values delivered in guarantee	40.348	24.063
Valuation of goods received in payment	10.982	9.632
Remittances sent to collection	2.782	2.932
Unpaid negotiated checks	-	525
Written-off asset	1.095.082	1.174.382
Unused credits in favor	1.098.344	1.644.377
Amortized Investment titles	2.611.165	2.200.379
Assets inflation adjustment	37.687	37.925
Credits to Holding, affiliates & related companies	31	136

Contra Cyclic Reimbursement Provision Other	\$	4.528 289.645 365.829	
			11.8
Contra Cyclic Reimbursement Provision			
		437	5
Refund provisions of leasing		965	1.9
Refund provision of credit portfolio		208.240	203.8
Management charge business banking Refund of provisions accounts receivable		2.903	2.0 17.8
Return insurance polices		20.583 2.903	18.5 2.6
Management charge personal banking		2.230	2.2
Reimbursement accounts payable		2.841	3.5
ATM service		4.716	4.9
Study credit projects		47	
National consignment		2.006	2.2
MasterCard management charges		898	1.1
Credencial management charges		16.659	16.8
Cablegrams, portages, telephone		1.284	1.3
Commercial information	Ŧ	200	2
Checkbook sale	\$	10.362	10.4
		Jun. 30-14	Dec. 31 -
		76.184	79.5
Other Corporate Bodies	Ψ	60216	63.8
Dividends and Participations Affiliates and Subsidiary companies	\$	15.968	Dec. 31 - 15.6
		Jun. 30-14	Dec. 31 -
(25) Other Operational Income - Below other operational income itemized by 6-month periods:			
	\$	42.875.499	39.563.6
Other creditor memorandum accounts		930.734	371.5
Subsidiaries		86.467	94.1
Recip. Oper. affecting income with Parent Companies &		195.909	020.9
and Subsidiaries		795.909	828.9
Recip. Operations affecting Equity with parent companies		959.369	591.0
Subsidiaries		959.369	591.8
Ranking of portfolio (Capital Interest and Other) Recip. Passive Oper. With Parent Companies and		21.075.492	20.112.9
Qualification of housing portfolio		71.296	32.2
Equity fiscal value		3.539.670	3.249.4
Investment returns		52.906	
Capitalization by equity revaluation		225.565	225.5
Equity indexation before 1/1/11		225.565	225.5
Recovered of written-off Asset		32.051	24.0
Collections received		13.692	7.4
Goods and values received other guarantees		3.283.012	2.764.0
Goods and values received fit guarantee		6.740.953	6.448.5
Guarantees pending to be paid		449.446	3.350.1
Goods and values received in custody Goods and values received in guarantee future credits	\$	968.587 3.424.785	791.6
Credit:	¢	000 507	704.0
•	\$	37.688.330	33.086.3
Other debit memorandum accounts		139.368	132.0
companies and subsidiaries		6.759	4.9
Recip. Active Oper. affecting Expenses and cost with parent			
Recip. Active Oper. with parent companies and subsidiaries		1.594.094	1.535.5
Investment available/via certificates of indebtedness		539.012	446.0
Investments to maintain up to maturity		660.820	591.6
Investments negotiable in certificates of indebtedness		2.141.636	1.545.8
Provision persons in agreement with creditors		21.209.213	25.514.0
Property and equipment fully depreciated Fiscal value of asset		114.313 27.269.273	97.1 23.314.6
		11/212	07 1

(26) Other Operational Expense

Below the detail of operational expense other by 6-month periods:

	Jun. 30-14	Dec. 31 - 13
Cleaning & Watching Service	\$ 5.063	5.184
Advertising and Propaganda	16.893	20.274
Public Relations	210	257
Utilities	13.247	13.468
Electronic Data Processing	3.781	1.457
Travel Expenses	3.618	3.960
Transportation Expenses	3.532	3.903
Stationery	2.926	3.143
Grants	525	714
Personal Training	1	1.655
Coffee-house expenses	1.573	1.816
Minor fixings	194	265
Cash Preparation	1.041	873
Hospitality expenditures to employees	31	1.256
Information and Credit	416	2.355
Other Outsourcing Services	4.328	6.811
Petty-cash costs	74	80
Marketing - cardholders	-	8.493
Photocopies	67	66
Subscription and Reference Books	103	124
Fees	14.223	11.062
Contributions and Membership	26.503	27.531
Maintenance & Repair	5.024	4.814
Customization and Installation	1.008	1.403
Taxes	55.989	60.737
Rents	21.381	20.666
Insurance	25.835	25.534
Other	30.068	11.309
	\$ 237.654	239.210
Operational Returns repo, simultaneous, transient		
transfer of securities and other interest	\$ 74.641	83.094
	\$ 312.295	322.304

(27) Other Non-Operational Income

Non-operational incomes by 6-month periods are itemized below:

	Jun. 31-14	Dec. 31 - 13
Profit on sale		
Property and equipment	63	95
Goods received in payment	2.412	1.306
Goods written-off	32.051	24.026
Refund of provisions property and equipment and	166	37
other		
Refund of provisions goods receiving in payment	4.211	2.943
Recover for sinister	2.287	3.942
Refund other provisions	3.088	832
Other Recoveries	486	39
Renting	\$ 982	963
Other	12.646	895
	\$ 58.492	35.078

(1) Correspond to non-operational income as of June 30/2014 on account of deposit insurance reimbursement for \$12.228 MM.

(28) Non-operational expenses

Non-operational expenses for 6-month periods are itemized below:

	Jun. 30-14	Dec. 31 - 13
Loss on sale of goods received in payment	\$ 1.333	1.283
Loss on sale of property and equipment and other asset	15	7
Fines and penalties and lawsuits:		
Labor Claims	-	79
Other	1.571	827
Loss for sinister	3.183	4.723
Expenses of goods received in payment	403	516
Fess and other legal expenses	-	56
Expenses of contracts	441	412
Other	1.147	1.906
	\$ 8.093	9.809

(29) Income and Complementary Tax

The following is the conciliation between accounting profit before tax over the income and CREE, the taxable income estimated by six months periods end on June 30, 2014 and December 31, 2013:

a) Current income tax Profit before Income Tax		Jun. 30-14	Dec. 31 - 13
Plus (less) items increasing (decreasing) fiscal profit:	\$	356.374	318.275
Fines and sanctions		1.571	906
Non-deducible provisions		3.601	9.569
Amortization deferred depreciation		165	7.137
Especial deduction in Productive Fixed Asset Investment of 30%		(15.818)	(38.745)
Other non-deductible expenses		45.932	52.168
Net difference, income between accounting valuation and fiscal investment valuation of the investments		(30.802)	(14.340)
Forward contract valuation, net		(35.878)	(7.973)
Accrued dividends 2012, payable and not registered in 2011		8.521	-
Mercantile credit amortized		805	795
Other tax deductions		(18.895)	(21.953)
Dividends and participations non taxed		(82.615)	(79.508)
Exempt Income		(23.207)	(24.160)
Taxable Base current income tax	\$	209.754	202.170
a) Equity income tax - CREE		Jun. 30-14	Dec. 31 - 13
Profit before Income Tax	•		
Plus (less) items increasing (decreasing) fiscal profit:	\$	356.374	318.275
Fines and sanctions		1.571	906
Non-deducible provisions		3.601	9.569
Amortization deferred depreciation		165	7.137
Grants		525	665
Other non-deductible expenses		45.505	45.916
Net difference, income between accounting valuation and fiscal investment valuation of the investments		(30.802)	(14.340)
Forward contract valuation, net		(35.878)	(7.973)
Accrued dividends 2012, payable and not registered in 2011		8.521	(
Mercantile credit amortized		805	795
Other tax deductions		(18.895)	(21.953)
Dividends and participations non taxed		(82.615)	(79.508)
Exempt Income		(2.173)	(2.135)
Taxable Base Equity income tax - CREE	\$	246.704	257.354
Current income tax 25%		55.438	50.543
Equity Income tax – CREE 9% (1)		22.203	23.162
Deferred Tax		20.616	3.929

Excess of income tax provision	900	(514)
Total Income Tax	\$ 96.157	77.120

(1) According to Act 1607 / 2012 as from January 01 / 2013 the equity income tax (EIT) a rate of (9%) for 2013 to 2015 operational periods and (8%) for 2016 and forward, the income tax will have diminution of the rate, going from (33%) down to (25%).

As from September 1/2013 the self-withholding system of CREE was implemented by Decree 1828 of August 27/2013, establishing the quality of self-withholder agent to the Bank.

Deferred tax results from the following temporary differences between accounting and fiscal accrual:

Provisions, Net for:	Jun. 30-14	Dec. 31 - 13
Industry and commerce	\$ 706	(962)
Property Tax	-	2
Forwards Valuation	-	2.711
Total deferred tax receivable	706	1.750
Amortization Mercantile Credit	(274)	(270)
Forwards Valuation	12.198	-
Investment Valuation	10.473	4.876
Deferred Depreciation	(2.487)	(2.426)
Total deferred tax payable	19.910	2.179
Net deferred tax payable	\$ 20.616	3.929

The Bank determines the debit and credit deferred tax at 34% rate (25% for income tax and 9% for income tax for the equity - CREE).

b) The following is the accounting and fiscal net worth reconciliation:

	Jun. 30-14	Dec. 31 - 13
Accounting Equity	\$ 3.956.104	3.803.443
Plus (less) items increasing (decreasing) equity for tax		
purpose:		
Fiscal readjustment of fixed asset, net	24.130	18.739
Estimate liabilities & provisions involving no fiscal liabilities	85.398	25.791
Provisions of asset involving no fiscal diminution	18.129	16.388
Accrued deferred tax payable	93.478	64.400
Other net asset	(41.382)	(63.592)
Accounting valuation of net fixed asset	(306.705)	(302.932)
Accrued deferred tax receivable	(2.136)	(2.842)
Accrued deferred depreciation	(61.998)	(71.339)
Fiscal Equity	\$ 3.765.018	3.488.056

Income tax returns of the tax 2013 and 2012 are within the legal term of revision by National Tax Administration.

The company is subject to patrimony income and surtax established for 2011 operational period by the Act 1370 / 2009 and the Legislative Decree 4825 / 2010 at 6% rate, settled over net patrimony on January 1 / 2011.

(30) Technical Patrimony

The technical patrimony may not be less that nine point zero percent (9.0%) of asset in weighted legal tender and foreign currency by credit risk level and market, as provided in article 2.1.1.1.2 of Decree 1771/2012, before Decree 2555/2010. The individual compliance is verified on a monthly and quarterly basis in a consolidated manner with the subsidiary companies in Colombia, supervised by Colombia Finance Superintendence and financial affiliates abroad.

Asset risk qualification in each category is made applying the percentages determined by Finance Superintendence to each item of the asset, credit contingent accounts, business and fiduciary assignments established in the Account Unique Plan

The Bank shows the indicators below:

Technical Patrimony			Jun. 30-14	Dec. 31 - 13
Basic Patrimony		\$	2.325.796	2.212.882
Additional Patrimony		,	903.660	970.887
Technical Patrimony		\$	3.229.456	3.183.769
Ceiling of Asset growth				
Less:				
Asset and contingencies weighted per risk level				
Category II	20%		126.244	86.151
Category III	50%		497.975	455.500
Category V	80%		3.082.611	3.029.173
Category VI	90%		267.353	300.000
Category VII	95%		3.118	3.085
Category VIII	100%		19.693.061	18.588.042
Category IX	110%		142.316	112.173
Category X	120%		15.401	45.268
Category XI	130%		1.286	13.373
Total weighted asset and contingencies		\$	23.829.365	22.633.014
Value market risk		\$	1.898.972	1.246.015
Solvency Ratio		%	12.55	13,33

(31) Transactions with Stockholders, Directors and Related Parties

On June 30, 2014 and December 31, 2013 the Bank had loans with stockholders and directors; Those operations are made under the general conditions prevailing in the market for similar operations, as follows:

Grupo Aval Acciones y Valores S.A. Liabilities:		Jun. 30-14	Rate	I	Dec. 31 - 13
Deposits and accountabilities 4.07%	\$	13.344	3.68%	\$	197.595
Accounts Payable Dividends	φ	46.287	5,00 /0	φ	43.876
š	\$	59.631			241.470
Income					
Interest saving Deposits		76	-		78
Expenses					
Interest		1.401	-		819
Fees		7.143	-		4.643
	\$	8.544			5.463

Transactions with Related Parties

The balances and transactions with related-parties are itemized below, operations made with associated companies at the market prices and rates for the terms thereof:

June 30, 2014

Banco de Occidente	Banco de Occidente Panamá S.A	Fiduciaria de Occidente S.A	Occidental Bank Barbados Ltd.	Ventas y Servicios S.A
Asset				
Available	75.275	-	-	-
Investments	53.011	88-402	32.927	5.342
Credit Portfolio	-	-	-	14
Accounts Receivable:	-	-	-	1.738
Valuations	11.426	73.391	22.269	2.718
Liabilities				
Deposits & Demands	-	202	21	1.746
Interbank Funds Purchased	241.086	-	52.507	-
Transfers committed	482.129	-	-	-

Accounts Payable	6	-	-	1.070
Net Worth Non-realized Profit or Loss Income	11.426	73.391	22.269	2.718
Interest	-	-	-	17
Commissions Dividends	-	89 13.167	- 2.087	50 714
Rent Other	-	66 6	- 94	- 2
Expense Interest	3.574	27	430	_
Interbanking Funds	180	-		-
Other	-	-	-	17.402

December 31, 2013									
Banco de Occidente	Banco de Occidente Panamá S.A	Fiduciaria de Occidente S.A	Occidental Bank Barbados Ltd.	Ventas y Servicios S.A					
Asset									
Available	\$ 22.572	-	-	-					
Investments	54.297	75.234	31.649	4.325					
Credit Portfolio	-	-	-	10					
Accounts Receivable:	-	23	-	888					
Valuations	7.176	41.422	19.423	2.230					
Liabilities									
Deposits and Demands	-	1.783	23	1.022					
Interbank Funds Purchased	77.111	-	49.746	-					
Transfer Commitments	396.980	-	-	-					
Accounts payable	1	-	-	4.066					
Patrimony									
Unrecognized Profit or Loss	7.176	41.422	19.423	2.230					
Income	-	-	-	56					
Interest	-	85	-	44					
Commissions	-	15.675	-	-					
Dividends	-	4	-	-					
Profit Leasing Sales	-	64	-	-					
Rent	-	12	80	2					
Other									
Expense									
Interest	2.161	-	540	-					
Other	-	-	-	18.311					

Operations with Related Companies – Grupo Aval Entities

As of June 30, 2014							
Entity		Asset	Liabilities	Equity	Income	Expense	
Banco de Bogotá S.A.	\$	10.330	-	-	39	132	
Banco AV Villas S.A		22	32	-	1.314	344	
Banco Popular S.A		-	2	-	677	670	
ATH S.A		1.366	10	1.103	-	782	
Fiduciaria Bogota S.A		25	-	-	-	-	
Pensiones y Česantias							
Porvenir S.A.		386.405	59.268	65.888	25.154	-	
Corficolombiana S.A.		1.118.154	52.786	728.955	34.107	417	
Leasing Corficolombiana		-	30	-	-	-	
S.A.							
Fiduciaria		-	2.907	-	41	73	
Corficolombiana S.A.							

Casa da Dalas C.A	0 5 4 7	2 002	(07)	24	24
Casa de Bolsa S.A. Banco corfivalle Panamá	2.547	2.993 23	(37)	34	24
S.A	-	23	-	-	-
S.A Al Popular S.A.		6		1	33
Seguros Alfa S.A.	-	7.242	-	1	
Seguros de Vida Alfa	-	58.118	-	- 11.677	-
Vidalfa S.A.	-	50.110	-	11.077	-
Gestión y Contacto S.A.	174	_	99	_	_
Hoteles Estelar S.A.	1.343	3.204		680	958
Cia Hotelera Cartagena	457	5.204		20	300
de Indias	-07			20	
Inca S.A	_	297	_	-	9
Tejidos Sintéticos De		201			Ũ
Colombia S.A.	-	26	-	-	-
Pajonales S.A.	12.620	26	-	56	-
Grupo Aval S.A.	-	59.631	-	76	8.544
Promotora Santamar S.A	-	201	-	-	-
Mavalle S.A.	-	175	-	-	-
Manuf. Terminadas					
Mantesa S.A.	306	-	-	17	-
Coninvial S.A.	-	33	-	-	-
Coviandes S.A	-	2.651	-	-	-
Pizano en					
Reestructuración S.A.	17.988	-	(98)	800	-
Goajira SAS	-	156	-	-	-
Concesionaria					
Panamericana S.A.	-	25	-	-	-
Peajes Electrónicos S.A.	-	3	-	-	-
Concesiones CCFC S.A	-	1	-	-	-

Operations with related companies are at market conditions.

	As of Dece	ember 31, 2013	3		
Entity	Asset	Liabilities	Equity	Income	Expense
Banco de Bogotá S.A	\$ 4.773	35	-	43	110
Banco AV Villas S.A	167	9	-	1.194	729
Banco Popular S.A	-	-	-	387	360
ATH S.A	1.350	124	1.087	-	726
Fiduciaria Bogota	17	-	-	-	-
Pensiones y Cesantías					
Porvenir S.A	373.404	477	63.055	22.246	-
Corficolombiana S.A	1.129.167	15.859	764.860	42.245	273
Leasing Corficolombiana	-	5.000	-	-	-
S.A					
Fiduciaria Corficolombiana	-	939	-	129	49
S.A					
Casa de Bolsa S.A.	2.517	1.502	(67)	27	26
Banco Corfivalle Panamá	-	15	-	-	-
Al Popular S.A.	25	6	-	-	-
Seguros Alfa S.A.	2	13.794	-	20	-
Seguros de Vida Alfa Vidalfa					
S.A	1.628	28.596	-	11.986	-
Gestion y Contacto	192	-	66	-	-
Hoteles Estelar S.A.	508	4.821	-	977	523
Cia Hotelera Cartagena de	505	-	-	22	-
Indias					
Inca	-	896	-	-	10
Tejidos Sintéticos De					
Colombia S.A.	-	-	-	2	-
Pajonales S.A.	11.972	88	-	102	-
Grupo AvaL	-	241.470	-	78	5.463
Promotora Santamar S.A	-	38	-	-	-

Mavalle S.A.	-	175	-	-	-
Valora S.A.	-	1	-	-	-
Manuf. Terminadas Mantesa					
S.A.	392	-	-	26	-
Coninvial S.A.		41	-	-	-
Coviandes S.A	-	2.014	-	-	-
Pizano en Reestructuración					
S.A.	17.478	-	(130)	810	-
Episol	-	-	-	-	13
Agro Sta Helena SAS	-	-	-	-	-
Guajira SAS	159	-	-	-	-
Plantaciones Sta Rita SAS	-	10	-	-	-
Hevea De Los Llanos SAS	-	10	-	-	-
Concesionaria					
Panamericana S.A.	-	24	-	1	-
Peajes Electrónicos	-	7	-	-	-

Operations with related companies are at market conditions.

(32) Disclosure of Risks Administration related to risk management Liquidity Risk

In the first half-year 2014, a positive Liquidity Risk Indicator (LRI) is highlighted with stable tendency; for the indicator at 7 days 4.1 billion is observed and at 30-day COP3.5 billion, such levels higher than those occurred in the precedent semesters. This indicator is mainly represented by an excellent level of net asset the average of which is COP4.3 billion, that given the net liquidity requirements at 7 and 30 days, located in an average of COP253.139 Million at 7 days and COP834.723 Million at 30 days, and represent 1,882% y 530% mean Liquidity Ratio, respectively calculates as Liquid Assets over the requirement of liquidity. The Early Alert Indicator which aid to manage in an early basis any alert of liquidity risk, showed across the semester stable levels and within the ranges considered as normal conditions.

Market Risk

The measurement made through the calculation of Risk Value reflected a mean exposure level of \$131.952 million in the first half-year 2014, such level located within the limits set forth. The fixed income portfolio located in and average of \$3.1 billion, continues to be represented mainly by non-Colombian Government Certificates (92%) and maintains a mean maturity according to the structure of 37 months portfolio.

Objective of Risk Management

The objective is to maintain in the organization a risk control and management culture allowing for the conduction of the different business of the Bank in the commercial and treasury activities within reasonable and measurable exposure margins, preventing from negative impact and supporting the generation of economic value.

Legal Framework

All activities carried out in developing a proper market risk management, shall be consistent with the Basic Accounting Financial Circular Letter C.E. 100, 1995, specially related to the following sections:

- Chapter I: Classification, Valuation and Investment Valuations
- Chapter VI: Criteria and Procedures to Evaluate Liquidity Risk Management (LRMS)
- Chapter XVIII: Derivatives Valuation and Structured Products.
- Chapter XXI: Standards Relative to Market Risk Management System (MRMS)

The risks are defined as follows

Credit and/or Counterpart Risk

Credit risk is defined as the possibility for an entity to incur in loss and impairment of asset value as a result of the failure of clients to timely or efficiently comply with the terms agreed upon in the respective contracts.

In Banco de Occidente credit indebtedness levels, both for commercial operations and treasury operations, are analyzed per credit areas and then subject to the consideration and approval by the appropriate business units, specially by Credit Committee and the Top Management or the Board of Directors.

In the analysis, customers' financial statements are taken into account, at least from the last two operational periods, the cash flow and other elements necessary to make informed decisions. Treasury operations are not independent on other operations assigned to the customers.

Especial emphasis is made on customer's payment capacity, both through cash flow and by the analysis of liquidity ratio, current liabilities participation on sales, company's operative cycle and solvency and the other measures integrating the credit analytical model.

Since 2002 operational period, the Bank started a Project to develop Credit Risk Management System (CRMS), which includes credit risk management procedures and policies, structuring of database with customer's historical information, and customer's behavior, development of models for granting, following up and qualification of customers, estimation of expected loss, among others. This development has been adopted based on regulations changes (Chapter II of Accounting and Financial Basic Circular Letter 100 / 1995 from Colombia Finance Superintendence).

Financial entities need to submit the model (by type of credit) to be approved by Finance Superintendence, before its practical application. Those entities failing to submit the internal model or those ones which internal model has been objected need to apply the reference models developed by Finance Superintendence. The model for commercial portfolio began to take force as from July 1/2007 and that for consumption portfolio began to take force from July 1, 2008. For housing and microcredit the reference models have not been developed as yet.

During the first half-year 2008 the Bank began to develop activities to implement Consumption Reference Model (CRM) for customer qualification and provision estimates according to the Annex 5 of Chapter II of Circular Letter 100 / 1995, as well as the activities to develop the analysis of consumption portfolio harvests since January 2005, based on the External Circular Letter 012, 2008.

On May 2009 the entity concluded the development of activities originated from the recommendations made by Colombia Finance Superintendence, as a result of the evaluation of CRMS internal model, communicated on December 2006, which were grouped into five sources of work: Policies, Procedures, Modeling, Database, and Training. This way the weaknesses found were remedied.

Since October 2009 the Entity is working in line with External Circular Letters 035 of September 2009 and 054 of December 2009, where the new portfolio provisions system is defined, which includes the definition of two components of expected loss (Procyclic Individual Component - PIC) and Contracyclic Individual Component–CIC) and the calculation of four (4) indicators determining if the entity can be located in the cumulative or accumulative phase of its provisions.

For Portfolio tracking and qualification purposes, the Bank applies the reference models defined by Colombia Finance Superintendence.. For Commercial portfolio, in the qualification process, an automatic qualification methodology is used for portfolio which is not individually evaluated, based on models of clients' qualification in function of their likely default, adjusted using macroeconomic and sector factors. This methodology has been implemented since December 2010.

From July 2012, according to the provision in the Circular Letter 026 from Colombia Finance Superintendence, the bank performs the calculations and accounting in a temporary manner from an individual provision additional over consumption portfolio.

Liquidity Risk

Liquidity risk is understood as the contingency of the impossibility to fully and timely comply with the payments in the appropriate dates, due to the deficiency of liquid resources or to the need to assume unusual funding costs.

As from April , 2009 the new chapter VI of "Standards relative to Liquidity Risk Management" began to take force, which derogated the former chapter related to "Criteria and Procedures to Manage Asset and Liabilities" which makes emphasis mainly on Liquidity GAP indicator.

As from October, 2011 and April, 2012 Colombia Finance Superintendence, under External Circular Letter 044, amended the Chapter VI an introduced Liquidity Risk concept.

The degree of exposure to risk is determined by the calculation of Liquidity Risk Indicator (LRI). This indicator compares the level of liquid asset adjusted by market liquidity, Exchange risk (AML), and cash position required against net liquidity requirement (NLR). The major characteristics are the following:

- LRI is calculated on a weekly basis closing date Friday and closing monthly date the last calendar day of the month.
- Net Liquid Asset corresponds to the sum of available, investments negotiable in certificates of indebtedness, investments negotiable in certificates of participation, the investments negotiable for sale in certificates of indebtedness and the investments until maturity. Additionally the securities or coupons transferred to the entity in developing monetary market active operations will make part of Liquid Asset
- Withdrawals of deposits at sight will be adjusted by the Net Withdrawal Factor NWF
- The timeframes are distributed by: less than 7 days, 8 to 15 days, 16 to 30 days, 1 to 30 days, and 31 to 90 days.
- It is considered that any credit entity may be producing a significant exposure to liquidity risk when in a given weekly or monthly report; Liquidity Risk Indicator LRI at one week or 30 days is minus.

Market Risk

The possibility for any credit entity incurs in loss and diminution of technical patrimony as a result of the changes in the price of financial instruments where the entity maintains positions in or off the balance. Such changes in the price of instruments may occur as a result of variations in interest rates, type of changes and other indexes.

Among market risk measurements derivative instruments are also taken into account, which are defined as financial operations the entity may make to purchase or sell asset in the future, such as foreign currency or securities, or financial futures over exchange rates, interest rates, or stock exchange indexes. The most common examples of derivatives are the fixed term contracts or "forwards", the options, futures and swaps, or financial barters. All of them are operations with compliance in the future.

Finance Superintendence of Colombia Standard Model

Standard methodology comprises tour (4) modules, which are separately calculated; such modules are the following:

- Interest rate Risk
- Exchange Rate Risk
- Stock Price risk
- Collective Portfolio Investment Risk

To obtain total exposure to market risk, the results of these modules shall be arithmetically aggregated.

For interest rate and stocks modules, only the treasury book is taken into account. For exchange rate module, bank book positions are also included.

1. Interest Rate Risk Measurement:

Exposure to interest rate risk reflects the risk associated to adverse movements in the market interest rate. Such exposure shall be measured by the entities in a separate manner for positions in Legal Tender, in foreign currency, and in Real Value Units (UVR). The methodology is as follows:

- Calculation of modified length
- Calculation of Sensitivities versus interest rate changes
- Adjustments between bands and zones
- Calculation of interest rate risk for each stair of bands
- Total exposure determination

2. Measuring exchange rate risk:

By this methodology, capital minimum requirement necessary to cover the risks associated to take or maintain positions in foreign currency is calculated, both in the treasury book and in the bank book; In order to calculate exchange rate risk exposure, the controlled entities need to calculate net sensitivity in each currency as the product of net position and the corresponding sensitivity factor.

3. Measuring stock price risk:

Since the objective of positions held in stocks is not the benefit in the short-run of price fluctuations, such positions are not considered as belonging to the book of treasury, and therefore, they are not taken into account to calculate the Value in the Risk.

4. Measuring Collective Portfolio Risk:

For investments in collective portfolios, the exposure to market risk is calculated as the product between risk factor applicable to such fund and the invested position in the factor. The factor of risk applicable corresponds to 14.7%, equivalent to the charge associated to the most risky positions included in the Standard model (stocks).

In order to calculate total exposure to market risk, you must add the exposures obtained for each module of the Standard methodology. The value obtained is computed to calculate Solvency Ration.

Calculation of Risk Value – Internal Model

Calculation of Risk Value of the different portfolios is made using Risk Metrics methodology published by J.P Morgan, the objective of which is to forecast maximum loss level that a portfolio may suffer with 99% confidence level. To calculate daily volatilities, EWMA model is used allowing for giving a higher weight to the most recent information.

Valuation at Market Prices

Banco de Occidente, according to standards set forth by Colombia Finance Superintendence performs evaluation and valuation on a daily basis of total fixed and variable income investments and derivatives; the same procedure applies in the record and causation of interbank operations and repos, applying, for such purposes, the procedure and methodology set forth by the said entity in the Accounting and Financial Circular Letter 100 of November 1995 as amended and currently in force; for such valuation process the Bank uses the applicative acquired from a Software specialized company.

Structure to Manage Treasury Risk

In compliance with the provisions in Internal Circular Letter 088 of December 29, 2000 from Colombia Finance Superintendence, Banco de Occidente organized the Structure of Treasury in three organizational and functional independent areas, to complete trading activities (Front Office); risk monitoring, control and management (Middle Office) and processing and accounting (Back Office).

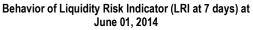
Results of Liquidity Risks Closing: June 30, 2014

Liquidity Risk Management System

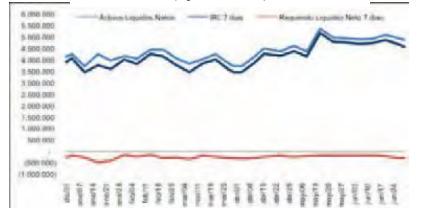
Banco de Occidente as of June 30, 2014 submitted a LRI at 7 days of \$4.550.332 million and at 30 days of \$3.974.642 million indicators which allow for determining that there is no any significant value in risk of liquidity. Net liquid assets added up \$4.847.083 versus Net Requirement of Liquidity of \$296.751 million at 7 days and \$872.441 million at 30 days.

		LKI	Behavior as o				
Description		Balance		•	· Days 16	6 - Days 1	- Days 31
Available	\$	2.025.11	6 7	15)	30 30) 9
Int. Funds, Repos	φ		- 626.872	-	_	- 626.872	-
Simult. & TTV			- 020.072		-	- 020.072	-
Investment		2.821.96	7 1.390	9.349	206.90	05 217.644	83.63
Certif. in securing			- 360.708	0.040		50 361.258	
Transfer Rights			- 300.700		- 0.	0 001.200	5 5.10
Portfolio			- 448.325	462.205	5 1.045.8 ⁻	14 1.956.344	2.625.08
Derivatives			- 31.545				
Accounts Receivable			- 128.579				
Other Asset & Debtor			- 120.075	140.347	270.02		- 8.383.22
Accounts					-		0.000.22
Active Positions	\$	4.847.08	3 1.597.419	656.371	1.596.14	47 3.849.937	11.530.62
Current Accounts	Ψ	4.818.36		000.07		- 0.040.001	
TDs		4.010.00	- 300.020	212.175	379.3	59 891.554	1.322.27
Saving Deposits		9.857.87		212.170	- 075.00	- 031.004	- 1.022.27
Payables		232.46			_		
nt. Funds, Repos			- 353.003		-	- 353.003	2
Simult. & TTV			- 355.005		-	- 355.003)
Derivatives			- 25.514		- 83.49	94 109.008	3 77.99
Bank Credits							
Accounts Payable	_		- 95.496				
Outstanding Inv. Papers				636	5 5.10	08 5.745	
Other Liabilities & Credi	t			-	-		- 3.695.88
Cont.				004 570			=
Passive Positions	\$	5 14.908.69					
Net flow, Contractual			- 347.870	397.565	5 745.43	35 1.490.870) 2.981.74
maturity - Adjusted							
Net Liquidity			- 296.751	195.534	380.1	56 872.441	2.150.18
Requirement							
Total Liquid Asset	\$	2.821.96	7 -	•	-		-
Investment			_				
Total Net Liquid Asset	: \$	4.847.08			-		•
Liquidity Risk			- 4.550.332	4.354.798	5	- 3.974.642	1.824.46
Indicator (LRI)							
Liquid Ratio			- 1633%	985%)	- 556%	5 160 [°]
		LRI BE	havior as of D				
-		LRI Be	Band 1	Band 2	Band 3	Band 4	Band
Description			Band 1 Days 1 -	Band 2 Days 8 -	Band 3 Days 16 -	Days 1 -	
-		Balance	Band 1	Band 2	Band 3		
Available	\$		Band 1 Days 1 - 7	Band 2 Days 8 -	Band 3 Days 16 -	Days 1 -	
Available Int. Funds, Repos	\$	Balance	Band 1 Days 1 -	Band 2 Days 8 -	Band 3 Days 16 -	Days 1 - 30	
Available nt. Funds, Repos Simult. & TTV	\$	Balance 2.107.697	Band 1 Days 1 - 7 401.730 -	Band 2 Days 8 - 15	Band 3 Days 16 - 30	Days 1 - 30 401.730	Days 31 - 9
Available nt. Funds, Repos Simult. & TTV nvestment	\$	Balance	Band 1 Days 1 - 7	Band 2 Days 8 -	Band 3 Days 16 -	Days 1 - 30	Days 31 - 9
Available nt. Funds, Repos Simult. & TTV nvestment Certif. in securing	\$	Balance 2.107.697	Band 1 Days 1 - 7 401.730 - 504	Band 2 Days 8 - 15 - 25.317	Band 3 Days 16 - 30	Days 1 - 30 401.730 123.021	Days 31 - 9
Available nt. Funds, Repos Simult. & TTV nvestment Certif. in securing Fransfer Rights	\$	Balance 2.107.697	Band 1 Days 1 - 7 401.730 - 504 418.800	Band 2 Days 8 - 15 - 25.317 13.528	Band 3 Days 16 - 30 97.200	Days 1 - 30 401.730 123.021 432.329	Days 31 - 9 52.53
Available nt. Funds, Repos Simult. & TTV nvestment Certif. in securing Transfer Rights Portfolio	\$	Balance 2.107.697 - 2.026.006 - -	Band 1 Days 1 - 7 401.730 - 504 418.800 313.065	Band 2 Days 8 - 15 - 25.317 - 13.528 394.818	Band 3 Days 16 - 30 97.200 824.224	Days 1 - 30 401.730 123.021 432.329 1.532.107	Days 31 - 9 52.53 2.840.32
Available nt. Funds, Repos Simult. & TTV nvestment Certif. in securing Transfer Rights Portfolio Derivatives	\$	Balance 2.107.697 - 2.026.006 - - 0	Band 1 Days 1 - 7 401.730 - 504 418.800 313.065 30.150	Band 2 Days 8 - 15 25.317 13.528 394.818 30.131	Band 3 Days 16 - 30 97.200 824.224 63.450	Days 1 - 30 401.730 123.021 432.329 1.532.107 123.731	Days 31 - 9 52.53 2.840.32 120.54
Available nt. Funds, Repos Simult. & TTV nvestment Certif. in securing Transfer Rights Portfolio Derivatives Accounts Receivable	\$	Balance 2.107.697 - 2.026.006 - -	Band 1 Days 1 - 7 401.730 - 504 418.800 313.065	Band 2 Days 8 - 15 - 25.317 - 13.528 394.818	Band 3 Days 16 - 30 97.200 824.224	Days 1 - 30 401.730 123.021 432.329 1.532.107	Days 31 - 9 52.53 2.840.32 120.54
Available nt. Funds, Repos Simult. & TTV nvestment Certif. in securing Transfer Rights Portfolio Derivatives Accounts Receivable Other Asset &	\$	Balance 2.107.697 2.026.006 - - 0 0 0	Band 1 Days 1 - 7 401.730 - 504 418.800 313.065 30.150	Band 2 Days 8 - 15 25.317 13.528 394.818 30.131	Band 3 Days 16 - 30 97.200 824.224 63.450	Days 1 - 30 401.730 123.021 432.329 1.532.107 123.731	Days 31 - 9 52.53 2.840.32 120.54 200.48
Available nt. Funds, Repos Simult. & TTV nvestment Certif. in securing Transfer Rights Portfolio Derivatives Accounts Receivable Dther Asset & Debtor Accounts	\$	Balance 2.107.697 - 2.026.006 - - 0 0 0 0	Band 1 Days 1 - 7 401.730 - 504 418.800 313.065 30.150 93.558	Band 2 Days 8 - 15 25.317 13.528 394.818 30.131 106.924	Band 3 Days 16 - 30 97.200 824.224 63.450 200.482	Days 1 - 30 401.730 123.021 432.329 1.532.107 123.731 400.964	Days 31 - 9 52.53 2.840.32 120.54 200.48 12.636.60
Available nt. Funds, Repos Simult. & TTV nvestment Certif. in securing Transfer Rights Portfolio Derivatives Accounts Receivable Other Asset & Debtor Accounts Active Positions	\$	Balance 2.107.697 - 2.026.006 - - 0 0 0 0 0 4.133.704	Band 1 Days 1 - 7 401.730 - 504 418.800 313.065 30.150	Band 2 Days 8 - 15 25.317 13.528 394.818 30.131 106.924	Band 3 Days 16 - 30 97.200 824.224 63.450	Days 1 - 30 401.730 123.021 432.329 1.532.107 123.731	Days 31 - 9 52.53 2.840.32 120.54 200.48 12.636.60
Available nt. Funds, Repos Simult. & TTV nvestment Certif. in securing Transfer Rights Portfolio Derivatives Accounts Receivable Other Asset & Debtor Accounts Active Positions	\$	Balance 2.107.697 - 2.026.006 - - 0 0 0 0	Band 1 Days 1 - 7 401.730 504 418.800 313.065 30.150 93.558 - 1.257.807	Band 2 Days 8 - 15 25.317 13.528 394.818 30.131 106.924	Band 3 Days 16 - 30 97.200 824.224 63.450 200.482 - 1.185.356	Days 1 - 30 401.730 123.021 432.329 1.532.107 123.731 400.964	Days 31 - 9 52.53 2.840.32 120.54 200.48 12.636.60 15.850.48
Available nt. Funds, Repos Simult. & TTV nvestment Certif. in securing Transfer Rights Portfolio Derivatives Accounts Receivable Other Asset & Debtor Accounts Active Positions Current Accounts	\$	Balance 2.107.697 - 2.026.006 - - 0 0 0 0 0 4.133.704	Band 1 Days 1 - 7 401.730 - 504 418.800 313.065 30.150 93.558	Band 2 Days 8 - 15 25.317 13.528 394.818 30.131 106.924	Band 3 Days 16 - 30 97.200 824.224 63.450 200.482	Days 1 - 30 401.730 123.021 432.329 1.532.107 123.731 400.964	Days 31 - 9 52.53 2.840.32 120.54 200.48 12.636.60 15.850.48
Available nt. Funds, Repos Simult. & TTV nvestment Certif. in securing Transfer Rights Portfolio Derivatives Accounts Receivable Other Asset & Debtor Accounts Active Positions Current Accounts TDs	\$	Balance 2.107.697 2.026.006 - - 0 0 0 0 4.133.704 5.581.111	Band 1 Days 1 - 7 401.730 504 418.800 313.065 30.150 93.558 - 1.257.807	Band 2 Days 8 - 15 25.317 13.528 394.818 30.131 106.924 570.719	Band 3 Days 16 - 30 97.200 824.224 63.450 200.482 - 1.185.356	Days 1 - 30 401.730 123.021 432.329 1.532.107 123.731 400.964 - 3.013.881	Days 31 - 9 52.53 2.840.32 120.54 200.48 12.636.60 15.850.48
Description Available Int. Funds, Repos Simult. & TTV nvestment Certif. in securing Transfer Rights Portfolio Derivatives Accounts Receivable Other Asset & Debtor Accounts Active Positions Current Accounts TDs Saving Deposits Payables	\$	Balance 2.107.697 2.026.006 - - 0 0 0 4.133.704 5.581.111 - 8.317.776	Band 1 Days 1 - 7 401.730 504 418.800 313.065 30.150 93.558 - 1.257.807	Band 2 Days 8 - 15 25.317 13.528 394.818 30.131 106.924 570.719	Band 3 Days 16 - 30 97.200 824.224 63.450 200.482 - 1.185.356	Days 1 - 30 401.730 123.021 432.329 1.532.107 123.731 400.964 - 3.013.881	Days 31 - 9 52.53 2.840.32 120.54 200.48 12.636.60 15.850.48
Available Int. Funds, Repos Simult. & TTV Investment Certif. in securing Transfer Rights Portfolio Derivatives Accounts Receivable Other Asset & Debtor Accounts Active Positions Current Accounts TDs Saving Deposits Payables	\$	Balance 2.107.697 2.026.006 - - 0 0 0 0 4.133.704 5.581.111	Band 1 Days 1 - 7 401.730 504 418.800 313.065 30.150 93.558 - 1.257.807	Band 2 Days 8 - 15 25.317 13.528 394.818 30.131 106.924 570.719	Band 3 Days 16 - 30 97.200 824.224 63.450 200.482 - 1.185.356	Days 1 - 30 401.730 123.021 432.329 1.532.107 123.731 400.964 - 3.013.881	Days 31 - 9 52.53 2.840.32 120.54 200.48 12.636.60 15.850.48
Available nt. Funds, Repos Simult. & TTV nvestment Certif. in securing Fransfer Rights Portfolio Derivatives Accounts Receivable Other Asset & Debtor Accounts Active Positions Current Accounts FDs Saving Deposits	\$	Balance 2.107.697 2.026.006 - - 0 0 0 4.133.704 5.581.111 - 8.317.776	Band 1 Days 1 - 7 401.730 504 418.800 313.065 30.150 93.558 - 1.257.807	Band 2 Days 8 - 15 25.317 13.528 394.818 30.131 106.924 570.719	Band 3 Days 16 - 30 97.200 824.224 63.450 200.482 - 1.185.356	Days 1 - 30 401.730 123.021 432.329 1.532.107 123.731 400.964 - 3.013.881	Band Days 31 - 9 52.53 2.840.32 120.54 200.48 12.636.60 15.850.48 879.72

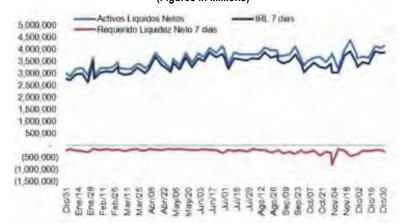
Derivatives	-	30.149	-	93.369	123.518	120.342
Bank Credits	-	38.983	99.632	83.548	222.163	398.702
Accounts Payable	-	117.700	134.515	252.215	504.430	49.430
Outstanding Inv.						
Papers	-	743	-	911	1.654	314.274
Other Liabilities &						
Credit Cont.	-	-	-	-	-	3.761.175
Passive Positions	\$ 14.176.961	707.136	466.806	657.375	1.831.316	5.523.645
Net flow withdrawals						
not subject to						
contractual						
maturities	-	330.796	378.052	708.848	1.417.696	2.835.392
Net Liquidity						
Requirement	-	259.483	303.010	341.556	812.253	2.089.759
Total Liquid Asset						
Investment	2.026.006	-	-	-	-	-
Total Net Liquid						
Asset	\$ 4.133.704	-	-	-	-	-
Liquidity Risk						
Indicator (LRI)	-	3.874.221	3.571.211	-	3.321.450	1.231.691
Liquid Ratio	-	1593%	735%	-	509%	142%

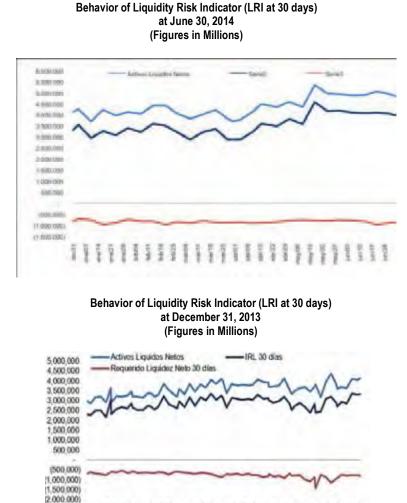


(Figures in Millions)



Behavior of Liquidity Risk Indicator (LRI at 7 days) at December 31, 2013 (Figures in Millions)





Result of Market Risk

At the closing of the operational period on June 30, 2014, the value of risk of Banco de Occidente, reckoned using the new methodology provided in the Circular Letter 042 of 2010 (standardized model of Risk Value in blocks, as suggested by Basle Committee), gives the result COP170.907. The Figure below shows the recent evolution of the Value of Risk:

Ene/14 Ene/28 *eb/25 Mar/11 Mar/25


eb.7

Diers

Abr/08 Abr/02 Abr/02 Jun/07 Jun/07 Jun/07 Jun/07 Jun/07 Ago/02 Sep/08 Sep/08 Sep/08 Sep/08 Sep/08 Sep/08 Sep/08 Sep/08 Dia/05 Dia/05

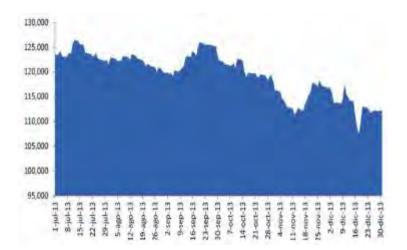
Risk Value per Modules	Jun. 30-14	Dec. 31-13
Interest Rate	\$ 167.759	109.646
Exchange Rate	3.149	2.495
Total Risk Value	\$ 170.907	112.141

Value in Daily Risk (\$MM) June 2014

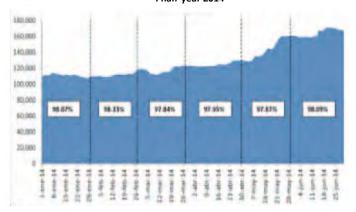





Value in Daily Risk (\$MM) II Half-Year 2013



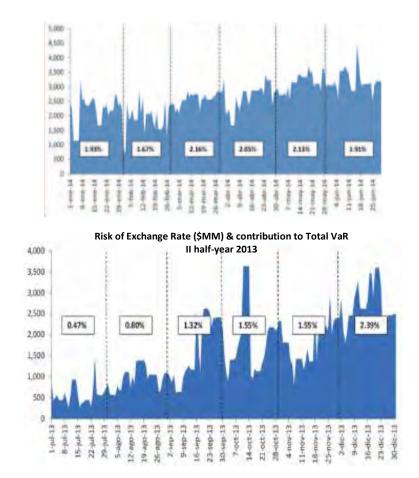
Risk of Interest Rate (\$MM) & contribution to total VaR I half-year 2014



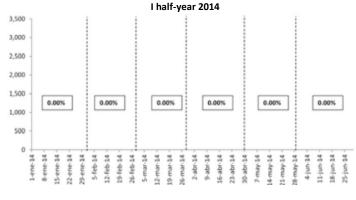
Risk of Interest Rate (\$MM) & contribution to total VaR II half-year 2013




Risk of Exchange Rate (\$MM) & contribution to Total VaR I half-year 2014



Risk of Collective Portfolio (\$MM) & contrib. to total I VaR



Risk of Collective Portfolio (\$MM) & contrib. to total I VaR II half-year 2013



Solvency Ratio

Calculation of solvency ratio corresponding to the closing periods June 30, 2014 and December 31, 2013 is follows:

	Jun. 30-14	Dec. 31-13
Total VeR (*)	\$ 170.907	112.141
Technical Patrimony (*)	\$ 3.229.456	3.183.769
Assets Weighed by Risk Level (*)	\$ 23.829.365	22.633.014
Solvency Ratio	13.55%	14.07%
Solvency Ratio (VeR 100%)	12.55%	13.34%
VeR / P TECN. (Legal Required)	5,29%	3.52%

As of June 2014, the value in the market risk represents 5,29% of technical patrimony, compatible to Bank's asset and liabilities structure and to the investment and risk policies established, as well as the use of capital and historical behavior in these risks, in accordance with the changes set forth in Decree 1771 of August 23/2012.

Operational Risk

According to the definition given by Colombia Finance Superintendence, Operational Risk is understood as the possibility to incur in loss due to deficiencies, failures or inadequacies of human resource, processes, technology, infrastructure or otherwise, due to the occurrence of external events. This definition includes the legal risk, custody risk, and reputational risk associated to such factors.

On a monthly basis and in an itemized manner ORMS Committee and the Board of Directors are informed about the most relevant aspects of the events related to operative risk, such report including the tracking of corrective actions implemented, aimed at mitigating the qualified risk in the external and high zones, the evolution of loss by this type of risk, the analysis of which allows for prioritizing the materialized events in the Bank, among others. In the same way, the changes in risk profile, the identification of new risks and control of the current and new processes are reported to such entities

The Bank has available a database where operative risk events are recorded, such database is permanently fed with the reports submitted by Operative Risk Managers and by the concentrating areas. Such database is reconciled on a monthly basis with PUC accounts assigned, ensuring a proper accounting tracking. Tracking operative risk event records allows for feeding back ORMS, i.e., to identify new risks, reclassify risks and controls, prioritize those processes where development of action plans are required, among others

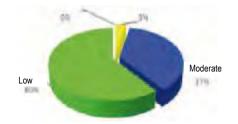
Operative Risk Management System, as well as Internal Control System, has been reinforced by risk, failures and controls permanent updating in the process risk matrixes and its respective documentation in the procedure manuals. During the first half-year 2014, updating were made to risks, failures, and controls of the processes impacted by the implementation of CORE projects foreign currency (Bank Trade). Additionally, the identification of risks and controls were identified for the processes impacted by the implementation of the International Financial Reporting Standards (IFRS) inter alia.

Below Bank's consolidate risk profile is showed with closing date June 2014

Extreme

High

Residual Risks June, 2014				
Extreme		0%		
High	41	3%		
Moderate	465	37%		
Low	762	60%		
TOTAL	1.268	100%		



Business Continuity Plan

As a part of Operative Risk Management and according to the definition given by Colombia Finance Superintendence, Business Plan Continuity makes reference to the detailed group of actions described in the procedures, systems and resources necessary to resume and pursue the operation in the event of any interruption.

In the first half-year 2014, the updating of Continuity Plan started again by incorporating new adjustments according to the dynamics of business. In this connection, the strategy for Collections and Electronic Transfer was closed and the final implementation stage of the electronic Compensation process continued In the same way, the updating of the existing plans continued, as well as the permanent monitoring to the compliance with the agreements of service levels for the respective updating of the same, and the completion of technological and operative tests..

In the area of Technology, by the end June 2014 the transfer of seat from the Contingency Computing Center with satisfactory outcomes and under the quality, availability and security standards and required.. Lastly, and to comply with the External Circular Letter 042 from Finance Superintendence, following up is permanently made to the continuity plans of third parties offering to the Bank critical services, scheme reinforced this year with Asobancaria support.

Risk of Asset Laundry and Financing of Terrorism

The legal framework for Laundry Asset Control and Prevention, is essentially based on policies, regulations and procedures included in the Circular Letter 026 of June 27/2008 contained in the Title I, Chapter 11, of Circular Letter 007 / 1996 issued by Colombia Finance Superintendence, as well as the provisions in the Financial System Organic Statute, and recommendations of Group of Finance Action (GAFI) and Colombian legal provisions.

It is advisable to underline that the Bank count of the resolute commitments from all its employees and Directors in their concern to prevent the occurrence of Risk of Laundry Asset and Financing of Terrorism, fully complies with the opportune submission of the different reports and information to all the control bodies, appropriate structure of compliance which has been duly trained about the Risk Management stressing on the prevention of laundry asset and Financing of Terrorism, has available an advanced system of transactional monitoring which is duly segmented and profiles and added to the analysis of quantitative qualitative variables thereby becoming a solid and reliable instrument for the detection and prevention of the occurrence of Laundry Asset, and in the same way, the Bank acquired and implemented the software Mineria de Datos SPSS Modeler and updated the version of its software specialized in the Risk Management SARLAFT, has available a functional and interactive program for training about Prevention of Laundry Asset and Financing of Terrorism addressed to all of the employees, allowing to conduct an evaluation of the knowledge gained in accordance with the international standards. Similarly, a widely recognized methodology was implemented for the qualification of the several different risk factors and the risks associated focused to the prevention of Laundry Asset and Financing of Terrorism .

For the reasons above, it is advisable to state that the SAR-LAFT developed by Banco de Occidente contains appropriate controls allowing for mitigating the risks of laundry asset and financing of terrorism, as well as the legal risk, operational reputation and contagion, implementing the due control, monitoring and opportune reporting, the way meeting the expectations of controlling authorities as well as correspondent Banks abroad.

(33) Corporate Governance

In regards with Corporate Governance concept, the Board of Directors of the Bank, consulting and integrating the legal, regulatory and statutory directives, as well as internal policies and the best practice of government, the Bank established and issued a code of corporate governance.

Board of Directors and Top Management

The Bank is aware of the responsibility inherent to the management of the bank business risks, knows that they are consistent with the entity's general strategy and are informed about the processes, business structure and the nature of activities.

It is a policy of the Board of Directors and the Top Management to assist with guidance and follow up Bank's business, by issuing the instructions and guidelines to grant the credits, determining the policies and limits of action by type of market, product or business unit; defining the profile of risk of the entity and adopting the actions necessary to face with the new financial risks; establishing the organizational structure required and assessing the risk methodologies.

The Board of Directors is responsible for the approval of methodology, procedures and limits to grant the credit facilities. There exists a protocol of report addressed to this business unit in order to keep the appropriate instance properly informed about credit risk management.

Additionally, the Board of Directors urges the compliance with the policies of internal control through its Audit Committee, with a view to reduce operational risks.

Reports to the Board of Directors and to the Top Management

The Board of Directors and the Top Management of the Bank, have available clear, accurate, and opportune information means allowing for implementing permanent control over the several different risks inherent to bank business with the exposures per type of risk, per area of negotiation and per portfolio.

Such reports allow for doing a regular follow up of business, profitability and management indicators.

The Code of Corporate Governance defines the issues related to the establishment and supervision of control policies of the entity, the objectives, goals, mechanisms and responsibilities of the different administrative bodies, as well as control issues must be knows of the Board of Directors and the Audit Committee empowered by the Board.

In the same way, establishes the responsibilities, limits, and quote about management, supervision and control of risks in completion of the different Bank's business, under the limits of exposure, covering counterpart's or credit risks, Liquidity Risk, Interest Rate Risks, Exchange Rate Risk, Derivatives Risks, and Operational Risks.

Technology Infrastructure

The Bank has been outfitted with systems and technologies rendering its activity more controllable. The streamline technology process has not been only about traditional software of registry and accounting of operations; it has implied as well updating of security and communication systems.

On the other hand, the Control and Risk Management Areas count on technologic structure to offer information assess production process and the results obtained, both per operation and at portfolio level.

The Bank counts on several different information systems documented to support all activities, in addition to applicative equipped with database to satisfy control requirements. Most of these applicative are open systems allowing for unloading information to electronic sheets so to support measurement, follow-up and risk control activity.

The Bank makes technological developments on a permanent basis in order to verify and increase operational control and reduce associated risks.

Risk Measurement Model

To identify, measure, and monitor the different types of risks, the Bank holds specific methodologies and information and measurement systems allowing for qualifying and quantifying business risks according to the standards prevailing; Credit, Market, Liquidity, Operative.

In the specific area of measurement of Market Risk and Liquidity Risk the Bank adopted Finance Superintendence standard methodologies.

Organizational Structure

The Bank has in place an Organizational Structure headed by Risk and Collection Vice President, allowing for promoting analysis, integration and management of risks inherent to the several different business types.

Credit risk management of credit operations, as well as operative and business continuity risks is made in the Division of Credit and Operative Risk, while market risk management in Treasury operation and Liquidity Risk is accomplished by Treasury Risk Division.

In the same way, concerning operation and business continuity risk, the Bank has commenced a quantification work.

The Bank has available the Division of Control and Compliance Unit specifically for juridical risk linked to laundry asset.

In the same way, Legal Vice-Presidency manages the other legal risks.

Authority and responsibility levels in risk management are identified and recognized by the employees of every area, who have available an accurate description of functions, objectives and scope of their positions.

Human Resources

Bank's Personnel Selection Area has established some criteria related to minimal educational and experience levels required according to the profile of every position.

People involved in risk analysis, measurement and management, hold professional training and skills necessary to discharge their duties in a competent manner.

Specifically it is intended to combine a demanding professional training in financial area and a recognized honesty and human quality.

To maintain employees' technical competence, internal and external training programs are made about the topics required for risk management, as well as participation in several different forums and interaction with regulatory and controlling entities.

Verification of Operations

Technological Systems, processes involved, evaluation tools and mechanism established throughout the different negotiations allow for evidencing operations to be made according to the conditions agreed upon. Such systems render more agile and transparent risk management and control.

At present, there are in place several security mechanisms such as telephone call recording, security cameras located in strategic points, electronic control of physical access to the units, contingency plans and assistance in the event of systems failures or interruptions, restricted access areas; control of access to systems, as well as procedures established for the closing operations allowing for verifying timely and properly accounting of operations.

Specifically in the table of Treasury there are in place recording devices allowing for verifying transaction made by the operators, such recordings properly maintained and during the time indicated in the legal standards. Additionally, the Code of Conduct, containing the guidelines, policies, parameters, duties and obligations to be complied by all employees prohibits the use of cell-telephone in negotiation room. In the same way, the Bank counts on a signal blocking mechanisms of those communication devices.

Audit

Bank's Internal Auditing allocated the human resource necessary to review and evaluate those aspects related to risk management and administration. Internal Control system operating in the Bank allows for Auditing to keep informed in detail about the operations made and implement the follow-up to the opportune and proper accounting activities according to the chronograms and defined working plans.

The major internal auditing duties are the periodical and systematic operations revision; analysis and verification of compliance with internal control; generation of report including enhancement recommendations and follow up and advisory about the actions implemented.

Bank controlling agencies validate on a permanent basis all activities, transactions and operations of the Bank; such validation is made within the parameters allowed by the regulations prevailing and authorized by the Board of Directors and the Top Management.

(34) Legal Controls

As of June 30, 2014 and December 31, 2013 the Bank has complied with the cash provisions requirements, own position, minimum capital, mandatory solvency and investment ratio

(35) Contingencies

Against the Bank, by the closing June 30, 2014, there are civil proceedings the amount of which are itemized below:

Claimant	Valuation	Provision	Type of proceeding
Jose Reinaldo Bolaños	413	-	Others
Ernesto Acosta Trujillo	350	-	Others
Amanda Cano	114	114	Labor
Carlos Enrique Viña Niño	574	574	Ordinary
Luz Dary del Carmen López	73	73	Labor
Aguilar Carlos Julio Otros	159	-	Executive
Claudia Marcela Burbano	178	178	Labor
Roberto Bohorquez Robayo	125	125	Labor
Tesorería Distrital de			Administrative
Bogota	725	725	
Tesorería Distrital			Administrative
Cartagena	107	107	
DIAN	746	692	Administrative
Arquidiocesis de Cali	400	-	Others
CI Internacional Fuels Ltda.	200	200	Civil
Parmenio Rodriguez			Civil
Gamboa	200	200	
Serviseguros Ltda. Agencia			Civil
de Seguros	200	200	
Arredondo Madrid			Civil
Ingenieros Civiles	280	280	
Others	1.240	663	Sundry
	\$ 6.084	4.131	

Pursuant to provisions in the External Circular Letter 066 of December 2001 from Colombia Finance Superintendence the rank to determine the type or risk and the percentage of provision is calculated as follows:

Type of Ris	Provision Percent
Remote	0%
Eventual	50%
Probable	100%

(35) Subsequent Events

Between June 30 / 2014 the date of closing operational period, and July 28 / 2014, the date when the concept of Statutory Auditor was issued, no any situation or evens influencing the submission of Financial Statements have occurred on June 30 / 2014.